International Agency for Research on Cancer



BIENNIAL REPORT

08/09

International Agency for Research on Cancer



BIENNIAL REPORT 2008–2009

INTERNATIONAL AGENCY FOR RESEARCH ON CANCER

Lyon, France

ISBN 978-92-832-0425-1 ISSN 0250-8613

© International Agency for Research on Cancer, 2009 150, cours Albert Thomas, 69372 Lyon Cedex 08, France

Distributed on behalf of IARC by the Secretariat of the World Health Organization, Geneva, Switzerland





Table of Contents

Introduction	1
Scientific Structure	6
IARC Day/Medals of Honour	8-9
Cancer Information (CIN)	11
Biostatistics (BST)	13
Data Analysis and Interpretation (DEA)	17
Descriptive Epidemiology Production (DEP)	
IARC Monographs (IMO)	33
Mechanisms of Carcinogenesis (MCA)	
Epigenetics (EGE)	
Molecular Carcinogenesis (MOC)	43
Molecular Pathology (MPA)	
Molecular Pathology (MPA)	51
Infections (INF)	
Infections and Cancer Biology (ICB)	
Infections and Cancer Epidemiology (ICE)	63
Environment (ENV)	
Lifestyle and Cancer (LCA)	73
Radiation (RAD)	80
Nutrition and Metabolism (NME)	
Dietary Exposure Assessment (DEX)	86
Genetics (GEN)	94
Genetic Epidemiology (GEP)	96
Genetic Cancer Susceptibility (GCS)	102
Early Detection and Prevention (EDP)	106
Prevention (PRE)	
Screening (SCR)	114
Quality Assurance (QAS)	122
DIR's Office	
Communications (COM)	
Education and Training (ETR)	
Scientific Coordination Office (SCO)	
The Gambia Hepatitis Intervention Study (GHIS)	
Ethics Review Committee and IRB	
IARC Governing and Scientific Councils	
Administration and Finance (DAF)	
Staff Publications	1/16

Introduction



Dr Christopher Wild

The International Agency for Research on Cancer was established as the specialised cancer agency of the World Health Organization (WHO) by a resolution of the World Health Assembly in 1965. The foundation of all that the Agency does is its excellent reputation for conducting the highest-quality international cancer research. Other activities, of undoubted major importance, nevertheless find their legitimacy in being performed in the context of an organisation at the forefront of research in its areas of expertise. In my first year in office I would also emphasise the tremendous support and goodwill expressed towards the Agency by the international scientific community. Such support is manifest in too many ways to detail, but undoubtedly is a key contributor to the successes documented in this report.

The Agency's tasks are stated in its Statute, in which the guiding principle is to promote international collaboration in cancer research. Specifically, the Statute of IARC states its role as:

- Planning, promoting and developing research in all phases of the causation, treatment and prevention of cancer;
- Collection and dissemination of information on the epidemiology of cancer, on cancer research and on the causation and prevention of cancer throughout the world;
- Studies on the natural history of cancer; and
- Education and training of personnel for cancer research.

Given that the Statute remains largely unchanged after forty-five years it is remarkably well adapted to the cancer research needs of the future. It is also evident that the contribution to be made

by an international cancer research agency has never been greater. The burden of cancer is rising markedly worldwide, with estimates indicating that by 2050 there will be double the current number of around 12.5 million new cases per year. Strikingly, however, the majority of the increase is expected in low- and middle-income countries, where health services are least able to meet the impending challenge. If left un-addressed this rise in cancer cases will create enormous hardships at the economic, social and personal levels. The emphasis the Agency has placed on identifying the causes of cancer and also evaluating strategies for prevention, both primary and secondary, are a valid response to these challenges, particularly in areas of the world where the opportunities for curative treatment are currently limited.

Therefore the Agency must orientate its activities over the next two decades such that it can best contribute to combating the projected increase in the global cancer burden. It should make its contribution in a way that is consistent with its Statute, plays to its strengths as an international organisation and makes most effective use of its partnerships, nationally and internationally. At the core of its function remains the generation of evidence that, through the conduct of novel research, informs strategies for cancer prevention and control. There are a number of principles underpinning the priorities the Agency makes in addressing its mission.

First, as mentioned above, is the emphasis on research, thus distinguishing the Agency from other international cancer organisations that focus on developing policy and advocating change in order to implement cancer control. This distinction establishes the basis of the complementary relationship with the WHO, where the research conducted by the Agency (e.g. in cancer screening or vaccination) can be translated by WHO into plans for action. A strong working relationship is essential to the success of both organisations. Second is the effort to add value by participating in and promoting collaboration in research. Collaboration is increasingly important not only for scientific reasons—for example, where large multi-centre international studies are required in order to identify risk factors-but also to ensure efficiencies and economies of effort in times of limited resources. Third, since its inception the Agency has promoted interdisciplinary research, pioneering the integration of laboratory sciences and populationbased research. This approach has never promised as much as in the current era, where a new understanding of the complexity of carcinogenicity combined with technological advances promises a level of refinement of measurement not previously available to epidemiology. Increased understanding of mechanisms and the associated technologies (for example, "omics") provide a major opportunity for translational research from the laboratory to the population. Fourth, the Agency has a worldwide mandate including the opportunity to conduct and support research in areas of the world where resources are limited. It remains one of the great values of the Agency that

its now twenty-one Participating States share a common vision in relation to this international mandate. Fifth, the inclusion of education and training as one of the four highlighted aspects of the Agency's mission is vital, providing as it does the opportunity to build a new generation of cancer researchers worldwide with the motivation and skills to tackle the growing global cancer burden mentioned earlier.

CORE ACTIVITIES

Based on these principles drawn from its Statute, the Agency has a number of core areas that are achieved through its scientific and support structures. These comprise the following:

- 1. Describing the global cancer burden. The Agency aims to be the definitive international point of reference for collection, storage and statistical analysis of accurate data on cancer prevalence, incidence, survival and mortality, including for childhood cancer through avenues such as GLOBOCAN and Cancer Incidence in Five Continents.
- 2. The IARC Monographs. The Monographs have an international reputation for evaluation of evidence regarding the causes of cancer through its Working Groups. Identification of risk factors is fundamental to cancer prevention, and the conclusions of the Monographs are used by national health agencies to develop approaches for preventing exposure to known and suspected carcinogens.
- 3. Cancer etiology. This comprises one of the largest areas of activity in the Agency, with contributions across the organisation. The environment (defined in its broadest sense to include lifestyle, nutrition and occupation in addition to physical, chemical and biological factors) plays a role in the overwhelming majority of cancers and consequently, at least in principle, offers opportunities for research to be translated to prevention.
- **4. Mechanisms of Carcinogenesis.** An understanding of mechanisms makes a fundamental contribution to cancer prevention in a number of ways, notably through: providing plausibility to exposure-disease associations; providing biomarkers of exposure, susceptibility,

early detection and prognosis; and offering opportunities for evidence-based interventions to interrupt the carcinogenic process. This research provides the essential bridge from basic sciences to population-based research at IARC.

- **5. Cancer Prevention.** Research into the effectiveness of intervention strategies is critical, including understanding how these can be best implemented at the population level in particular socioeconomic and cultural environments. Increasingly this research requires skills in behavioural epidemiology and health services research.
- 6. Education and Training. The Agency will place more emphasis on developing an integrated and expanded programme of education and training. The activities will include the strengthening of the Fellowships and Courses Programmes with an expanded remit. In addition to supporting scientists from low- and medium-resource countries, the Agency will seek to expand support to young scientists from high-income countries to encourage people with a desire to devote a career to international cancer research.

Scientific Highlights

The scientific achievements of the Agency are presented by Section in this biennial report. The exciting progress speaks highly of the quality and energy of all working at IARC. There are many highlights that could be selected; those presented below serve to illustrate major findings but also emphasise the validity of working to the principles outlined above in driving the directions of the Agency's research and related activities.

During the biennium the Agency published the ninth volume of *Cancer Incidence in Five Continents*, with the print version being subject to careful revision before becoming available in 2009, following the web-based release of the volume in 2007. All eight previous volumes are available through the website as part of the CANCER *Mondial*, which serves as a point of reference for information on cancer occurrence on an international scale. The Agency was also able to provide CanReg5 software as a support to cancer registries worldwide.

In another of the Agency's flagship projects, the IARC Monographs, the major task was undertaken of reviewing all Group 1 human carcinogens in six parts for Volume 100 of this series. The international Working Groups evaluated evidence that led to new conclusions establishing the links between hepatitis C virus and non-Hodgkin lymphoma, formaldehyde and leukaemia, and asbestos and ovarian cancer, among others.

In terms of how research at the Agency integrates laboratory and populationbased research into etiology and prevention, the example of cervical cancer is a model one. There are over half a million new cases of this tumour worldwide each year, most occurring in low- and middle-resource countries. With the advent of HPV vaccines, both vaccination and "screen and treat" approaches can be considered to combat this cancer, and the Agency has made major contributions in both areas. Successful introduction of vaccines as well as screening with HPV-based testing requires knowledge of the infection burden and type-specific distribution of HPV types. The Infections and Cancer Epidemiology Group has provided novel data through its HPV surveys, and through this work has made the important observation that in some populations, high prevalence does not diminish with age. This information is critical in the development of prevention strategies. At the same time, the Infections and Cancer Biology Group has made exciting findings concerning the oncogenicity of different HPV types, both mucosal and cutaneous, particularly in relation to the establishment of chronic infection. A key protein involved in innate immunity, tolllike receptor 9, is down-regulated by HPV oncoproteins and this effect differs among HPV types, thus possibly explaining the heterogeneity in risk associated with the different HPV types.

In parallel to the above studies, Dr Sankaranarayanan and his collaborators in India showed in a cluster randomized trial that a single round of screening using HPV testing resulted in close to a 50% reduction in the numbers of advanced cancers and deaths from cervical cancer (Sankaranarayanan et al., 2009). This collaborative effort has significant public health importance in demonstrating the

value of different screening approaches in cervical cancer prevention in low- and middle-income countries. A new study of around 20 000 girls in eight centres in India has been initiated to compare two doses versus the standard three-dose HPV vaccination schedule in order to guide public health policies for vaccine implementation.

It is evident that a majority of human cancers have an etiology involving environmental risk factors played out on an individual genetic background of varying susceptibility. Consequently, the identification of genetic variants associated with risk is one way to help elucidate how environmental factors exert their effects. These studies require large numbers of subjects which in turn demand multi-centre international collaborations. The Agency has taken leadership in a number of areas and made major advances in identifying susceptibility loci for cancers of the lung. upper aerodigestive tract and kidney. Notable highlights were the reporting of genome-wide association studies that revealed two new susceptibility variants for lung cancer, 15q25, which contains three nicotinic acetylcholine receptor genes, and 5p15.33 (McKay et al., 2008). These observations involved external and internal collaboration with major contributions from the GEP, GCS and LCA Groups. The observations have also stimulated new research within the MOC Group on the functional effects of these variants, notably the 15g25 locus.

Improved methodology to conduct cancer research is also a feature of the Agency's activities. Areas of particular interest here include the progress made in developing the EPIC-Soft® tool as a standardised. computerised 24-hour recall programme applicable across different populations with markedly varying diets (Linseisen et al., 2009). In turn there are exciting initiatives developing biomarkers for epigenetic changes (Vassiere et al., 2009) complementing approaches to measure mutational events (Igetei et al., 2008), both methodologies being applicable to small volumes of blood available from prospective studies such as EPIC.

The Agency played a major role in a number of additional international collaborative studies and consortia, for

example on lymphoma (InterLymph), lung (ILCCO) and head and neck (INHANCE) cancers. The Agency also contributed to important emerging areas of concern, notably the growth in pediatric diagnostic procedures using X-rays and high-dose techniques (e.g. CT scans), through the Child-Med-Rad collaboration. In addition, the Agency took the lead in an important and unique international cooperative project called the Agenda for Research on Chernobyl Health (ARCH) which will set priorities for future investigations of this accident, including understanding the impact of low-dose radiation exposure on cancer risk.

Large-scale prospective studies are far less frequent in low and middle-resource countries than in high-resource countries. However, the Agency has made significant progress with a Russian cohort in Western Siberia and also a prospective study in Golestan province in Northeast Iran, where there are particularly high incidences of cancer of the stomach and oesophagus. In the Russian cohort a remarkable observation was the strong indication that more than half of deaths in males aged 15–54 were due to alcohol (Zaridze et al., 2009).

The Agency balanced its research on etiology with that on prevention. In addition to the work cited above on cervical cancer, there were major efforts in relation to tobacco. Notably this concerned publication of two Handbooks of Cancer Prevention (cited below), an example of the close cooperation developed with WHO and support to the implementation of the WHO FCTC. Agency scientists also provided leadership to development of European quidelines for quality assurance in cervical cancer screening, again an area of strong cooperation with WHO (Arbyn et al., 2008).

PUBLICATIONS

The Agency published a high volume of peer-reviewed scientific papers in top-quality journals in its fields of expertise as detailed in this report. It is noteworthy how many of the publications involve young scientists training at the Agency and also how many reflect the international collaborations that characterise much of the Agency's work.

The Agency is responsible for the WHO Classification of Tumours series, the so-called "Blue Books", renowned worldwide for their quality. Production of the 4th Edition is currently in progress, and additional resources will be assigned to support future activity in this area. In this biennium the second volume was produced, entitled Tumours of the Haematopoietic and Lymphoid Tissues, and has demonstrated quite remarkable sales, with 22 000 copies sold to date in calendar year 2009.

Two Working Group reports came out during the biennium, one on Vitamin D and cancer and the other on the IARC Code of Good Scientific Practice. In

addition, there were two volumes of the *IARC Handbooks on Cancer Prevention* published, both of which were dedicated to different aspects of tobacco control, one entitled *Methods for Evaluating Tobacco Control Policies* (2008) and another on *Evaluating the Effectiveness of Smoke-free Policies* (2009).

EDUCATION AND TRAINING

The Agency has for many years awarded post-doctoral fellowships to young scientists to contribute to development of cancer research. In the last five years almost 50 fellowships have been awarded through this programme to scientists from low- and medium-resource

countries. During 2008-09 fellows came from Bulgaria, the People's Republic of China, India, Indonesia, Mongolia, the Russian Federation and Thailand. The programme was successful in attracting an EU Marie Curie Action grant to increase the number of awards for next year. At the same time, the continued support of the Italian Association for Cancer Research is highly appreciated. It is important to point out that the award of fellowships from the Agency's own programme comprises only a small fraction of the total contribution to postdoctoral training, with the Agency hosting between 80 and 100 trainees, masters/ doctoral students, technical students, posts docs and visiting scientists each year. In 2009 the Agency also awarded two senior Visiting Scientist Awards to Professor Julian Peto (London, UK) and Professor David Richardson (Chapel Hill, North Carolina, USA).

The IARC courses are another route by which support is provided to cancer researchers worldwide. Over biennium the IARC Summer School attracted 116 participants, many from low- and medium-resource countries, organised two cancer registration training courses in the People's Republic of China and the Republic of Korea, and delivered six courses in cervical cancer screening and prevention in the People's Republic of China, India, Tanzania, Gabon and Morocco. A feature of the IARC courses is that they are contiguous with our research programmes, and thus many of the participants are already or become active collaborators with Agency scientists.

Major research awards

The Agency continues to successfully attract extrabudgetary resources through competitive grants from major funders. The Monograph programme is a case in point, which after a very high scientific score is well positioned to receive a prolongation of the long running, NCIfunded "Evaluation of Carcinogenic Risks to Humans" project, which should be extended for a further 5 years at a budget level of roughly USD 1 000 000 per year. Furthermore, competitive and direct funding was received this year from the American Cancer Society, the US Environmental Protection Agency and the NIEHS, totalling USD 230 000.



Figure 1. Christopher Wild with IARC Medal of Honour Recipients Harald zur Hausen

The groups in the Section of Nutrition and Metabolism continued to successfully receive funding from the World Cancer Research Fund (WCRF). In addition to 3 already active grants, IARC received two further grants as coordinator (together just under USD 500 000) and is currently negotiating a subaward as partner in a third award (USD 50 000). Also, a new funding opportunity was established by joining a consortium though a subcontract to be paid by the European Food Safety Agency (EFSA). The subcontract is currently being negotiated, and should fund our activities at a level of roughly USD 175 000.

Two major awards from the European Commission are currently in negotiation: Cagekid, a large 5-year collaborative project on kidney cancer genomics, which earmarks USD 1 600 000 of a total USD 17 500 000 for IARC's contribution; and CHANCES, a similar, large collaborative 5-year project with a similar overall budget and a share of USD 480 000 for IARC. The following grants were signed with the Commission in the last biennium: IARC Fellows, a project co-funding the IARC postdoctoral fellowships programme with a budget of USD 1 200 000 over 4 years; PPACTE, a small collaborative research project over 3 years that focuses on tax incentives to reduce tobacco consumption, with an IARC budget of USD 480 000; and a direct contract with the EC DG SANCO focussing on several projects, including the European Code Against Cancer and a European Cancer Atlas (budget USD 650 000).

The Agency has also continued to be competitive with French funders, with 5 awards from the INCA (30% success rate) and 8 projects funded from the Ligue Contre Le Cancer (66% success rate).

IARC MEDAL OF HONOUR

In 2008 the IARC Medals of Honour were awarded to Maurice Tubiana, member of the French Académie des Sciences and the French Académie de Médecine; Professor Jan Hoeijmakers, Head of the Department of Genetics, Erasmus Medical Centre; and Sir Richard Peto, Professor of Medical Statistics & Epidemiology at the University of Oxford.



Figure 1. ... and Nubia Munoz

In 2009 the Agency awarded the IARC Medal to two distinguished scientists for their truly exceptional achievements in cancer research, namely the identification of human papilloma virus (HPV) as a necessary cause of cervical cancer and the development of a dual strategy to reduce the burden of this cancer by vaccination and by screening. Professor Harald zur Hausen from the German Cancer Research Centre was awarded the Nobel Prize in Medicine in 2008 "for his discovery of human papilloma viruses causing cervical cancer". Professor Nubia Muñoz made major contributions to the establishment of the etiology of cervical cancer through her pioneering epidemiological studies during her distinguished career as a scientist at IARC. It was a particular pleasure to welcome Nubia back to the Agency to receive this award (Figure 1), and her example of what can be achieved through the Agency is an inspiration to the next generation of young research scientists at IARC.

SCIENTIFIC ORGANIZATION

Dr Peter Boyle's term of office as Director of IARC came to an end in December 2008. Dr Boyle had a major impact on the Agency, not just in his time as Director but also previously as a staff scientist from 1986–1991. Aside from his scientific initiatives, Dr Boyle was notably

International Agency for Research on Cancer World Health Organization

1 December 2009

Group Descriptive Epidemiology Production (DEP) Dr MP. Curado	Group Data Analysis and Interpretation (DEA) Dr H.R. Shin	Group Biostatistics (BST) Dr G. Byrnes	Section of Cancer Information (CIN) Dr MP. Curado (Acting)		
iogy on	and ition	tics	ion irado Section of IARC Monographs (IMO) Dr V. Cogliano		Chairperson Dr H. Comber
	Group Molecular Carcinogenesis (MOC) Dr P. Hainaut	Epigenetics (EGE) Dr Z. Herceg	Section of Mechanisms of Carcinogenesis (MCA) O Dr P. Hainaut		RC Scientific
			Section of Molecular Pathology (MPA) Dr H. Ohgaki		Council Vice-Chairperson Dr E. Rivedal
	Group Infections and Cancer Epidemiology (ICE) Dr S. Franceschi	Group Infections and Cancer Biology (ICB) Dr M. Tommasino	Section of Infections (INF) Dr S. Franceschi		IARC Govern Chairperson Dr L.E. Hanssen (Norway)
	Radiation (RAD) Dr A. Kesminiene	Group Lifestyle and Cancer (LCA) Dr K. Straif (Acting)	Section of Environment (ENV) Dr A. Kesminiene (Acting)	Director, IARC (DIR) Dr C.P. Wild	ing
		Dietary Exposure Assessment (DEX) Dr N. Slimani	Section of Nutrition and Metabolism (NME) Dr S. Franceschi (Acting)		Council Vice-Chairperson Dr P. Puska (Finland)
	Group Genetic Epidemiology (GEP) Dr P. Brennan	Group Genetic Cancer Susceptibility (GCS) Dr F. Lesueur (Acting)	Section of Genetics (GEN) Dr P. Brennan	Group Communications (COM) Dr N. Gaudin	Dir
			Section of Biomarkers (BMA) TBA	Group Education and Training (ETR) TBA	Director-General, WHO Dr M. Chan
	Group Screening (SCR) Dr R. Sankar- anarayanan	Quality Assurance (QAS) Dr L. von Karsa	Section of Early Detection and Prevention (EDP) Dr R. Sankar- anarayanan	Group The Gambia Hepatitis Intervention Study (GHIS) TBA	ō
Support service Human Resources Office (HRO) Ms D. D'Amico Support service IARC Grants Office (IGO) Dr O. Kelm	Support service Budget and Finance Office (BFO) Mr P. Knoche	Support service Administrative Services Office (ASO) Mr G. Guillerminet	Division of Administration and Finance (DAF) Dr H. Lafif		

Support service
Information
Technology
Services
(ITS)
Mr M. Smans /mg

successful in encouraging the admission of several new Participating States to the Agency during his tenure. The publication of the World Cancer Report (2008) edited by Drs Boyle and Levin represented a major effort from many colleagues across the Agency.

The scientific organisation of IARC was changed during 2009 in order to align it with the future strategic directions and to provide clear leadership in key areas. The current structure comprises nine Sections, each with one or more research Groups. The Sections are: Cancer Information, IARC Monographs, Mechanisms of Carcinogenesis. Pathology, Molecular Infections, Environment, Nutrition and Metabolism, Genetics, and Early Detection and Prevention (Figure 2). These changes give increased emphasis to core areas such as cancer information (including cancer registration), the Monographs programme and early detection and prevention as well as providing renewed emphasis on nutrition. New senior appointments to support these initiatives for 2010 include Professor David Forman (formerly at the University of Leeds, UK and National Cancer Intelligence Network, UK) and Professor Isabel Romieu (formerly at the National Institute of Public Health, Mexico).

In order to support the scientific activity, two leadership committees were created. The first is the Senior Leadership Team (SLT), comprising the Director, all Heads of Sections, the Director of Administration and Finance (DAF) and the Head of Communications. The primary role of the SLT is to provide strategic leadership to the Agency through its advice to the Director. The second leadership committee is the IARC Operational Team (IOT), comprising the Director of Administration and Finance, the Heads of the Support Services (Finance, Human Resources. Buildings, Information Technology, Grants, Communication), and one Section Head. The primary role of the IOT is to ensure the support services enhance the scientific activity of the Agency.

Participating States

During the biennium a further participating State, Austria, was admitted to the

Agency, bringing the total number to twenty-one. In October 2009 the Agency held a one-day workshop in Vienna in cooperation with the Austrian Federal Ministry of Science and Research which was attended by around 100 participants from across the country together with six staff from the Agency.

DIDIER COLIN

It was with great sadness that Agency staff learned of the untimely death of our colleague Didier Colin in November 2009 at the age of 43 years. Didier worked at the Agency since 1992, beginning in the Environmental Cancer Epidemiology Unit and since 2003 working in Infections and Epidemiology Group. Didier was a committed, professional staff member, discreet and determined. He was also a warm friend to many and will be sadly missed by all. The Agency extends its condolences to the family and friends of Didier.



REFERENCES

Arbyn M, Anttila A, Jordan J, Schenck U, Ronco G, Segnan N, Wiener H, Herbert A, Daniel J, von Karsa L (eds). European Commission (2008) European Guidelines for Quality Assurance in Cervical Cancer Screening - second edition. Office for Official Publications of the European Communities, Luxembourg.

Igetei R, Otegbayo JA, Ndububa DA, Lesi OA, Anumudu CI, Hainaut P, Gormally E (2008). Detection of p53 codon 249 mutation in Nigerian patients with hepatocellular carcinoma using a novel evaluation of cell-free DNA. Ann Hepatol 7(4):339-

Linseisen J, Welch AA, Ocke M, Amiano P, Agnoli C, Ferrari P, Sonestedt E, Chajes V, Bueno-de-Mesquita HB, Kaaks R, Weikert C, Dorronsoro M, Rodriguez L, Ermini I, Mattiello A, van der Schouw YT, Manjer J, Nilsson S, Jenab M, Lund E, Brustad M, Halkjaer J, Jakobsen MU, Khaw KT, Crowe F, Georgila C, Misirli G, Niravong M, Touvier M, Bingham S, Riboli E, Slimani N (2009). Dietary fat intake in the European Prospective Investigation into Cancer and Nutrition: results from the 24-h dietary recalls. Eur J Clin Nutr 63(Suppl. 4):S61-S80.

McKay JD, Hung RJ, Gaborieau V, Boffetta P, Chabrier A, Byrnes G, Zaridze D, Mukeria A, Szeszenia-Dabrowska N, Lissowska J, Rudnai P, Fabianova E, Mates D, Bencko V, Foretova L, Janout V, McLaughlin J, Shepherd F, Montpetit A, Narod S, Krokan HE, Skorpen F, Elvestad MB, Vatten L, Njolstad I, Axelsson T, Chen C, Goodman G, Barnett M, Loomis MM, Lubinski J, Matyjasik J, Lener M, Oszutowska D, Field J, Liloglou T, Xinarianos G, Cassidy A, Vineis P, Clavel-Chapelon F, Palli D, Tumino R, Krogh V, Panico S, Gonzalez CA, Ramon QJ, Martinez C, Navarro C, Ardanaz E, Larranaga N, Kham KT, Key T, Bueno-de-Mesquita HB, Peeters PH, Trichopoulou A, Linseisen J, Boeing H, Hallmans G, Overvad K, Tjonneland A, Kumle M, Riboli E, Zelenika D, Boland A, Delepine M, Foglio M, Lechner D, Matsuda F, Blanche H, Gut I, Heath S, Lathrop M, Brennan P (2008). Lung cancer susceptibility locus at 5p15.33. Nat Genet 40(12):1404-1406.

Sankaranarayanan R, Nene BM, Shastri SS, Jayant K, Muwonge R, Budukh AM, Hingmire S, Malvi SG, Thorat R, Kothari A, Chinoy R, Kelkar R, Kane S, Desai S, Keskar VR, Rajeshwarkar R, Panse N, Dinshaw KA (2009). HPV screening for cervical cancer in rural India. N Engl J Med 360(14):1385-1394.

Vaissiere T, Cuenin C, Paliwal A, Vineis P, Hoek G, Krzyzanowski M, Airoldi L, Dunning A, Garte S, Hainaut P, Malaveille C, Overvad K, Clavel-Chapelon F, Linseisen J, Boeing H, Trichopoulou A, Trichopoulos D, Kaladidi A, Palli D, Krogh V, Tumino R, Panico S, Bueno-de-Mesquita HB, Peeters PH, Kumle M, Gonzalez CA, Martinez C, Dorronsoro M, Barricarte A, Navarro C, Quiros JR, Berglund G, Janzon L, Jarvholm B, Day NE, Key TJ, Saracci R, Kaaks R, Riboli E, Hainaut P, Herceg Z (2009). Quantitative analysis of DNA methylation after whole bisulfitome amplification of a minute amount of DNA from body fluids. Epigenetics 4(4):221-230.

Zaridze D, Brennan P, Boreham J, Boroda A, Karpov R, Lazarev A, Konobeevskaya I, Igitov V, Terechova T, Boffetta P, Peto R (2009). Alcohol and cause-specific mortality in Russia: a retrospective case-control study of 48,557 adult deaths. Lancet 373(9682):2201-2214.

IARC Medals of Honour

Gérard Orth (Institut Pasteur, Paris) - Papilloma virus and human cancer

Guy Blaudin de Thé (Institut Pasteur, Paris) - Epidémiologie moléculaire



ROGER SOHIER LECTURE

des rétrovirus oncogènes

1993

1994

1995	Richard Peto (Oxford University, UK) – Avoidance of premature death
1996	Dirk Bootsma (Erasmus University, Rotterdam, Netherlands) – DNA repair: maintaining nature's perfection
1997	Luca Cavalli-Sforza (Stanford University, CA, USA) – Gènes, peuples, langues, cultures
1998	Charles Weissmann (University of Zurich, Switzerland) – Biology and transmission of prion diseases
1999	Jan Pontén (Uppsala University, Sweden) – Sunlight and skin cancer: New insights
2000	Richard Klausner (National Cancer Institute, Bethesda, USA) – The war on cancer: Where we are and where research is taking us
2001	Oliver Brüstle (Institut für Neuropathologie, University of Bonn, Germany) – Embryonic stem cells: Basic concepts and therapeutic applications
2002	Jeffrey Koplan (Centers for Disease Control, Atlanta, USA) – Bioterrorism and public health preparedness
2003	Paul Kleihues (Director, IARC) – Poverty, affluence and the global burden of cancer
2004	Umberto Veronesi (European Institute of Oncology, Milan, Italy) – Breast cancer management and care: Current results and future perspectives
2005	David Lane (University of Dundee, UK) – p53 and human cancer: The next 25 years
2006	Georg Klein (Karolinska Institute, Sweden) – Viral contributions to tumorigenesis
2007	Mariano Barbacid (Centro Nacional de Investigaciones Oncológicas, Spain) – Ras genes, Ras oncogenes and cancer
2008	Jan Hoeijmakers (Rotterdam, The Netherlands) – Genome maintenance and the link with cancer and ageing
2009	Harald zur Hausen (German Cancer Research Centre, Heidelberg) – The search for infectious agents in human cancers


RICHARD DOLL LECTURE

- 2005 Brian MacMahon (Needham, MA, USA) Epidemiology and the causes of breast cancer
- 2006 Joseph Fraumeni Jr (National Institutes of Health, USA) Genes and the Environment in Cancer Causation: An Epidemiologic Perspective
- 2007 Dimitrios Trichopoulos (Harvard School of Public Health, USA) Breast cancer: Epidemiology and etiology
- 2008 Sir Richard Peto (Oxford, United Kingdom) Halving premature death
- 2009 Nubia Muñoz (National Cancer Institute of Colombia) From aetiology to prevention: The case of cervical cancer



IARC LECTURE

- 2005 Tadao Kakizoe (National Cancer Centre, Tokyo, Japan) Bladder cancer: A model of human cancer determined by environmental factors and genetics
- 2006 Ketayun Dinshaw (Tata Memorial Hospital, India) Cancer Treatment and Control
- 2007 LaSalle D. Leffall on behalf of Ambassador Nancy G. Brinker (Komen Foundation, USA)
- 2008 Maurice Tubiana (Paris, France) La prévention des cancers, de l'analyse scientifique des données à la prise en compte des facteurs psychosociologiques



Cancer Information Section (cin)

Acting Section Head: Dr Maria-Paula Curado

THE CANCER INFORMATION SECTION IS COMPOSED OF THREE GROUPS: THE NEWLY-CREATED BIOSTATISTICS GROUP (HEADED BY DR GRAHAM BYRNES), THE DESCRIPTIVE EPIDEMIOLOGY PRODUCTION GROUP (HEADED BY DR MARIA-PAULA CURADO) AND THE DATA ANALYSIS AND INTERPRETATION GROUP (HEADED BY DR HAI-RIM SHIN).

The overall objective of the Section is to provide scientists, epidemiologists and public health professionals with comparable data on cancer incidence from as wide a range of geographical locations worldwide as possible. Cancer incidence data allow the identification of high-risk incidence and mortality by gender, age groups and race in different parts of the world, underlining the need to establish research groups in those high-risk areas.

The Section manages a database covering some 11% of the world population, with most of its contents coming from developed countries. There is therefore a crucial need to collect more data from low- and middle-income countries, which represent more than 75% of the world population. The limited quality of the data coming from these countries underlines the importance of establishing some specific methodologies to analyse the information in such a way that it can be used for cancer research and control.

The main research issues of the Section are:

- (a) To enhance geographical coverage of cancer incidence worldwide to better understand the heterogeneity of the cancer burden;
- (b) To provide population-based cancer registries in low- and middle-income countries with adequate statistical means to enable them to analyse their results correctly and thus provide good quality data:
- (c) To measure the impact of cancer incidence and mortality in developed countries and to use this information as a basis for cancer research and control.

BIOSTATISTICS GROUP

Head

Dr Graham Byrnes

Secretary

Ms Katiuska Veselinovic

The Biostatistics group (BST) was created within the Cancer Information Section in April 2009, with a single professional staff member, Graham Byrnes, who moved from the previous BIO group. The role of the group is broadly collaborative:

- TO ASSIST OTHER GROUPS IN DESIGNING EFFICIENT STUDIES;
- TO ASSIST THEM IN THE ANALYSIS OF COLLECTED DATA;
- TO DEVELOP NEW METHODOLOGY WHERE EXISTING METHODS ARE NOT ADEQUATE FOR THE TYPE OF DATA AVAILABLE.

A number of collaborations are progressing well, with some having commenced while Dr Byrnes was in the BIO group. A few of the more important ones are detailed below.

In-silico classification of variants in genes associated with cancer risk

Collaboration with the Genetic Cancer Susceptibility Group (GCS).

A number of genes are known to harbour variants that greatly increase the risk of certain types of cancer, notably BRCA1 and BRCA2 for breast cancer and the group of mismatch repair genes for colo-rectal cancer. However these genes are observed to present many different variants, hundreds in the case of BRCA1. Not all of these will have the same effect on gene function and hence on cancer risk, while most are seen so rarely that it is not possible to investigate each using epidemiological methods. For each, differing amounts of different types of data are available, so one task is to agree on an appropriate method of combining information from family histories, biochemistry and genetic sequence data. A second is to develop a method to recognize which changes are likely to alter gene function, based on the evolutionary history of the gene. Finally, it is necessary to find a method of communicating conclusions in a way that is clear and useful to people seeking to understand their personal risk and to clinicians who advise them.

The first and third of these issues were addressed in international meetings convened at IARC in 2008 (Breast cancer) and 2009 (Colo-rectal cancer). The second is the subject of a method developed in GCS with collaboration from BST, called GVGD. Several publications on the development and application of this method have now appeared.

RADIATION DOSE-RESPONSE AND THYROID CANCER

Collaboration with the Radiation Group (RAD).

It is known that exposure to ionizing radiation increases the risk of cancer of the thyroid, but it is not well understood how the risk depends on the magnitude of the dose received. Often a linear response is assumed, but this has a different meaning in the two different models that are commonly used. Another problem is that the exposure is inferred rather than directly measured. This makes it more difficult to evaluate the precision of estimates, and therefore to know if different estimates of dose response can really be said to be different.

These problems were addressed by using spline regression, which allows

the same response to be represented in each of the standard models, while the error was accounted for using multiple random draws. This highlighted theoretical and practical limitations of the existing software, so new programs were written. Efforts to account for all the complexities of the data continue.

POPULATION LINKAGE AND LONG HAPLOTYPES

Collaboration with the Genetic Epidemiology Group (GEP).

Standard methods of analysing genetic data are efficient for finding rare mutations that greatly increase the risk of cancer (linkage analysis) or for common variants that yield a modest increase in risk (association studies). At present there is no standard way of detecting the intermediate case: less common variants with intermediate effect. One approach is to look among cases for unexpectedly long lengths of shared DNA. Together with James McKay in GEP, we have been developing computer programs able to recognise such features. This work is still in its infancy.

Analysis of Dietary Patterns

Collaboration with the Dietary Exposure Assessment Group (DEX).

The search for a link between the consumption of individual food items and cancer has a long history. However it is complicated by the fact that different foods and nutrients are often consumed together, making it difficult to separate their effects. To address this, we are seeking to study patterns of consumption, rather than individual items. The methodological interest is in recognising which are the pertinent patterns.

Also, imperfect recall of foods consumed can lead to both random noise and systematic bias in the dietary measurement. This can be partly addressed by calibrating the data against more precise measurement carried out on a subset of the cohort. However, these two techniques interact, and it is not obvious how standard methods for pattern recognition should be applied when the data needs to be calibrated.

These problems are being investigated experimentally using data from the European Prospective Investigation into Cancer and Nutrition.

Breast Cancer Risk and Mammographic Density

Collaboration with the University of Melbourne, Australia.

It is known that a woman whose breasts appear more dense on a mammogram will be at higher risk of breast cancer than another woman of same age, height and weight, assuming other important risk factors are the same. This raises the possibility that important mechanisms for the development of breast cancer may depend on genes associated with mammographic density. A particularly useful resource for such studies is the Australian Twisters study, a cohort of female twins and their sisters. Comparing genetic and mammographic density information within these families has given rise to a number of methodological difficulties which have now been resolved, resulting in several publications submitted and published.

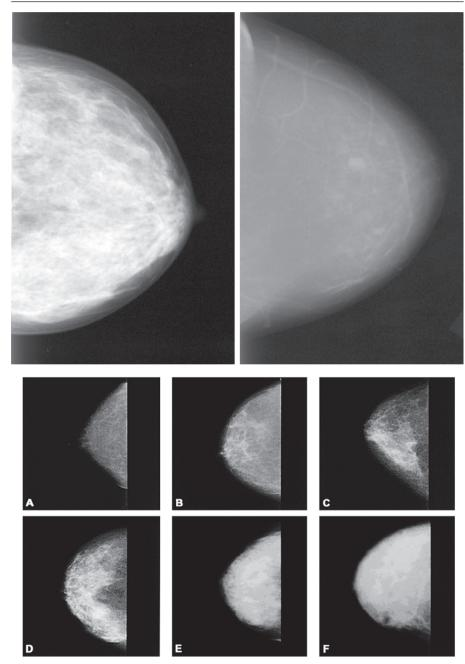


Figure 1: Examples of a dense breast (left) and a non-dense breast (right).

Training courses

MEETINGS ATTENDANCE

IARC Summer School in Cancer Epidemiology 2008 (IARC, 2–27 June 2008 and 15 June–3 July 2009).

Unclassified variants/clinical interpretation workshop (IARC, 4–5 Feb. 2008); Unclassified Variants in Mismatch Repair Genes Working Group (IARC, 19–20 Feb. 2009).

The BST Group is grateful to the following for their collaboration in its projects:

Australia: Lyle Gurrin, Carolyn Nickson, John Hopper, Jennifer Stone; **Germany**: Heiner Boeing, Brian Buijsse;

USA: David Goldgar

PUBLICATIONS

Abraham G, Byrnes GB, Bain C (2009). Short-Term Forecasting of Emergency Inpatient Flow. IEEE Trans Inf Technol Biomed. May; 13: 380 - 8.

Au L, Byrnes GB, Bain CA, Fackrell M, Brand C, Campbell DA, Taylor PG (2009). Predicting overflow in an emergency department. IMA J Management Math, January; 20: 39 - 49.

Burgess JA, Dharmage SC, Byrnes GB, Matheson MC, Gurrin LC, Wharton CL, Johns DP, Abramson MJ, Hopper JL, Walters EH (2008). Childhood eczema and asthma incidence and persistence: a cohort study from childhood to middle age. J Allergy Clin Immunol. Aug;122(2):280-5. Epub 2008 Jun 24.

Davis SM, Donnan GA, Parsons MW, Levi C, Butcher KS, Peeters A, Barber PA, Bladin C, De Silva DA, Byrnes GB, Chalk JB, Fink JN, Kimber TE, Schultz D, Hand PJ, Frayne J, Hankey G, Muir K, Gerraty R, Tress BM, Desmond PM; for the EPITHET investigators (2008). Effects of alteplase beyond 3 h after stroke in the Echoplanar Imaging Thrombolytic Evaluation Trial (EPITHET): a placebo-controlled randomised trial. Lancet Neurol. Feb 22; [Epub ahead of print]

Dite GS, Gurrin LC, Byrnes GB, Stone J, Gunasekara A, McCredie MR, English DR, Giles GG, Cawson J, Hegele RA, Chiarelli AM, Yaffe MJ, Boyd NF, Hopper JL (2008). Predictors of mammographic density: insights gained from a novel regression analysis of a twin study. Cancer Epidemiol Biomarkers Prev. Dec;17(12):3474-81.

Goldgar DE, Easton DF, Byrnes GB, Spurdle AB, Iversen ES, Greenblatt MS (2008); IARC Unclassified Genetic Variants Working Group. Genetic evidence and integration of various data sources for classifying uncertain variants into a single model. Hum Mutat. Nov;29(11):1265-72.

Jenab M, McKay J, Bueno-de-Mesquita HB, van Duijnhoven FJ, Ferrari P, Slimani N, Jansen EH, Pischon T, Rinaldi S, Tjønneland A, Olsen A, Overvad K, Boutron-Ruault MC, Clavel-Chapelon F, Engel P, Kaaks R, Linseisen J, Boeing H, Fisher E, Trichopoulou A, Dilis V, Oustoglou E, Berrino F, Vineis P, Mattiello A, Masala G, Tumino R, Vrieling A. van Gils CH. Peeters PH. Brustad M. Lund E. Chirlague MD, Barricarte A, Suárez LR, Molina E, Dorronsoro M, Sala N, Hallmans G, Palmqvist R, Roddam A, Key TJ, Khaw KT, Bingham S, Boffetta P, Autier P, Byrnes GB, Norat T, Riboli E (2009). Vitamin D Receptor and Calcium Sensing Receptor Polymorphisms and the Risk of Colorectal Cancer in European Populations. Cancer Epidemiol Biomarkers Prev. Aug 25. [Epub ahead of print]

Kavanagh AM, Byrnes GB, Nickson C, Cawson JN, Giles GG, Hopper JL, Gertig DM, English DR (2008). Using mammographic density to improve breast cancer screening outcomes. Cancer Epidemiol Biomarkers Prev. Oct;17(10):2818-24.

McKay JD, Hung RJ, Gaborieau V, Boffetta P, Chabrier A, Byrnes GB, Zaridze D, Mukeria A, Szeszenia-Dabrowska N, Lissowska J, Rudnai P, Fabianova E, Mates D, Bencko V, Foretova L, Janout V, McLaughlin J, Shepherd F, Montpetit A, Narod S, Krokan HE, Skorpen F, Elvestad MB, Vatten L, Njølstad I, Axelsson T, Chen C, Goodman G, Barnett M, Loomis MM, Lubiñski J, Matyjasik J, Lener M, Oszutowska D, Field J, Liloglou T, Xinarianos G, Cassidy A; EPIC Study, Vineis P, Clavel-Chapelon F, Palli D, Tumino R, Krogh V, Panico S, González CA, Ramón Quirós J, Martínez C, Navarro C, Ardanaz E, Larrañaga N, Kham KT, Key T, Bueno-de-Mesquita HB. Peeters PH. Trichopoulou A. Linseisen J. Boeing H, Hallmans G, Overvad K, Tjønneland A, Kumle M, Riboli E, Zelenika D, Boland A, Delepine M, Foglio M, Lechner D, Matsuda F, Blanche H, Gut I, Heath S, Lathrop M, Brennan P (2008). Lung cancer susceptibility locus at 5p15.33. Nat Genet. Dec;40(12):1404-6. Epub 2008 Nov 2.

Pala V, Krogh V, Berrino F, Sieri S, Grioni S, Tiønneland A. Olsen A. Jakobsen MU. Overvad K. Clavel-Chapelon F, Boutron-Ruault MC, Romieu I, Linseisen J, Rohrmann S, Boeing H, Steffen A, Trichopoulou A, Benetou V, Naska A, Vineis P, Tumino R, Panico S, Masala G, Agnoli C, Engeset D, Skeie G, Lund E, Ardanaz E, Navarro C, Sánchez MJ, Amiano P, Svatetz CA, Rodriguez L, Wirfält E, Manjer J, Lenner P, Hallmans G, Peeters PH, van Gils CH, Bueno-de-Mesquita HB, van Duijnhoven FJ, Key TJ, Spencer E, Bingham S, Khaw KT, Ferrari P, Byrnes GB, Rinaldi S, Norat T, Michaud DS, Riboli E (2009). Meat, eggs, dairy products, and risk of breast cancer in the European Prospective Investigation into Cancer and Nutrition (EPIC) cohort. Am J Clin Nutr. Sep;90(3):602-12.

Rinaldi S, Rohrmann S, Jenab M, Biessy C, Sieri S, Palli D, Tumino R, Mattiello A, Vineis P, Nieters A, Linseisen J, Pischon T, Boeing H, Hallmans G, Palmqvist R, Manjer J, Wirfält E, Crowe FL, Khaw KT, Bingham S, Tjønneland A, Olsen A, Overvad K, Lund E, Skeie G, Clavel-Chapelon F, Boutron-Ruault MC de Lauzon-Guillain B. Ardanaz E, Jakszyn P, Ramon Quiros J, Chirlaque MD, Sanchez MJ, Dorronsoro M, Trichopoulou A, Lagiou P, Trichopoulos D, Bueno-de-Mesquita HB, van Duijnhoven FJ, Peeters PH, Slimani N, Ferrari P, Byrnes GB, Riboli E, Kaaks R (2008). Glycosylated hemoglobin and risk of colorectal cancer in men and women, the European prospective investigation into cancer and nutrition. Cancer Epidemiol Biomarkers Prev. Nov;17(11):3108-15.

Russell FM, Balloch A, Tang ML, Carapetis JR, Licciardi P, Nelson J, Jenney AW, Tikoduadua Waqatakirewa L, Pryor J, Byrnes GB, Cheung YB, Mulholland EK (2009). Immunogenicity following one, two, or three doses of the 7-valent pneumococcal conjugate vaccine. Vaccine. Sep 18;27(41):5685-91.

Saadatian-Elahi M, Slimani N, Chajès V, Jenab M, Goudable J, Biessy C, Ferrari P, Byrnes GB, Autier P, Peeters PH, Ocké M, Bueno de Mesquita

B, Johansson I, Hallmans G, Manjer J, Wirfält E, González CA, Navarro C, Martinez C, Amiano P, Suárez LR, Ardanaz E, Tjønneland A, Halkjaer J, Overvad K, Jakobsen MU, Berrino F, Pala V, Palli D, Tumino R, Vineis P, de Magistris MS, Spencer EA, Crowe FL, Bingham S, Khaw KT, Linseisen J, Rohrmann S, Boeing H, Noethlings U, Olsen KS, Skeie G, Lund E, Trichopoulou A, Oustoglou E, Clavel-Chapelon F, Riboli E (2009). Plasma phospholipid fatty acid profiles and their association with food intakes: results from a cross-sectional study within the European Prospective Investigation into Cancer and Nutrition. Am J Clin Nutr. Jan; 89(1):

Skull SA, Andrews RM, Byrnes GB, Campbell DA, Nolan TM, Brown GV, KellyHA (2008). ICD-10 codes are a valid tool for identification of pneumonia in hospitalized patients aged ≥65 years. Epidemiol Infect. Feb;136(2):232-40.

Skull SA, Andrews RM, Byrnes GB, Campbell DA, Kelly HA, Brown GV, Nolan TM (2008). Hospitalized community-acquired pneumonia in the elderly: an Australian case-cohort study. Epidemiol Infect. Jun 18:1-9. [Epub ahead of print]

Tavtigian SV, Greenblatt MS, Lesueur F, Byrnes GB (2008); IARC Unclassified Genetic Variants Working Group. In silico analysis of missense substitutions using sequence-alignment based methods. Hum Mutat. Nov;29(11):1327-36.

Tavtigian SV, Byrnes GB, Goldgar DE, Thomas A (2008). Classification of rare missense substitutions, using risk surfaces, with genetic- and molecular-epidemiology applications. Hum Mutat. Nov;29(11):1342-54.

White VM, Byrnes GB, Webster B, Hopper JL (2008). Does smoking among friends explain apparent genetic effects on current smoking in adolescence and young adulthood? Br J Cancer. Apr 22;98(8):1475-81. Epub 2008 Mar 4.

LETTERS PUBLISHED (REFEREED):

Severi G, Byrnes GB, Hopper JL (2008). Five genetic variants associated with prostate cancer. N Engl J Med. Jun 19;358(25):2739-40.

REVIEWS:

Byrnes GB, Southey MC, Hopper JL (2008). Are the so-called low penetrance breast cancer genes, ATM, BRIP1, PALB2 and CHEK2, high risk for women with strong family histories? Breast Cancer Res.;10(3):208. Epub 2008 Jun 5. Review.

Data Analysis and Interpretation Group

Head

Dr Hai-Rim Shin

Scientists

Dr Jari Haukka (April 2008-April 2009)

Dr Eva Steliarova-Foucher

Informatics Officer

Mr Jacques Ferlay

Assistants (statistics)

Mr Eric Masuyer Mrs Aurélie Millerat (until Dec. 2008)

Visiting collaborator

Mr Mark O'Callaghan (from July 2009)

Visiting Scientists and Postdoctoral fellows

Dr Jiansong Ren (from Sept. 2009) Dr Kumiko Saika (July-Dec. 2009)

Secretary

Ms Katiuska Veselinovic (since May 2008)

Students

Mr Pierre Boniol (July-August 2008) Ms Clarisse Hery Mr Ryan Shin (July-August 2009) THE OBJECTIVE OF THE DEA GROUP IS TO MAKE THE BEST USE OF ALL EXISTING DESCRIPTIVE EPIDEMIOLOGY DATA TO DEVELOP BETTER HYPOTHESES ON THE ETIOLOGY OF CANCER AND REPORT ON THE DEVELOPMENT OF PREVENTION AND SCREENING ACTIVITIES.

The overall objective of the Group is to develop a comprehensive program of activities on the creation of appropriate statistical methodology for the analysis of descriptive epidemiology data; to apply statistical methods to the analysis of available incidence and mortality data; to provide assistance in data analysis to Cancer Registries and Vital Statistics Offices worldwide; to provide interpretation of the available data and the data analyses for the development of priority hypotheses, and finally to work with appropriate Groups within IARC and external bodies to develop and undertake appropriate etiological studies.

The estimation of the burden of cancer is an important core project of the Group. In order to improve accessibility to and comprehension of this information by the general public, the results are presented in a clear format to the layperson on the CANCER*Mondial* website through different databases: GLOBOCAN, the WHO mortality database, NORDCAN, and Cancer Incidence in Five Continents (CI-5) volumes I-IX.

GLOBOCAN

The GLOBOCAN estimates, one of IARC's major projects, are currently being updated for the year 2008 and should be available at the beginning of 2010. To this end, a collaborative working group has been set up between WHO (Global Burden of Disease) and IARC to allow a deeper exchange of data and methods (Figures 1 and 2).

NORDCAN

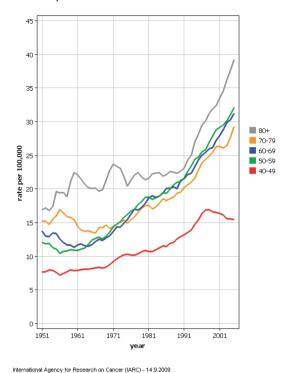
In collaboration with the Association of Nordic Cancer Registries (ANCR), the NORDCAN web application has been implemented and has been available since 2007 (http://www-dep.iarc.fr/NORDCAN. htm) (Figure 3). It provides access to the most up-to-date information on the incidence, mortality and prevalence of cancer in the five Nordic countries. The facilities created within the NORDCAN web application are then integrated into the other IARC web sites (WHO and CI5 I-IX) and have been extensively used for the development of the ECO web site (see European Cancer Observatory).

Another aim of the Group is to analyse temporal trends and gather additional descriptive information about these trends to allow a better interpretation of the reasons for temporal changes in incidence and mortality. Thus breast cancer incidence and mortality in Asia, epidemiology of cholangiocarcinoma (incidence rate and risk factors in East Asian countries), epidemiology of liver fluke infection in East Asia, brain cancer in Nordic countries, prostate cancer incidence and mortality have been studied and articles published or in the process of publication.

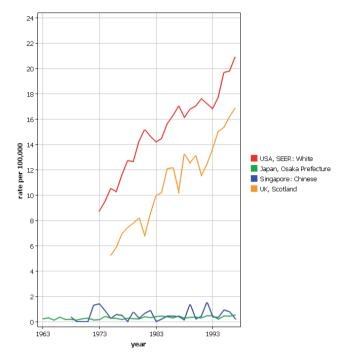
The relative importance of major risk factors in the global burden of cancer is currently estimated in the Attributable Causes of Cancer project, led in collaboration with scientists of two other groups (Prevention Group and Lifestyle

DATA ANALYSIS AND INTERPRETATION OF OUR

Japan Mortality from Breast Cancer



Melanoma of skin Age Standardised Incidence Rate (World), Female age [20-74]



International Agency for Research on Cancer (IARC) - 14.9.2009

Figure 1 Figure 2

and Cancer Group). One specific aspect in which DEA is involved is Attributable Causes of Cancer in Korea, in collaboration with the Korean National Cancer Center.

ACCIS

The Automated Childhood Cancer Information System (ACCIS) (http://www-dep.iarc.fr/accis.htm) is an international project funded by the European Commission, La Ligue contre le cancer - Comité du Rhône, CLARA (Canceropôle Lyon, Auvergne, Rhône-Alpes) and the Ministry of Health of the Federal Government of Germany, jointly with IARC.

The need for substantial population coverage for studies of childhood cancer has led to this collaborative project involving some 80 population-based cancer registries in 35 European countries. The aim of this project is to use automated procedures to collect, analyse, interpret and disseminate data on incidence and survival of children and adolescents with cancer in Europe.

To date, data have been accumulated for some 160 000 tumours in children and adolescents (age 0–19), arising from 1300 million person-years over the 1970s, 1980s and 1990s, and became thus the world's largest childhood cancer database.

The collected data are being explored, and two versions of a data presentation software package, ACCIS pass, are being developed for different audiences. Meanwhile, the database is being extended in time and geographic coverage. These activities are overseen by the ACCIS Scientific Committee.

International Incidence of Childhood Cancer, vol. 3 (IICC-3)

A core project of DEA, the next volume of International Incidence of Childhood Cancer aims to address the lack of data on cancer incidence in children and adolescents through a worldwide collaboration with cancer registries (http://www.iacr.com.fr/childhood/iicc3. htm). A check program to facilitate data quality control and evaluation has been developed, and a modern system of data submission and processing has been

implemented, including website upload of the files, on-line questionnaires and partial automation of data processing. The publication of the monograph is planned for 2010 (Figure 4).

UICC "My Child Matters" Programme

The Group's expertise in the descriptive epidemiology of childhood cancer has also contributed to the international programme My Child Matters, organised by the UICC and Sanofi-Aventis. It is devoted to improve the conditions and management of childhood cancer in selected low-resource countries. Eva Steliarova-Foucher, as a member of the UICC Childhood Cancer Task Force, mentors two projects involving registration and follow-up of childhood cancer patients, awarded in 2008 to Cali, Colombia and Karachi, Pakistan.

EUROPEAN NETWORK OF CANCER REGISTRIES (ENCR)

Since December 2008, when Eva Steliarova-Foucher became the ENCR Scientific Coordinator, DEA has contributed substantially to the activities

Cancer stat fact sheets Norway - Lung

	Male	Female
Number of cases per year (2001–2005)	1375	867
Age-standardized (W) incidence rate (2001–2005)	36.4	21.4
Proportion of all cancers (%)	11.3	7.7
Proportion of all cancers except non-melanoma skin (%)	11.9	8.1
Risk of incidence before age 75 (%)	4.5	2.8
Trends in incidence: annual change (latest 10 years, %)	-0.2	+2.7
Number of deaths per year (2000–2004)	1175	691
Age-standardized (W) mortality rate (2000-2004)	30.6	16.4
Proportion of all cancer deaths (%)	21.0	13.9
Risk of death before age 75 (%)	3.8	2.2
Trends in mortality: annual change (latest 10 years, %)	-0.2	+2.4
Total prevalence (31–12–2005)	2138	1765
Prevalence, as proportion of the population per 100,000	93	75

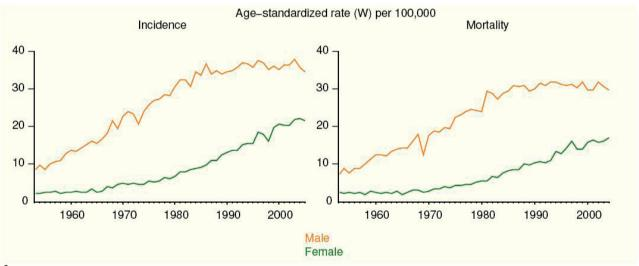


Figure 3



Figure 4. Group meeting for International Incidence of Childhood Cancer, Volume 3

of ENCR. A major extension of these activities is the EUROCOURSE project, coordinated from the Netherlands, in which IARC plays an important role (see DEP section for further details).

EUROPEAN CANCER OBSERVATORY (ECO)

This project is supported by the Canceropôle Lyon–Auvergne–Rhône-Alpes (CLARA), awarded specifically to support the activities of ENCR. It includes the following major areas of work: (a) reinforcement of population-based cancer registration as the only means to measure cancer burden in Europe and the basis of etiological studies; (b) Studies of cancer in children, which necessitate international collaboration,

and (c) Scenarios, meaning modelling of cancer burden in population, using available data on incidence, mortality, survival and prevalence.

Jacques Ferlay has contributed significantly to the design and content of the ECO website (Figure 5).

Support to cancer registries in lowand middle-resource countries: Training courses

As cancer registry data is seen as an aid to the evaluation of the local cancer burden and as a tool for cancer control, it is important to continue supporting cancer registration in the world through training courses. Therefore, several international training courses on cancer registration were organised during this biennial period. The aim is to provide an intensive introduction to the methodology of cancer registration and to the use of cancer registry data. The target participants are individuals who are working in cancer registration on aspects of data collection, analysis and presentation of data, or ideally, both.

Our Group actively participated in the cancer registration modules of the 2008–09 IARC Summer Schools, providing faculty members and training in cancer control and cancer registration basic principles.

Other courses attended were:

- (a) IARC/National Cancer Center, Korea International Course on Introduction to Cancer Registration and its Application to Cancer Epidemiology, Seoul, Korea, Sept. 08; (Figure 6)
- (b) IARC/National Cancer Institute, Bangkok (Thailand) with the Thai Association of Cancer Registries – International Course on Introduction to Cancer Registration, Pattaya, Thailand, Feb. 09;
- (c) IARC/Jigme Dorji Wangchuck National Referral Hospital, Thimphu (Bhutan) Course on Cancer Registry and Management of Cancer Prevention Programme, Thimphu, Bhutan, May 09. Bhutan is the only country in the world not allowing tobacco sales, and for this reason cancer statistics are of great importance for cancer research and control. As this country has no comprehensive incidence

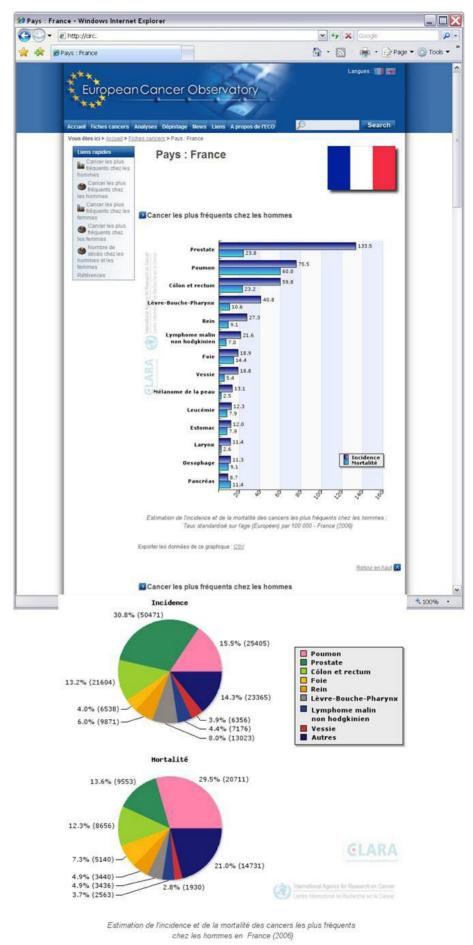


Figure 5. European Cancer Observatory website. http://eu-cancer.iarc.fr

DVENOVAL DEDODE 2009/2000

statistics on cancer, the training course was an opportunity for the participants to have an overview on cancer registration and cancer prevention:

(d) IARC/Cancer Institute & Hospital Chinese Academy Medical Sciences (CIHCAMS), Beijing — International Course on Introduction to Cancer Registration and its Application to Cancer Epidemiology, Beijing, People's Republic of China — Sept. 2009.

MEETINGS

Group members have also organised or attended the following meetings: Methodology for Estimating the Global Cancer Burden (IARC, 21 January 2008); Attributable causes of cancer in Korea (11-12 Feb. 2008 and 9-11 Sept 2009 at National Cancer Center, Korea, and 9-13 July 2009 at IARC); ACCIS Scientific Committee (IARC, 30 June - 1 July 2008); Editorial Board Meeting for Vol. 3 of the International Incidence of Childhood Cancer (IARC, 1 - 2 July 2008); Satellite meeting to discuss the creation of an Asian Cancer Registry Network (National Cancer Center, Korea, 29 Sept. 2008); ENCR/ECO/ EUROCOURSE (IARC, 13 Jan. 2009); GLOBOCAN (IARC, 14 Jan. 2009); Establishment of an Asian Cancer Registry Network (Thailand, 12 Feb. 2009); 41st and 42nd ENCR Steering Committee Meetings (IARC, 6 - 7 April 2009 and Turin, 6 Nov. 2009); 1st meetings of the EUROCOURSE Steering and Executive Boards (IARC, 7 and 8 April 2009).





Financial support from the following bodies is gratefully acknowledged:
Cancéropôle Lyon, Auvergne, Rhône-Alpes/CLARA, France (ECO, ACCIS)
Federal Ministry of Health for the German Federal Government (ACCIS)
International Union Against Cancer (ICRETT Training Workshop in Bhutan)
National Cancer Center, Japan (contribution to the International Courses in the Republic of Korea and People's Republic of China)

The DEA Group is grateful to the following for their collaboration in its projects:

Argentina: Florencia Moreno; Austria: Paola Di Giulio, Nadine Zielonke;

Belgium: Carole Equeter, Ian Magrath

<u>Denmark</u>: Dorte Hansen Thrige, Hans Storm; <u>Estonia</u>: Mati Rahu; <u>Germany</u>: Peter Kaatsch, Marc Luy;

Finland: Ahti Antilla, Risto Sankila; France: Frédéric Bennaïm, Murielle Colombet, Pascale Grosclaude, Brigitte Lacour,

Jean Lemerle, Isabelle Tabah-Fisch; Iceland: Laufey Tryggvadóttir; Ireland: Harry Comber;

Italy: Emmanuele Crocetti, Stefano Rosso, Roberto Zanetti;

Korea: Kyung-Ja Cho, Jim Kyuoung Oh, Sohee Park, Aesun Shin, Hee Young Shin, Hyun Woong Shin Young Seok Shin, Seok-Jun Yoon;

Netherlands: Jan Willem Coeberg, Maarten Egeler, Sabine Siesling, Corina Van Der Hurk;

Norway: Freddie Bray; Romania: Daniela Coza; South Africa: Glynn Wessels;

Spain: Isabel Izarzugaza; Sweden: Joakim Dillner, Mats Lambe;

Switzerland: Franco Cavalli, Jean-Michel Lutz, Colin Mathers;

<u>Tanzania</u>: Twalib Ngoma; Turkey: Tezer Kutluk; <u>United Kingdom</u>: Anna Gavin, Henrik Møller, Max Parkin, Charles Stiller; <u>USA</u>: Greta Bunin, Majid Ezzati, Ruth Hoffman, Paul Ribeiro

PUBLICATIONS

Bertuccio P, Chatenoud L, Levi F, Praud D, Ferlay J, Negri E, Malvezzi M, La Vecchia C (2009). Recent patterns in gastric cancer: a global overview. Int J Cancer; 125(3):666-73.

Bosetti C, Levi F, Ferlay J, Garavello W, Lucchini F, Bertuccio P, Negri E, La Vecchia C (2008). Trends in oesophageal cancer incidence and mortality in Europe. Int J Cancer; 122(5):1118-29.

Bosetti C, Levi F, Ferlay J, Lucchini F, Negri E, La Vecchia C (2008). Incidence and mortality from non-Hodgkin lymphoma in Europe: the end of an epidemic? Int J Cancer;123(8):1917-23.

Bosetti C, Levi F, Ferlay J, Lucchini F, Negri E, La Vecchia C (2009). The recent decline in mortality from Hodgkin lymphomas in central and eastern Europe. Ann Oncol; 20(4):767-74. Epub 2008 Dec 16.

De Sanjose S, Mbisa G, Perez-Alvarez S, Benavente Y, Sukvirach S, Trong Hieu Nguyen, Shin HR, Hoang Anh PT, Thomas J, Lazcano E, Matos E, Herrero R, Muñoz N, Molano M, Franceschi S, Whitby D (2009). Geographic variation in the prevalence of Kaposi Sarcoma-Associated Herpesvirus and risk factors for transmission. J Infect Diseases; 199:1-10.

Engholm G, Ferlay J, Christensen N, Bray F, Klint A, Ólafsdóttir E, Pukkala E and Storm H (2008). NORDCAN: Cancer Incidence, Mortality and Prevalence in the Nordic Countries, version 3.2. Assocation of Nordic Cancer Registries. Danish Cancer Society.

Ferlay J, Randi G, Bosetti C, Levi F, Negri E, Boyle P, La Vecchia C (2008). Declining mortality from bladder cancer in Europe. BJU Int; 101(1):11-9. Epub 2007 Oct 30.

Garland S, Park SN, Ngan HY, Frazer I, Tay EH, Chen CJ, Bhatla N, Pitts M, Shin HR, Konno R, Smith J, Pagliusi S, Park JS (2008). The need for public education on HPV and cervical cancer prevention in Asia. Opinions of experts at the AOGIN conference. Vaccine; 26(43):5435-40. Epub Aug 14.

Haukka J, Härkänen T (2008). Analysing multiple time scales using Bayesian intensity estimator. Norsk Epidemiologi; 18(S1):54.

Haukka J; Sankila R; Wahlbeck K; Klaukka T; Lonnqvits J; Niskanen L; Tiihonen J (2009). Incidence of cancer and antidepressive medication – record linkage study. Int. J. Cancer; Apr 27 [Epub ahead of print]

Haukka J; Sankila R; Wahlbeck K; Klaukka T; Lonnqvits J; Niskanen L; Tiihonen J (2009). Incidence of cancer and statin usage – record linkage study. Int. J. Cancer; Apr 27 [Epub ahead of print]

Héry C, Ferlay J, Boniol M, Autier P (2008). Quantification of changes in breast cancer incidence and mortality since 1990 in 35 countries with Caucasian-majority populations. Ann Oncol; 19(6):1187-94.

Héry C, Ferlay J, Boniol M, Autier P (2008). Changes in breast cancer incidence and mortality in middle-aged and elderly women in 28 countries with Caucasian majority populations. Ann Oncol; 19(5):1009-18.

Kang HC, Kim IJ, Jang SG, Hong SH, Hwang JA, Shin HR, Park JG (2008). Coding region polymorphisms in the CHFR mitotic stress checkpoint gene are associated with colorectal cancer risk. Cancer Lett; 260(1-2):170-9.

Kim SG, Hahm MI, Choi KS, Seoung NY, Shin HR, Park EC (2008). The economic burden of cancer in Korea in 2002. European J Cancer Care; 17(2):136-44. Epub 2007 Sep 20.

Ko KP, Park SK, Cho LY, Gwack J, Yang JJ, Shin A, Kim CS, Kim Y, Kang D, Chang SH, Shin HR, Yoo KY (2009). Soybean product intake modifies the association between interleukin-10 genetic polymorphisms and gastric cancer risk. J Nutr; 139(5):1008-12. Epub 2009 Mar 25.

Konno R, Shin HR, Kim YT, Song YS, Sasagawa T, Inoue M, Park JS (2008). Human papillomavirus infection and cervical cancer prevention in Japan and Korea. Vaccine; 26 Suppl 12:M30-42.

Levi F, Ferlay J, Galeone C, Lucchini F, Negri E, Boyle P, La Vecchia C (2008). The changing pattern of kidney cancer incidence and mortality in Europe. BJU Int; 101(8):949-58.

Lim MK, Franceschi S, Vaccarella S, Ju YH, Oh JK, Kong HJ, Kim DI, Kim BG, Kim JI, Jung KY, Lee DS, Shin HR (2009). Sexual Activity and Hepatitis B and C Virus Infection Among Young Adults After Introduction of a Vaccination Program in an Area of High Endemicity. J Epidemiol;19(5):213-218 Epub Aug 1.

Moore MA, Shin HR, Curado MP, Sobue, T (2008). Establishment of an Asian Cancer Registry Network - problems and perspectives. Asian Pac J Cancer Prev; 9(4):815-32

Oh DY, Choi KS, Shin HR, Bang YJ (2009). Public awareness of gastric cancer risk factors and disease screening in a high risk region: a population-based study. Cancer Res Treat; 41(2):59-66

Oh JK, Franceschi S, Kim BK, Kim JY, Ju YH, Hong EK, Chang YC, Rha SH, Kin HH, Kim JH, Kim CY, Shin HR (2009). Prevalence of human papillomavirus and Chlamydia trachomatis infection among women attending cervical cancer screening in the Republic of Korea. EJCP; 18(1):56-61

Oh JK, Ju YH, Franceschi S, Quint W, Shin HR (2008). Acquisition of new infection and clearance of type-specific human papillomavirus infections in female students in Busan, South Korea: a follow-up study. BMC Infect Dis; 30(8):13.

Oh JK, Shin HR, Gong G, Sohn JH, Khang SK (2008). Diagnostic accuracy of conventional Pap test, liquid-based cytology and human papillomavirus DNA testing in cervical cancer screening in Korea: a meta-analysis. Korean J Epidemiol; 30(2):178-187.

Randi G, Malvezzi M, Levi F, Ferlay J, Negri E, Franceschi S, La Vecchia C (2008). Epidemiology of biliary tract cancers: an update. Ann Oncol; 20(1):146-59. Jul 29.

Ribeiro RC, Steliarova-Foucher E, Magrath I, Lemerle J, Eden T, Forget C, Mortara I, Tabah-Fisch I, Divino JJ, Miklavec T, Howard SC, Cavalli F (2008). Baseline status of paediatric oncology care in ten low-income or mid-income countries receiving My Child Matters support: a descriptive study. Lancet Oncol; 9(8):721-9.

Shin A, Cho ER, Kim J, Sung J, Park KW, Lim MK, Shin HR (2009). Awareness of infection status among chronic hepatitis B and C carriers in Korea. American Association for Cancer Research.

Shin A, Lim, SY, Sung J, Shin HR, Kim J (2009). Dietary intake, eating habits, and metabolic syndrome in Korean Men. J Am Diet Assoc; 109:633-640

Shin HR, Park SH, Hwang SY, Kim JE, Jung KW, Won YJ, Hwang SS, Yim SH, Choi KS, Park EC, Park SY, Kim JW, Lee HP (2008). Trends in cervical cancer mortality in Korea 1993-2002: Corrected mortality using national death certification data and national cervical cancer incidence data. Int J Cancer; 122(2):393-7

Shin HR (2008). Global activity of cancer registries and cancer control and cancer incidence statistics in Korea. J Prev Med Public Health; 41(2):84-91 Korean

Sovio U, Bennett AJ, Millwood IY, Molitor J, O'Reilly PF, Timpson NJ, Kaakinen M, Laitinen J, Haukka J, Pillas D, Tzoulaki I, Molitor J, Hoggart C, Coin LJ, Whittaker J, Pouta A, Hartikainen AL, Freimer NB, Widen E, Peltonen L, Elliott P, McCarthy MI, Jarvelin MR (2009). Genetic determinants of longitudinal height growth from infancy to adulthood in the Northern Finland Birth Cohort 1966. PLoS Genet; 5(3):e1000409.

Swaminathan R, Selvakumaran R, Vinodha J, Ferlay J, Sauvaget C, Esmy PO, Shanta V, Sankaranarayanan R (2009). Education and cancer incidence in a rural population in south India. Cancer Epidemiol; 33(2):89-93.

Vaccarella S, Herrero R, Snijders PJ, Dai M, Thomas JO, Hieu NT, Ferreccio C, Matos E, Posso H, de Sanjosé S, Shin HR, Sukvirach S, Lazcano-Ponce E, Muñoz N, Meijer CJ, Franceschi S (2008); IARC HPV Prevalence Surveys (IHPS) Study Group. Smoking and human papillomavirus infection: pooled analysis of the International Agency for Research on Cancer HPV Prevalence Surveys. Int J Epidemiol; 37(3):536-46. Epub 2008 Mar 3.

Valsecchi MG, Steliarova-Foucher E (2008). Cancer registration in developing countries: luxury or necessity? Lancet Oncol; 9(2):159-67. Review.

Yang JJ, Ko KP, Cho LY, Shin A, Gwack J, Chang SH, Shin HR, Yoo KY, Kang D, Park SK (2009). The role of TNF genetic variants and the interaction with cigarette smoking for gastric cancer risk: a nested case-control study. BMC Cancer; 9(1):238.

Yim SH, Jung KW, Won YJ, Kong HJ, Shin HR (2008). Comparison of cancer survival by age group for 1997 and for 2002: application of period analysis using the National cancer Incidence Database. J Prev Med Public Health; 41(1):17-22 (Korean)

BOOK CHAPTERS:

Ferlay J, Shin HR (2008) Worldwide Cancer Burden. In: World Cancer Report 2008 (Eds. Boyle P, Levin B), International Agency for Research on Cancer, pp.42-55.

Steliarova-Foucher E, Hung R, Boffetta P (2008). Cancer in children. In: World Cancer Report 2008 (Eds. Boyle P, Levin B), International Agency for Research on Cancer, pp. 482-487.

Steliarova-Foucher E (2008), Cancer in adolescents. In: World Cancer Report 2008 (Eds, Boyle P, Levin B) International Agency for Research on Cancer, pp. 488-493.

Steliarova-Foucher E (2008), Rare cancers. In: World Cancer Report 2008 (Eds, Boyle P, Levin B) International Agency for Research on Cancer 2008, pp. 494-498.

DESCRIPTIVE EPIDEMIOLOGY PRODUCTION GROUP

Head

Dr Maria-Paula Curado

Scientists

Ms Mary Heanue Dr Lydia Voti (until April 2009)

Technical Assistants

Mr Morten Ervik
Ms Isabelle Savage

Clerks

Mr Mathieu Mazuir (except April-July 09) Ms Joannie Tieulent (since July 2009)

Secretaries

Ms Chantal Lambert
Ms Fatiha Louled

Visiting scientists

Ms Marta Guerra Yi (June-August 2008) Dr Nilceana Freitas (April-May 2009) Dr Ana-Maria Sortino-Rachou (February 2008) Ms Sharon Whelan (January-June 2009)

Students

Mr Mohannad Al Nsour (from January 2009) Mr Adrien Bouhot (May-June 2009) Ms Marianna de Camargo Cancella Ms Karima Chaabna (from Jan. 2009) Ms Thais Pontes (March-October 2009)

THE CORE ACTIVITY OF THE DEP GROUP IS TO SUPPORT CANCER REGISTRATION ALL OVER THE WORLD AND TO MONITOR AND PROVIDE CANCER INCIDENCE DATA AS A BASIS FOR ETIOLOGICAL RESEARCH AND CANCER CONTROL POLICIES, WHETHER LOCAL OR INTERNATIONAL. THE INFORMATION ON CANCER INCIDENCE, MORTALITY AND TRENDS OUANTIFIES THE SIZE OF THE BURDEN OF CANCER INCIDENCE, ALLOWING ASSESSMENTS OF CANCER CONTROL ACTIONS TAKEN IN THAT POPULATION. TO DATE, OUR DATABASE COVERS 11% OF THE WORLD POPULATION, I.E. 705 MILLION PEOPLE. RECENTLY, THE NEED TO IMPROVE CANCER INFORMATION DATA IN LOW- AND MEDIUM-RESOURCE COUNTRIES HAS BEEN EMPHASISED, IN ORDER TO PROVIDE RELIABLE CANCER FIGURES TO GOVERNMENTS AND ENABLE THEM TO PROMOTE RESEARCH AND CANCER CONTROL PROGRAMMES IN THEIR COUNTRIES. A CRUCIAL ISSUE IN THESE REGIONS IS THE LACK OF MORTALITY DATA, SO CANCER REGISTRIES ARE OFTEN THE BEST SOURCE FOR CANCER OCCURRENCE DATA. SINCE THE 1970s, IARC HAS SYSTEMATICALLY RECEIVED DATA FROM POPULATION-BASED CANCER REGISTRIES WORLDWIDE, WHICH IS THEN REFINED BASED ON DATA QUALITY INDICATORS FOR EACH CANCER REGISTRY. THE CANREG5 SOFTWARE HAS BEEN ONE OF THE STRATEGIES TO HELP REGISTRIES PRODUCE CONSISTENT ouality data, along with training courses held in Lyon and locally. The DATA RECEIVED ARE SCREENED TO MATCH IARC STANDARDS AND SUBSEQUENTLY ADAPTED TO ENABLE COMPARISONS BETWEEN THE POPULATIONS DISTRIBUTED OVER THE FIVE CONTINENTS.

Cancer Incidence in Five Continents (1) Volume IX

The series on Cancer Incidence in Five Continents is one of the most important databases in the world. It has a long history (since the 1960s) of compiling population-based cancer registries from the five continents and providing comparability data to evaluate the worldwide cancer burden. Its information is used by scientists and health policies to promote research and cancer control. The latest volume is available in two versions, the first web-based (wwwdep.iarc.fr) with chapters describing the methodologies applied to evaluate the data from the cancer registries and their practices. Online analysis was also made available so that users can perform specific analyses as needed via a userfriendly site that also provides links to other related databases. An Editorial Board composed of representatives from around the world (Drs Maria-Paula


Curado, Brazil; Brenda Edwards, USA; Hans Storm, Denmark; Hai Rim Shin, Republic of Korea; as well as DEP/DEA IARC staff) reviewed the data produced by the population-based cancer registries for Volume IX which was then converted into standardized data and disseminated to the scientific community.

This publication is produced on an aggregated 5-year basis; in this case the time of reference was from 1998 to 2002. In order to allow the editors to verify local situations in the areas covered by the cancer registries, a questionnaire about the registry activities was submitted to the contributors to better understand quality, comparability and completeness issues. Contributors were also asked to send data for the years preceding the reference period.

Volume IX has been divided into 7 chapters: introduction, techniques of registration; classification and coding;

histological groups; comparability and quality of data; processing data; age standardisation, and denominators, with narratives and maps. The evaluation criteria used to analyse the data submitted by the cancer registries were based on cancer registration data quality indicators outlined in *Cancer Registration*, *Principles and Methods* (IARC Scientific Publication No. 95) and the Manual for Cancer Registry Personnel, IARC Technical Report No.10 (Chapter 5).

We received data from 406 populations and published cancer incidence data from 300 populations, 225 cancer registries and 60 countries. The number of populations included represents a 38% increase over Volume VIII. The incidence rates and numbers as originally published can be accessed from the electronic version available on the IARC website.



(2) Volumes I-IX

This database is a compilation of the nine already published volumes in the series, containing updated data from cancer registries whose results have been published in at least 3 consecutive volumes in the series. Whenever possible, the years have been re-grouped to correspond to standard consecutive five-year periods, and denominators (person-years at risk) and number of cancer cases have also been updated; as a result some data included in this database may not correspond to those published in the original one. The cancer sites dictionary is identical to that used in the original

database. More options are available to analyse the data (by histological groups and by year of incidence). An Editorial Board (Dr Brenda Edwards, NIH, USA; Dr Max Parkin, Univ. of Oxford, UK; Dr Hai-Rim Shin, Dr Maria-Paula Curado and Mr Jacques Ferlay from IARC) was convened on 29-30 Oct. 2009 to establish the contents and layout of the volume.

EUROPEAN CANCER ATLAS

A meeting of European experts took place at IARC in October 2008 to review the 1993-1997 European Cancer Atlas prior to publication and to submit data for the 1998-2002 atlas. Mortality data was collected at sub-national level (NUTS III) from 34 countries, and world age-adjusted rates for 25 of the most common cancers (Figure 1) calculated for presentation in maps in order to examine the geographic pattern of cancer in Europe. In examining the recently published atlas, distinct geographical groupings are evident; map production at sub national level removes international borders to highlight the international problem cancer is. Processing is underway thanks to DG Sanco Direct funding, and publication is expected in 2010.

FUND FOR CANCER REGISTRATION

Following two Working Group meetings on (1) Data production in Low- and Medium-Resource Countries and (2) Cancer Registration in Africa, Asia and Latin America, Improving Data Quality, held at IARC in July and December 2007 respectively, the Agency was advised to set up a Fund for Cancer Registration to support seven African cancer registries in the Republic of Guinea (Conakry), Mali (Bamako), Mozambique (Beira), Nigeria (Ibadan and Maiduguri) and Zimbabwe (Harare). The sum of US\$10 000 was attributed to each of them, payable in four instalments of US\$2500 respectively (one in 2008, two in 2009 and a last one

International Classification of Diseases (ICD)

The 11th revision of ICD was officially launched at the WHO Collaborating Centres meeting in Trieste, in April 2008. IARC has agreed to review ICD-10 and make recommendations for the

neoplasms chapter of the latest revision of ICD in order to bring it into line with ICDO, the IARC "Blue Book" series, TNM and SNOMED under the chair of Dr Maxwell Parkin in collaboration with the IACR

The ICD (International Statistical Classification of Diseases and Related Health Problems) provides codes to classify diseases and a wide variety of signs, symptoms, abnormal findings, complaints, social circumstances and external causes of injury or disease. ICD is used worldwide for morbidity and mortality statistics, reimbursement systems and automated decision support in medicine. This system is designed to promote international comparability in the collection, processing, classification and presentation of these statistics. The ICD is a core classification of the WHO Family of International Classifications (WHO-FIC).

CANREG SOFTWARE

During the biennium, new or modified versions of the CanReg4 software have been developed and installed in Africa (Algeria, Botswana, Mozambique, Nigeria, Yemen), Latin America (Argentina, Grenada, Nicaragua), Asia (Iraq, Syria), Europe (Cyprus, France) and Oceania (Australia, New Caledonia). Staff were trained during the IARC Annual Summer School in Cancer Epidemiology held in Lyon, as well as in regional courses in Colombia, Australia, Syria, Nigeria, Peru, Turkey and China.

CanReg5

A 5th version of the software is currently preparation as open-source software. The program was designed based on the outcome of a survey held among all members of IACR. The biggest changes from previous versions are that it has stronger multi-user network support, it can run under all major operating systems, and it has a more powerful database engine and a more modern graphical user interface. Implementation started at IARC in March 2008 (Morten Ervik). The first closed beta version was released in January 2009 with cancer registries from Cyprus, Turkey, Jordan, Egypt, France and Italy participating in the testing.

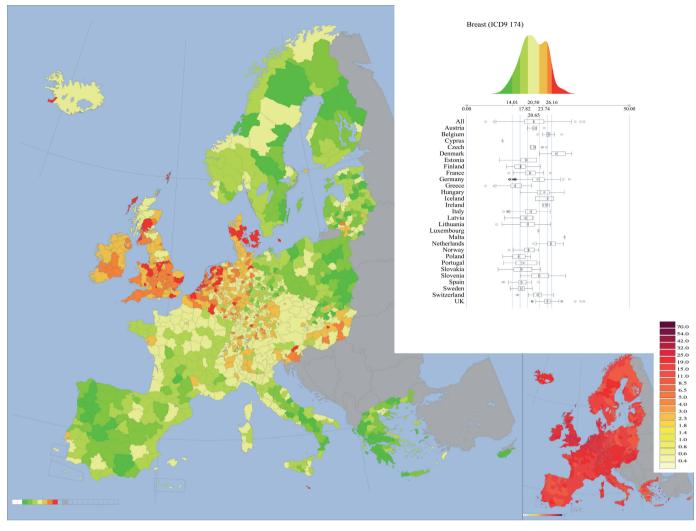


Figure 1. Sample page from European Cancer Atlas showing Female Breast Cancer



Sample screen from CanReg5

A workshop on CanReg5 was held in Istanbul in June 2009, with participants from the MECC countries, and another one in Beijing in September 2009.

IACR/ENCR

The Group provides the facilities for the administration and secretariat of the International Association of Cancer Registries (IACR) and the European Network of Cancer Registries (ENCR).

IACR (International Association of Cancer Registries)

Since 1973, IARC has supported the activities of the non-governmental International Association of Cancer Registries (IACR) by hosting its secretariat. During 2008–09, the role of IACR Executive Secretary has been assumed by Maria-Paula Curado, with technical assistance provided by Isabelle Savage. This team is responsible

for coordinating the activities of the Association and for promoting exchange of information between over 600 members all over the world. During the biennium, the IACR Secretariat helped to raise funds and organised two Annual Scientific Meetings—in Sydney (18-20 November 2008) and in New Orleans (3-5 June 2009)—and the Executive Board Meetings held on 16-17 November 2008 and 1 June 2009. Other activities included maintenance of the IACR website at http://www.iacr.com.fr/, the publication of the IACR Newsletter, communication with associated journals, management of membership (applications, fees and data-base) and IACR fellowships, and grant applications. IACR collaborated with IARC in several projects, namely Volume IX of Cancer Incidence in Five Continents, and the development of CanReg,.

ENCR (European Network of Cancer Registries)

ENCR was established in 1989 to improve quality, comparability and availability of cancer incidence data across Europe. It was originally funded by the European Commission until 2003; its activities were partially supported by the French Cancéropôle (CLARA) until 2008.

Further funds are being identified to allow continuous support to the Network, which is the provider of cancer incidence data in Europe.

IARC hosts the Secretariat of ENCR, which is the executive body of the Network. The Scientific Coordinator was Lydia Voti (until December 2008) and Eva Steliarova-Foucher (since then). The decisions are being made by the ENCR Steering Committee (SC), currently composed of Freddie Bray (Cancer Registry of Norway, Oslo), Anna Gavin (Dept of Epidemiology and Public Health, Northern Ireland), Jean-Michel Lutz (National Institute for Cancer Epidemiology and Registration - NICER, Zurich, Switzerland), Stefano Rosso (Piedmont Cancer Registry, Turin, Italy), Sabine Siesling (Comprehensive Cancer Centre North East - IKNO, Groningen, The Netherlands), Emanuele Crocetti (Tuscany Tumour Registry and GRELL representative), Risto Sankila (Finnish Cancer Registry and representative from the Nordic Cancer Registries Association), Max Parkin (Chairman and representative of IACR) and Maria-Paula Curado (IARC representative). The SC usually meets twice a year.

Over the period 2008–09, much effort has been devoted to identifying new funding sources, and partial success has been achieved with the IARC-coordinated application for the EUROCOURSE project (see below). Further funds to finance ENCR core activities are being sought.

Other activities included collection of cancer data to update the EUROCIM European database after the year 1997; development of DEPedits software for verification of cancer registries data and at IARC, organisation of a structured review of the Munster Cancer Registry, reviewing several research proposals using EUROCIM data and other output from ENCR. Further details may be found on the dedicated ENCR website http://www.encr.com.fr/ENCR.htm.

Steering Committee meetings were held at IARC on 5 March 2008, 12–13 May 2008, 2–3 Sept. 2008, 6–7 April 2009, and in Turin (Italy) on 6 Nov. 2009. A joint ENCR/ECO/EUROCOURSE meeting was also held in Lyon on 13 January 2009, as well as the first meetings of the EUROCOURSE Steering and Executive Boards (7-8 April 2009)





EUROCOURSE

A grant application (EUROCOURSE) was submitted by the ENCR to the European Commission through its FP7/ERA-net Programme (Work Package on Cancer Incidence and Trends in Europe). The EUROCOURSE project, driven by cancer registries and their supporting bodies, will tackle fragmentation in the funding and usage of cancer registries in Europe. It will do so by exploring ways to link and integrate national/regional programmes aimed at supporting cancer registries and research carried out using registry data. At the same time, EUROCOURSE is seeking to optimise the use of cancer registration data to improve cancer control and the strengthening of populationbased cancer research in Europe. This 3-year project started in April 2009 (http://www.eurocourse.org/).

Intended to be the coordinator of the project, IARC has eventually become an important sub-contractor of the two partners in the key work packages. This change of the role reflected the specific conditions of participation in ERAnet.

Within EUROCOURSE, IARC assumes the strategic role of collection, processing, quality control and dissemination of European cancer data. Other support to EUROCOURSE involves survey of registries status and practices, establishment of a teaching course,

organisation of large-scale meeting and management of the project. Some of the above activities are supported by other sources.

Training courses

(1) IARC Summer School in Cancer Epidemiology

As in previous years, our Group actively participated in the cancer registration modules of the 2008 and 2009 IARC Summer Schools, providing the course coordinator (Mary Heanue), faculty members and training in cancer registration basic principles, methods in data collection, quality control measures, CanReg software data entry, checks and practical exercises (See the section on IARC Education and Training).

(2) IARC courses on introduction to cancer registration and its application to cancer epidemiology

Courses were held in Goyang, Korea on 22–25 September 2008, in collaboration with the National Cancer Center, and on 14–18 September 2009 in Beijing, People's Republic of China, in collaboration with the Cancer Institute Hospital and the Chinese Academy of Medical Sciences (CIHCAMS). The localised nature of these courses allows for more in-depth training and a focus on methods.

(3) Other courses

Presentations were also given by Group staff at the following courses: University of Goiania (Brazil) Summer Course on Cancer Epidemiology (7-15 March and 11-22 Aug. 2008); Workshop on Cancer Registration and Epidemiology (6-10 April 2009 in Abuja, Nigeria); Workshop to enhance collaboration with PAHO in the field of cancer registration in Latin America (23-24 April 2009 in Quito, Ecuador); University of Michigan at Ann Arbor Summer Course (22-24 July 2008); MECC Cancer Registries Meetings (3-4 Nov. 2008 in Larnaca, Cyprus and 8-13 June 2009 in Istanbul, Turkey) and at the IARC/PAHO/MOH Regional Meeting of Cancer Registries and Cancer Managers on Improving Cancer Information in Latin America and the Caribbean (13-16 Oct. 2009, in Brasilia).

MEETING ATTENDANCE

The following international events were attended by DEP staff: Michigan Symposium on Cancer in Africa (8–11 Jan. 2008, Ann Arbor, MI, USA); ICD Topical Advisory Group and Revision Steering Committee Meeting (WHO, Geneva, 10–11 April 2008); GRELL Annual Meetings (30 April–2 May 2008 in Parma, Italy and 19–21 May 2009 in Lugano, Switzerland); IACR Annual

Conferences (Sydney, 14-17 Nov. 2008 and New Orleans, LA, USA on 1-7 June 2009); Meeting on National Cancer Control Programmes (Geneva, 2-4 July 2008); Editorial Board Meeting for the revision of the IARC Scientific Publication "Cancer Registration, Principles and Methods" (Oxford, UK, 20-21 Oct. 2008); 5th National Arab-American Health Conference and Symposium on Cancer in Africa (Ann Arbor, MI, USA, 8-10 Nov. 2008); International Congress on Head and Neck Cancer (Fortaleza, Brazil, 2-9 Sept. 2009) and the 3rd International Cancer Control Congress (Cernobbio, Italy, 8-11 Nov. 2009).

REVIEW OF CANCER REGISTRATION IN THE WORLD

The activities of the following cancer registries were reviewed by the Group Head: Antiqua (31 March-1 April 2008); Grenada (2-3 April 2008); Barbados (3-4 April 2008); Banjul, The Gambia (16-21 June 2008); Gezira and Khartoum, Sudan (5-10 July 2009) and Tirana, Albania (17-19 Nov. 2009). Meetings of the Italian/Libyan registries (31 Oct.-2 Nov. 2008, Benghazi, Libya), Oncological Registries (4 July, Porto), "Organizing a Local Cancer Registry" (5 April 2008, Chania, Crete) and the MOH/INCA Working Group on Population-Based Cancer Registries (6-9 Oct. 2008, Brasilia) were also attended.

COLLABORATIONS

(1) IAEA/PACT

As a follow-up to its collaboration with the International Atomic Energy Agency PACT Programme in developing countries to introduce, expand and improve their cancer care capacity by integrating radiotherapy into comprehensive cancer control programmes, IARC participated in imPACT missions to Sri Lanka (Kandy, Galle and Colombo, 14–18 Jan. 2008), Chisinau, Moldova (8–10 April 2008), Sana'a, Yemen (23–26 June 2008), and Mongolia (12–15 Oct. 2009), and in the development of national cancer control plans in these countries.

(2) PATH

The Program for Appropriate Technology in Health (Seattle, WA, USA) has launched screening and vaccination programmes

in various low-resource countries, and in order to assess the effectiveness of their on-going cervical cancer vaccination programmes in Uganda, Peru and Vietnam, they decided to devote funds to cancer registration in these countries. The DEP Group was asked to submit a grant proposal along these lines, and the related funds were received for site visits in the three countries to evaluate cancer registry capacity for cervical cancer as a first step (4-8 Feb. 2008 in Kampala, Uganda; 24-28 March 2008 in Lima and Trujillo, Peru and 20-22 May 2008 in Hanoi, Vietnam). Then, workshops on cancer registration and HPV vaccine were organized on 10-11 Feb. (Kampala), 19-21 May (Lima) and

26-27 May 2009 (Hanoi).

(2) Low- and Medium- Resource Countries in Latin America

DEP has begun a collaboration with the Pan-American Health Organization (PAHO; Washington, DC, USA) to enhance cancer registration in low- and medium-resource countries in Latin America. A preliminary meeting was held in Quito on 23–24 April 2009, and a Regional Meeting on "Improving Cancer Information in Latin America and the Caribbean" took place in Brasilia, 13–16 Oct. 2009.

The DEP Group is grateful to the following for their collaboration in its projects:

Albania: Nurije Çaushi; Austria: Barbara Leitner; Argentina: Eduardo Laura; Austria: Dan Malin, Eduardo Rosenblatt, Massoud Samiei, Nadine Zielonke; Belgium: Marc Arbyn, Leila Bellamammer, Carole Equeter, Anne Kongs; Bulgaria: Finka Denkova; Croatia: T Coric; Cyprus: Eleni Kyriacou; Czech Republic: Magdalena Poppova; Denmark: Dorte Hansen Thrige, Jesper Munk Marcussen, Hans Storm; Estonia: Gleb Dennisov, Matti Rahu; Finland: Ahti Anttila, Timo Hakulinen, Helena Korpi, Nea Malila, Eero Pukkala, Risto Sankila; France: Pascale Grosclaude, Eric Jougla, Gerard Pavillon, Gregoire Rey; Germany: Hermann Brenner, Thomas Graf; Greece: Kostas Voulgaris; Guinea: Ibrahim Kabba, Moussa Koulibaly; Hungary: Ferenc Kamaras; Iceland: Olof Gardarsdottir, Omar Hardarson, Laufey Tryggvadottir; Ireland: Harry Comber, Joseph Keating, Sandra Tobin; Italy: Silvia Bruzzone, Emanuele Crocetti, Alberto d'Onofrio, Sara Gandini, Carlo La Vecchia, Antonio Ponti, Stefano Rosso, Roberto Zanetti; Latvia: Janis Misins, Sniedze Karlsone; Lithuania: Liuda Kasparaviciene; Luxembourg: Elodie Cayotte, Sabine Gagel, Guy Weber; Macedonia: Biljana Stefanovska; Mali: Siné Bayo; Malta: Kathleen England; Mozambique: Josefo Ferro; Helder Rassolo; Netherlands: Jan-Willem Coebergh, Esther de Vries, Peter Harteloh, Jan Kardaun; Sabine Siesling, Corina van der Hurk; Niger: Hassan Nouhou; Nigeria: M.I.A. Khalil, Olufemi Ogunbiyi; Norway: Freddie Bray, Grethe Westby; Poland: Lucyna Nowak, Witold Zatonski; Portugal: Jaime Bothelo; Romania: Anca Coricovac, Ioana Pertache; Russia: David Zaridze; Serbia: Snezana Zivkovic; Slovakia: Monika Dudova, Ivan Plesko; Slovenia: Maja Primic-Zakelj, Jozica Selb; Spain: Luis de Andrés Ramos, Isabel Izarzugaza; Sweden: Shiva Ayoubi, C Bjorkenstam, Joakim Dillner, Lars Egevad, Lars Age Johansson, Mats Lambe, Nils Wilking; Switzerland: Christoph Junker, Jean-Michel Lutz, Doris MaFat, Pierre Pury, Robert Jakob; United Kingdom: Frank Dixon, Gillian Fegan, Anna Gavin, Myer Glickman, Henrik Møller, Naomi O'Neill, Max Parkin, Mike Quinn, Chris Robertson, Claire Watson; USA: Brenda Edwards, April Fritz, BrankaLegetic, Joe Harford, Christina Smith, Vivien Tsu, Tongzhang Zheng; Zimbabwe: Margaret Borok, Eric Chokunonga

Financial support from the following bodies is gratefully acknowledged:

Canceropôle Lyon, Auvergne, Rhône-Alpes (CLARA)
Centers for Disease Control and Prevention, USA (CDC)
European Commission (DG-SANCO)
International Atomic Energy Agency (PACT)
Programme for Appropriate Technology in Health (PATH)
National Cancer Institute, USA (NCI)

PUBLICATIONS

Berthiller J, Lee YC, Boffetta P, Wei Q, Sturgis EM, Greenland S, Morgenstern H, Zhang ZF, Lazarus P, Muscat J, Chen C, Schwartz SM, Eluf Neto J, Wünsch Filho V, Koifman S, Curado MP, Matos E, Fernandez L, Menezes A, Daudt AW, Ferro G, Brennan P, Hashibe M. Marijuana smoking and the risk of head and neck cancer: pooled analysis in the INHANCE consortium (2009) Cancer Epidemiol Biomarkers Prev; 18(5):1544-51. PubMed PMID: 19423532.

Chatenoud L, Bertuccio P, Bosetti C, Levi F, Curado MP, Malvezzi M. Negri E, La Vecchia C. Trends in Cancer Mortality in Brazil, 1980-2004 (2009) European J Cancer Prev (in press)

Curado MP, Ervik M, Shin HR, Ferlay J, Yim SH, Kong HJ, Parkin DM, Pisani P, Pitaksaringkarn K, Dhal S (2008) CanReg4 Manual, IARC, Lyon, France.

Curado MP, Hashibe M. Recent changes in the epidemiology of head and neck cancer (2009) Curr Opin Oncol;21(3):194-200. Rev. Pub Med PMID: 19363341.

Curado MP, Voti L, Sortino-Rachou AM. Cancer registration data and quality indicators in low and middle income countries: their interpretation and potential use for the improvement of cancer care (2009) Cancer Causes Control;20(5):751-6. PubMed PMID: 19112603

Da Cruz AD, de Melo e Silva D, da Silva CC, Nelson RJ, Ribeiro LM, Pedrosa ER, Jayme JC, Curado MP. Microsatellite mutations in the offspring of irradiated parents 19 years after the Cesium-137 accident (2008) Mutat Res; 652: 175. PubMed PMID: 18346932.

de Camargo Cancela M, Voti L, Guerra-Yi M, Chapuis F, Mazuir M, Curado MP. Oral cavity cancer in developed and developing countries: Population-based incidence (2009) Head & Neck; Jul 30 [Epub ahead of print]

Ferlay J, Shin HR, Curado MP (2008) Worldwide Cancer Burden. In: World Cancer Report 2008 (Eds. Boyle P, Levin B), International Agency for Research on Cancer, pp.42-55.

Freitas Junior R, Freitas NM, Curado MP, Martins E, Moreira MA, Silva CM. Variations in breast cancer incidence per decade of life (Goiania, GO, Brazil): 16-year analysis (2008) Cancer Causes Control;19(7):681-7. PubMed PMID: 18283544.

Hashibe M, Brennan P, Chuang SC, Boccia S, Castellsague X, Chen C, Curado MP, Dal Maso L, Daudt AW, Fabianova E, Fernandez L, Wünsch-Filho V, Franceschi S, Hayes RB, Herrero R, Kelsey K, Koifman S, La Vecchia C, Lazarus P, Levi F, Lence JJ, Mates D, Matos E, Menezes A, McClean MD, Muscat J, Eluf-Neto J, Olshan AF, Purdue M, Rudnai P, Schwartz SM, Smith E, Sturgis EM, Szeszenia-Dabrowska N,Talamini R, Wei Q, Winn

DM, Shangina O, Pilarska A, Zhang ZF, Ferro G, Berthiller J, Boffetta P. Interaction between tobacco and alcohol use and the risk of head and neck cancer: pooled analysis in the International Head and Neck Cancer Epidemiol Consortium (2009) Cancer Epidemiol Biomarkers Prev;18 (2):541-50. PubMed PMID: 19190158.

Lee YC, Boffetta P, Sturgis EM, Wi Q, Zhang ZF, Muscat J, Lazarus P, Matos E., Hayes RB, Winn DM, Zaridze D. Wunsch-Filho V, Eluf-Neto J., Koifman S, Mates D, Curado MP, Menezes A, Fernandez L, Daudt AW, Szeszenia-Dabrowska N, Fabianova E, Rudnai P, Ferro G, Berthiller J, Brennan P, Hashibe M. Involuntary smoking and head and neck cancer: pooled analysis in the International Head and Neck Cancer Epidemiol. Consortium (INHANCE) (2008) Cancer Epidemiol Biomarkers Prev; 8:1974-81. PubMed PMID: 18708387.

Martins E, Curado MP, Freitas NM, de Oliveira JC, Freitas R Jr. Increase in cervical adenocarcinoma rate in Goiania, GO, Brazil (2009) Int J Gynecol Cancer;19 (4):694-8. PubMed PMID: 19509573.

Martins E, Freitas-Junior R, Curado MP, Freitas NM, De Oliveira JC, Silva CM. Temporal evolution of breast cancer stages in a population-based cancer registry in the Brazilian central region (2009) Rev Bras Ginecol Obstet;31(5):219-23. Portuguese. PubMed PMID: 19669028.

Moore MA, Shin HR, Curado MP, Sobue T. Establishment of an Asian Cancer Registry Network - problems and perspectives (2008). Asian Pac J Cancer Prev; 9(4):815-32. PubMed PMID: 19256782.

Negri E, Boffetta P, Berthiller J, Castellsague X, Curado MP, Dal Masa L, Daudt AW, Fabianova E, Fernandez L, Wünsch-Filho V, Franceschi S, Hayes RB, Herrero R, Koifman S, Lazarus P, Lence JJ, Levi F, Mates D, Matos E, Menezes A, Muscat J, Eluf-Neto J, Olshan AF, Rudnai P, Shanghina O, Sturgis EM, Szeszenia-Dabrowska N, Talamini R, Wei Q, Winn DM, Zaridze D, Lissowska J, Zhang ZF, Ferro G, Brennan P, La Vecchia C, Hashibe M. Family history of cancer: pooled analysis in the International Head and Neck Cancer Epidemiol. (INHANCE) Consortium (2009) Int J Cancer; 124(2):394-401. PubMed PMID: 18814262

Parkin DM, Almonte M, Bruni L, Clifford G, Curado MP, Pineros M. Burden and trends of type-specific human papilloma-virus infections and related diseases in the Latin America and Caribbean Region (2008). Vaccine;26S:L1-L15. Review. PubMed PMID: 18945399.

Petridou ET, Pourtsidis A, Dessypris N, Katsiardanis K, Baka M, Moschovi M, Polychronopoulou S, Koliouskas D, Sidi V, Athanasiadou-Piperopoulou F, Kalmanti M, Belechri M, La Vecchia C, Curado MP, Skalkidis I. Childhood leukaemias and lymphomas in Greece (1996-2006): a nationwide registration study (2008) Arch Dis Child ;93(12) :1027-32. PubMed PMID: 18676433.

Pontes T, Curado M.-P. The burden of cancer in adolescents and young adults worldwide (2009) Tumori (in press)

Purdue MP, Hashibe M, Berthiller J, La Vecchia C, Dal Maso L, Herrero R, Franceschi S, Castesague X, Wei Q, Sturgis EM, Morgenstern H, Zhang ZF, Levi F, Talamini R, Smith E, Muscat J, Lazarus P, Schwartz SM, Chen C, Neto JE, Wünsch-Filho V, Zaridze D, Koifman S, Curado MP, Benhamou S, Matos E, Szezenia-Dabrowska N, Olshan AF, Lence J. Menezes A, Daudt AW, Mates IN, Pilarska A, Fabianova E, Rudnai P, Winn D, Ferro G, Brennan P, Boffetta P, Hayes RB. Type of alcoholic beverage and risk of head and neck cancer — a pooled analysis within the INHANCE Consortium (2009) Am J Epidemiol;169(2):132-42. PubMed PMID: 19064644.

Silva AM, Vilanova-Costa CA, Freires de Oliveira S, Curado MP, Divino da Cruz A. Retraction: WITHDRAWN: Human papillomavirus detection and geno-typing in squamous cell carcinomas of the larynx (2009) J Virol Methods;157 (2):231. PubMed PMID: 18662722.

Sortino-Rachou AM, Cancela Mde C, Voti L, Curado MP. Primary oral melanoma: population-based incidence (2009) Oral Oncol;45(3):254-8. PubMed PMID: 18675580.

Szymanska K, Levi J, Menezes A, Wünsch-Filho V, Eluf-Neto J, Koifman S et al. TP53 and EGFR mutations in combination with lifestyle risk factors in tumours of the upper aerodigestive tract from South America (2009) Carcinogenesis (in press)Hashibe M, McKay JD, Curado MP, Oliveira JC, Koifman S, Koifman R, Zaridze D, Shangina O, Wünsch-Filho V, Eluf-Neto J, Levi JE, Matos E, Lagiou P, Lagiou A, Benhamou S, Bouchardy C, Szeszenia-Dabrowska N, Menezes A, Dall'Agnol MM, Merletti F, Richiardi L, Fernandez L, Lence J, Talamini R, Barzan L, Mates D, Mates IN, Kjaerheim K, Macfarlane GJ, Macfarlane TV, Simonato L, Canova C, Holcátová I, Agudo A, Castellsagué X, Lowry R, Janout V, Kollarova H, Conway DI, McKinney PA, Znaor A, Fabianova E, Bencko V, Lissowska J, Chabrier A, Hung RJ, Gaborieau V, Boffetta P, Brennan P. Multiple ADH genes are associated with upper aerodigestive cancers (2008) Nat Genet; 40(6):707-9. PubMed PMID: 18500343.



IARC Monographs

Head

Dr Vincent Cogliano

Scientists

Dr Robert Baan
Dr Lamia Benbrahim-Tallaa
Dr Véronique Bouvard
Dr Fatiha El Ghissassi
Dr Crystal Freeman
Dr Yann Grosse
Ms Neela Guha
Dr Béatrice Secretan
Dr Kurt Straif

Editor

Laurent Galichet

Technical Assistants

Sandrine Égraz Ms Anne-Sophie Hameau Ms Dorothy Russell

Secretary

Helene Lorenzen-Augros

Website: http://monographs.iarc.fr/

The first step in cancer prevention is to identify the causes of human cancer. The *IARC Monographs* are a series of scientific reviews that identify environmental factors that can increase the risk of cancer in humans.

Each Monograph includes a critical review of the pertinent scientific studies on a known or suspected carcinogen, followed by an evaluation of the overall weight of the evidence that the agent can alter the risk of cancer in humans. It is written by an international, interdisciplinary Working Group of expert scientists. Since 1971, Monographs have been developed for more than 900 agents, 400 of which have been identified as carcinogenic, probably carcinogenic, or possibly carcinogenic to humans. These include chemicals, complex mixtures, occupational exposures, physical agents, biological agents, and personal habits and household exposures.

The IARC Monographs are a worldwide endeavour that has involved more than 1200 scientists from 53 countries. The Monographs are unique in that the critical reviews and evaluations are developed by experts who conducted the original research.

National and international health agencies use the Monographs as a source of scientific information on known or suspected carcinogens and as scientific support for their actions to prevent exposure to these agents. Individuals, too, use the information and conclusions from the Monographs to make better choices that reduce their exposure to potential carcinogens and their risk of developing cancer. In this way, the IARC Monographs contribute to cancer prevention and the improvement of public health. The 2008-2009 biennium saw the publication of Volume 97 of the

Monographs, 1,3-Butadiene, Ethylene Oxide, and Vinyl Halides (Vinyl Fluoride, Vinyl Chloride and Vinyl Bromide).

UPDATING THE ASSESSMENTS OF HUMAN CARCINOGENS

The programme's principal activity during the 2008–2009 biennium has been a special review of known human carcinogens, which will be published as Volume 100 of the *IARC Monographs*. This volume is updating IARC's assessments of the more than 100 agents that had been classified as *carcinogenic to humans* (Group 1) in Volumes 1–99. This volume is being developed in six parts that span the diversity of carcinogenic agents:

- A. Pharmaceuticals (Oct 2008)
- B. Biological Agents (Feb 2009)
- C. Metals, Arsenic, Dusts and Fibres (Mar 2009)
- D. Radiation (June 2009)
- E. Personal Habits and Household Exposures (Sept 2009)
- F. Chemical Agents and Related Occupations (Oct 2009)

Volume 100 has shown that there is stronger evidence of carcinogenicity for most of these agents, identified some new human carcinogens (Table 1) and extended earlier findings to include additional target sites. For example, estrogen-only menopausal therapy is now causally associated with ovarian cancer, asbestos is also causally associated with ovarian cancer, hepatitis C virus with non-Hodgkin lymphoma, formaldehyde with leukaemia, ultraviolet-emitting tanning devices with ocular melanoma,

Table 1. Human carcinogens that were newly identified in Volume 100

Pharmaceuticals

- Aristolochic acid
- Etoposide
- Phenacetin

Biological Agents

- Kaposi sarcoma herpes virus
- Clonorchis sinensis

Dusts

- Leather dust

Radiation

- Ultraviolet radiation (including UVA, UVB, UVC)
- Ultraviolet-emitting tanning devices

Personal Habits and Household Exposures

- Acetaldehyde associated with alcohol consumption

Chemical Agents

- 3,3',4,4',5-Pentachlorobiphenyl (PCB-126)
- 2,3,4,7,8-Pentachlorodibenzofuran

welding with ocular melanoma, and parental smoking with hepatoblastoma in the smokers' children, among many other similar findings.

Volume 100 is highlighting the contribution of mechanistic information to the identification of carcinogenic agents. Some examples:

Aristolochic acid: within 6 years after plants of the genus *Aristolochia* were classified as carcinogenic, mechanistic studies were able to attribute this risk to aristolochic acid, which could lead to a practical means of testing herbal preparations for this cancer hazard.

Formaldehyde: Within 5 years after the previous *Monograph* on formaldehyde, mechanistic studies have replaced previous assertions of biological implausibility with new evidence that formaldehyde can cause blood-cell abnormalities that are consistent with leukaemia development.

Alcohol consumption: Genetic epidemiology studies provided evidence that alcohol consumption poses particularly high risks of oesophageal and other cancers based on a genetic polymorphism of metabolic activity that occurs in a large proportion of people of eastern

Asian origin.

In addition, epidemiological studies recently confirmed the carcinogenicity of 2.3.7.8-tetrachlorodibenzo-paradioxin, which was classified in 1997 as carcinogenic to humans based on mechanistic information. This shows that mechanistic studies can provide robust evidence of carcinogenicity without waiting for the observation of tumours in exposed humans.

Volume 100 continues the international character of the *Monographs*. The experts who participated in its development numbered 160 scientists from 28 countries (Table 2). More importantly, these *Monographs* addressed several carcinogenic hazards that disproportionately affect developing countries. Some examples:

Hepatitis B and C viruses: these infect a half-billion people, mostly in Asia and Africa, and lead to high rates of liver cancer in these areas.

Aflatoxins: these fungal toxins are prevalent in humid tropical areas and cause liver cancer, particularly in people infected with hepatitis B virus.

Parasitic infections: Schistosoma

haematobium, endemic in Africa and the eastern Mediterranean region, causes urinary bladder cancer; some liver flukes endemic in southeastern Asia cause cholangiocarcinoma.

Areca nut: chewed by 600 million people in southeastern Asia, especially India, and responsible for high incidences of cancers of the oral cavity and oesophagus in those areas.

Smokeless tobacco: used by hundreds of millions of people in southeastern Asia and responsible for cancers of the oral cavity, oesophagus, and pancreas.

Household use of coal: use of solid fuels for cooking and heating is highly prevalent in many developing countries and causes high rates of lung cancer, including in nonsmokers.

Table 2. Country of affiliation of the experts for Volume 100

Australia	5
Belgium	1
Brazil	1
Canada	7
China	2
Costa Rica	1
Czech Republic	1
Denmark	4
Finland	7
France	7
Germany	10
India	3
Iran	1
Italy	5
Japan	5
Mexico	1
Netherlands	1
New Zealand	1
Norway	2
Portugal	1
Republic of Korea	2
Russian Federation	1
South Africa	1
Spain	3
Sweden	2
Thailand	1
United Kingdom	13
USA	71
Total	160

In the future, cancer assessments will increasingly rely on molecular epidemiology and on information about mechanisms of carcinogenesis. To this end, Volume 100 is summarising currently available information on the multiple mechanisms of carcinogenesis for the agents known to cause cancer in humans. This will provide insight into how other agents might cause cancer in humans and will be particularly useful in future assessments of new and untested chemicals, for which 2-year bioassays and epidemiological studies of cancer are unlikely to be available. The Monographs developed for Volume 100 will provide information that will be synthesised in two future IARC Scientific Publications: Tumour Concordance between Animals and Humans and Mechanisms Involved in Human Carcinogenesis. These scientific publications will be initiated during the 2010-2011 biennium, after the results of Volume 100 have been published.

PRIORITIES FOR FUTURE IARC MONOGRAPHS

In June 2008 IARC convened an Advisory Group to identify high priorities for new IARC Monographs during the next 5 years. Before the Advisory Group met, IARC solicited nominations from the scientific community and the general public via the Internet. Seeking such input is meant to ensure that new Monographs reflect current research and public health priorities. Most of the Advisory Group's recommendations (Table 3) are new topics that have never before been reviewed by IARC or by other public health agencies. This indicates a high level of interest in the continued work of the IARC Monographs to provide authoritative evaluations of new or previously established cancer hazards.

In addition, other topics will be scheduled as significant new scientific information becomes available or as national health agencies identify an urgent public health need. Some additional topics (Table 3) have already arisen from discussions during the expert meetings for Volume 100.

Table 3. High priorities for future IARC Monographs

Most pressing priorities from the Advisory Group

*Radiofrequency electromagnetic fields and radar (includes mobile telephones)

Motor vehicle emissions (includes diesel, gasoline, biofuel exhausts)

*Polyomaviruses (SV40, BK, JC, Merkel cell virus)

Asphalt/bitumen

Acrylamide, furan

Other high priorities from the Advisory Group

Acetaldehyde

*Carbon-based nanoparticles

*Crystalline fibres other than asbestos

*Growth hormone

*Iron and iron oxides

*Malaria

Nucleoside-analogue antiviral drugs

*Outdoor air pollution (includes sulfur oxides, nitrogen oxides, ozone, dusts)

*Perfluorooctanoic acid (PFOA) and other perfluorinated compounds

*Sedentary work

*Statins

*Stress

Testosterone and other androgenic steroids

*Ultrafine particles

Welding

Some agents recently tested in experimental animals

Additional high priorities arising from Volume 100

Benzene

Nickel metal

Polyhalogenated dibenzo-para-dioxins, dibenzofurans, and biphenyls

*Never before reviewed by IARC



PUBLICATIONS

Baan R, Grosse Y, Straif K, Secretan B, El Ghissassi F, Bouvard V, Benbrahim-Tallaa L, Guha N, Freeman C, Galichet L, Cogliano V, on behalf of the WHO International Agency for Research on Cancer Monograph Working Group. A review of human carcinogens – Part F: Chemical agents and related occupations. Lancet Oncol. 2009; 10: 1143-1144 (in press)

Baan R, Straif K, Grosse Y, Secretan B, El Ghissassi F, Bouvard V, Benbrahim-Tallaa L, Cogliano V., on behalf of the WHO International Agency for Research on Cancer Monograph Working Group. Carcinogenicity of some aromatic amines, organic dyes, and related exposures. Lancet Oncology 2008; 9: 322-323

Benbrahim-Tallaa L, Siddeek B, Bozec A, Tronchon V, Florin A, Friry C, Tabone E, Mauduit C, Benahmed M. Alterations of Sertoli cell activity in the long-term testicular germ cell death process induced by fetal androgen disruption J. Endocrinol. 2008; 196:21-31.

Benbrahim-Tallaa L, Waalkes MP. Inorganic arsenic and prostate cancer. Environ. Health Perspect. 2008; 116: 158-164

Boffetta P, Hecht S, Gray N, Gupta P, Straif K. Smokeless tobacco and cancer. Lancet Oncol. 2008: 9: 667-675

Bouvard V, Baan R, Straif K, Grosse Y, Secretan B, El Ghissassi F, Benbrahim-Tallaa L, Guha N, Freeman C, Galichet L, Cogliano V, on behalf of the WHO International Agency for Research on Cancer Monograph Working Group. A review of human carcinogens – Part B: biological agents. Lancet Oncol. 2009; 10: 321-322

Burns DM, Dybing E, Gray N, Hecht S, Anderson C, Sanner T, O'Connor R, Djordjevic M, Dresler C, Hainaut P, Jarvis M., Opperhuizen A, Straif K. Mandated lowering of toxicants in cigarette smoke: a description of the World Health Organization TobReg proposal. Tobacco Control 2008; 17: 132-141

Cogliano VJ. Identifying tumour sites in the IARC Monographs. Occup. Environ. Med. 2009; 66: 496 (letter)

Cogliano VJ. Identifying carcinogenic agents in the workplace and environment. Lancet Oncol. (Invited commentary) (in press)

Cogliano VJ, Baan RA, Straif K, Grosse Y, Secretan MB, El Ghissassi F. The IARC monographs' Approach to Characterizing Evidence. In: Wiedemann PM & Schütz H. eds. The Role of Evidence in Risk Characterization. Weinheim, Wiley-VCH, 2008, pp. 101-109

Cogliano V, Baan R, Straif K, Grosse Y, Secretan B, El Ghissassi F, Bouvard V, Benbrahim-Tallaa L, Guha N. Future priorities for IARC Monographs. Lancet Oncol. 2008; 9: 708

Cogliano VJ, Baan RA, Straif K, Grosse Y, Secretan B, El Ghissassi F. Use of mechanistic data in IARC evaluations. Environ. Mol. Mutagen. 2008; 49: 100-1009

Cordano P, Gillan V, Bratlie S, Bouvard V, Banks L, Tommasino M., Campo MS. The E6E7 oncoproteins of cutaneous human papillomaviurs type 38 interfere with the interferon pathway. Virology 2008; 377: 408-18

de Vocht F, Vermeulen R, Burstyn I, Sobaba W, Dost A, Taeger D, Bergendorf J, Straif K, Swiste P, Kromhout H, EU-EXASRUB consortium. Exposure to inhalable dust and its cyclohexane soluble fraction since the 1970s in the rubber manufacturing industry in the European Union. Occup. Environ. Med. 2008; 65: 384-391

El Ghissassi F, Baan R, Straif K, Grosse Y, Secretan B, Bouvard V, Benbrahim-Tallaa L, Guha N, Freeman C, Galichet L, Cogliano V, on behalf of the WHO International Agency for Research on Cancer Monograph Working Group. A review of human carcinogens – Part D: radiation. Lancet Oncol. 2009; 10: 751-752

Grosse Y, Baan R, Straif K, Secretan B, El Ghissassi F, Bouvard V, Benbrahim-Tallaa L, Guha N, Galichet L, Cogliano V, on behalf of the WHO International Agency for Research on Cancer Monograph Working Group. A review of human carcinogens – Part A: pharmaceuticals. Lancet Oncol. 2009; 10: 13-14

Guha N, Merletti F, Steenland NK, Altieri A, Cogliano V, Straif K. Lung cancer risk in painters: a metaanalysis. Env. Health Perspec. (in press)

IARC. IARC Monographs on the Evaluation of Carcinogenic Risks to Humans, Vol. 97, 1,3-Butadiene, Ethylene Oxide and Vinyl Halides (Vinyl Fluoride, Vinyl Chloride and Vinyl Bormide). WHO Press, Geneva, 2008

Massimi P, Thomas M, Bouvard V, Rubert I, Campo MS, Tommasino M, Banks L. Comparative transforming potential of different human papillomaviruses associated with non-melanoma skin cancer. Virology 2008; 371: 374-379

Morandell D, Rostek U, Bouvard V, Campo-Fernandez B., Fiedler M, Jansen-Dürr P, Zwerschke W. Human papillomavirus type 45 E7 is a transforming protein inducing retinoblastoma protein degradation and anchorage-independent cell cycle progression. Virology 2008; 379: 20-29

Secretan B, Straif K, Baan, R, Grosse Y, El Ghissassi F, Bouvard V, Benbrahim-Tallaa L, Guha N, Freeman C, Galichet L, Cogliano V, on behalf of the WHO International Agency for Research on Cancer Monograph Working Group. A review of human carcinogens – Part E: tobacco, areca nut, alcohol, coal smoke, and salted fish. Lancet Oncol. 2009; 10: 1033-1034

Seidel A, Spickenheuer A, Straif K, Ribs HP, Marczynski B., Scherenberg M, Bettbarn G, Angerer J, Wilhelm M, Brüning T, Jacob J, Pesch B. New biomarkers of occupational exposure to polycyclic aromatic hydrocarbons. J. Toxicol. Environ. Health A 2008; 71: 734-745

Straif K, Benbrahim-Tallaa L, Baan, R, Grosse Y, Secretan B, El Ghissassi F, Bouvard V, Guha N, Freeman C, Galichet L, Cogliano V, on behalf of the WHO International Agency for Research on Cancer Monograph Working Group. A review of human carcinogens – Part C: metals, arsenic, dusts, and fibres. Lancet Oncol. 2009; 10: 453-454

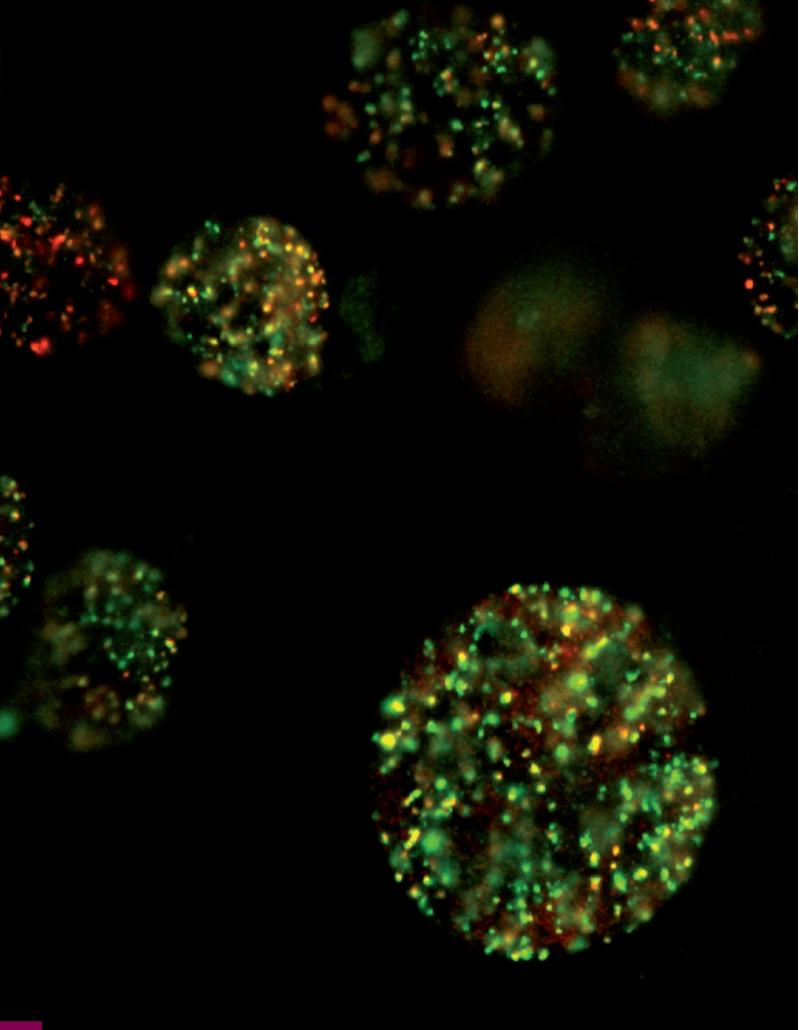
Section of Mechanisms of Carcinogenesis (MCA)

Section Head:

Dr Pierre Hainaut

The overall aim of the Section is to contribute to cancer prevention and control through a better understanding of mechanisms of carcinogenesis. This includes investigating interactions between the environment, the genome and the epigenome. Most of the Section's work involves translational studies on biomarkers of effects of environmental exposures and biomarkers of early cancer, focusing on cancers common in low-resource countries, such as hepatocellular carcinoma (HCC), squamous cell carcinoma of the aero-digestive tract (SCC) and breast cancer.

Highlights of the Section's work during this biennium include (1) the development of techniques and processes that allow the application of multi-loci mutation and epigenetic studies to large, molecular pathology and molecular epidemiology studies; (2) novel lines of mechanistic research on the contribution of TP53 mutations to specific cancers (lung, breast, liver) and on the molecular basis of epigenetic regulation of stem cells, based on the use of elaborated in vitro cell culture systems; (3) the development and coordination of an international consortium on liver cancer (International Liver Cancer Study, http:// ilcs.iarc.fr/); and (4) further studies on the coordination of molecular databases, including further development of the IARC TP53 database (http://www-p53. iarc.fr) and establishment of a pilot for an international cancer epigenetics database. The Section has also carried out the development and management of a large biobanking infrastructure at IARC that has gained international recognition, in particular through the publication of Guidelines and Standard Protocols now recognised as a worldwide standard for biobanks.



Epigenetics Group (ege)

Group Head

Dr Zdenko Herceg

Scientist

Dr Vladimir Krutoskikh (from April 2009)

Group Secretary

Mme Michelle Wrisez

Visiting Scientists

Dr Chantal Matar (January-June 2008)

Postdoctoral Fellows

Dr Karen Balassiano

Dr Anastas Gospodinov

Dr Hèctor Hernandez Vargas

Dr Puspinder Kaur (from July 2008)

Mr Rabih Murr (until June 2008)

Dr Anupam Paliwal

Dr Haiji Sun (November 2007-July 2008)

Students

Ms Marion Essig (from September 2009)

Ms Virginie Fasolo (until July 2008)

Mr Fabrice Fouchard (January-March 2008)

Ms Anne-Laure Genevois (June-July 2008 & January-March 2009)

Mr Gabriel Ichim (January-July 2008 & January-July 2009)

Ms Sheila Lima (from April 2009)

Mr Jean-Francois Mallet (June-July 2008)

Ms Marion Mola (September 2008-June 2009)

Mr Rabih Murr (until December 2007)

Ms Carla Sawan

Mr Nino Sincic (May-August 2008 and September-November 2009)

Mr Thomas Vaissière

Ms Marie-Pierre Lambert

Ms Maria Ouzounova

Laboratory Technicians

Ms Marie Pierre Cros (from June 2009)

Mr Cyrille Cuenin

EPIGENETICS: AN EMERGING FIELD IN MOLECULAR CARCINOGENESIS

The field of cancer epigenetics has become increasingly "mainstream", as it promises to further advance our understanding of the etiology of human cancer and mechanisms of carcinogenesis, and to facilitate the development of novel strategies for cancer detection, treatment and prevention. The intrinsic reversibility and ubiquity of epigenetic changes in virtually all types of human cancer make them attractive subjects for biomarker discovery and strategies for cancer prevention. The Epigenetics Group (EGE) conducts both mechanistic studies and epigenetic profiling, aiming to gain a better mechanistic understanding of tumourigenesis and to discover and validate new epigenetic biomarkers. This programme exploits new concepts in cancer epigenetics and recent technological advances in epigenetics and epigenomics, and is carried out in close collaboration with IARC laboratory scientists and epidemiologists as well as external groups. EGE activities can be divided broadly into three major areas: (1) studies aiming to elucidate the role of epigenetic changes induced by major risk factors in specific human cancers, (2) studies aiming to investigate epigenetic changes for the mechanistic understanding of cancer development and progression, and (3) studies aiming to discover and validate new epigenetic biomarkers.

DNA METHYLATION CHANGES IN LUNG CANCER AND THEIR ASSOCIATION WITH ENVIRONMENTAL RISK FACTORS

We have applied quantitative profiling of DNA methylation in a large panel of cancer-associated genes in a case-control study of lung cancer. Our analyses revealed a high frequency of aberrant hypermethylation of MTHFR, RASSF1A and CDKN2A in lung tumours as compared to control blood samples, whereas no significant increase in methylation levels of GSTP1 and CDH1 was observed, consistent with the notion that aberrant DNA methylation occurs in a tumour-specificandgene-specificmanner (Vaissière et al., 2009a). Importantly, tobacco smoking, sex, and alcohol intake had a strong influence on the methylation levels of distinct genes (RASSF1A and MTHFR), whereas folate intake, age and histological subtype had no significant effect. We observed a strong association between MTHFR hypermethylation in lung cancer and tobacco smoking, whereas methylation levels of CDH1, GSTP1 and RASSF1A CDKN2A, were not associated with smoking, indicating that tobacco smoke targets specific genes for hypermethylation. We also found that methylation levels in RASSF1A, but not the other genes under study, were influenced by sex, with males showing higher levels of methylation. This study identifies aberrant DNA methylation patterns in lung cancer and thus exemplifies the mechanism by which environmental factors may interact with key genes involved in tumour suppression and contribute to lung cancer (Vaissière et al., 2009a).

METHYLOME ANALYSIS REVEALS
DEREGULATION OF SPECIFIC PATHWAYS
IN PUTATIVE BREAST CANCER STEM CELLS
AND HUMAN SPORADIC BREAST TUMOURS

Growing evidence supports the existence of a subpopulation of cancer cells with stem cell characteristics within breast tumours. We used the mammosphere model combined with DNA methylation bead arrays to characterise the epigenetic mechanisms involved in the regulation of developmental pathways in putative breast cancer stem cells. Our results revealed that these cells exhibit distinct CpG promoter methylation

profiles in a specific set of genes. including those involved in Jak-STAT and T-cell receptor signalling pathways. Remarkably, aberrant methylation of Jak-STAT pathway gene promoters was also observed in human breast cancer samples relative to its matching surrounding tissue, and hypermethylation in tumours was consistently correlated with reduced gene expression of Jak-STAT-related transcripts. These results favour the concept that the expression of cancer stem-like pathways and the establishment and maintenance of the defining properties of cancer stem cells are orchestrated by epigenetic mechanisms (Hernandez et al., submitted).

DNA METHYLATION PROFILES AS POTENTIAL BIOMARKERS IN HEPATOCELLULAR CARCINOMA

Hepatocellular carcinoma (HCC) is a malignancy characterised by late detection and fast progression, and epigenetic disruption may be the cause of molecular and clinicopathological distinction of subsets of HCC tumours. To further investigate this possibility, we characterised the changes in promoter methylation in a series of HCC tumours and their respective surrounding tissue. A wide panel of cancer-related gene promoters (1505 CpG sites in 807 gene promoters) was analysed using bead array technology (in collaboration with Florence Le Calvez-Kelm [GEN/GCS] and Sean Tavtigian [GEN/GCS]), and CpG sites were selected according to their ability to classify clinicopathological parameters. An independent series of HCC tumours and matched surrounding tissue was used for validation of the signatures. We identified a signature that distinguished HCC from surrounding tissue and from other tumour types. Differentially methylated promoters were significantly enriched in the Wnt, TGFbeta, Hedgehog and Notch signalling pathways. The results also revealed a set of genes aberrantly methylated in HCC, including imprinted genes. In addition, methylation of an independent panel of gene promoters was strongly correlated with survival after cancer therapy (Hernandez Vargas et al., 2009b, submitted).

EPIGENETIC MECHANISMS IN CONTROL OF CRITICAL CELLULAR PROCESSES AND TUMOURIGENESIS

While it is well established that aberrant epigeneticeventscancauseincorrectgene activation and improper gene silencing, recent evidence argues that deregulated epigenetic states may contribute to cancer development by compromising other critical cellular processes such as DNA repair, replication, cell cycle, and stem cell features ("stemness"). We have discovered a novel mechanism for ubiquitination of b-Catenin, the central player in the canonical Wnt pathway that is frequently deregulated in human cancers (Finkbeiner et al., 2008). The Wnt pathway is a key regulator of embryonic development and stem cell self-renewal, and hyperactivation of Wnt/b-Catenin signalling is associated with many human cancers. We found a new mechanism of b-Catenin ubiquitination acting in the context of chromatin, which is mediated by the histone acetyltransferase (HAT) complex component TRRAP and Skp1, an invariable component of the Skp-Cullin-F-box (SCF) ubiquitin ligase complex. Our results demonstrate that there is a distinct regulatory mechanism for b-Catenin ubiquitination/destruction acting in the nucleus that functionally complements cytoplasmic destruction of b-Catenin and prevents oncogenic stabilisation of b-Catenin and chronic activation of the canonical Wnt pathway (Finkbeiner et al., 2008).

In another study, we have identified a role for HATs in the mechanism that balances self-renewal and differentiation of embryonic stem cells (ESC) and adult stem cells (hematopoietic stem cells, HSC). Conditional deletion of TRRAP in mice resulted in unscheduled differentiation of these cells as judged by morphological, biochemical and gene markers. TRRApdeficient mouse stem cells showed a loss of histone acetylation to be associated with condensation of chromatin into distinct foci (heterochromatisation), loss of hyperdynamic properties of chromatin, and uncoupling of H3K4dimethylation and H3K27-trimethylation, markers believed to be important in the establishment of the bivalent chromatin domains in stem cells. These findings establish histone acetylation and HATs

as a part of common mechanisms that restrict differentiation and promote the maintenance of embryonic and adult stem identity (self-renewal and pluripotency), and underscore the importance of histone modifications and chromatin signature in the control of "stemness" and differentiation fates (Loizou *et al.*, Journal of Immunology, 2009, in press).

DEVELOPMENT OF EPIGENETIC METHODS APPLICABLE TO LARGE-SCALE EPIDEMIOLOGY STUDIES

Cell-free circulating DNA isolated from the plasma of individuals with cancer has been shown to harbour cancerassociated changes in DNA methylation, and thus represents an attractive target for biomarker discovery. We have developed a novel combination of methods that allows quantitative and sensitive detection of DNA methylation in minute amounts of DNA present in body fluids (quantitative Methylation Analysis of Minute DNA amounts after whole **B**isulfitome **A**mplification, gMAMBA) (Vaissière et al., 2009b). This method involves genome-wide amplification of bisulphite-modified DNA template followed by quantitative methylation detection using pyrosequencing, and allows analysis of multiple genes from a small amount of starting DNA. qMAMBA offered high efficacy in the analysis of methylation levels and patterns in plasma samples with extremely small amounts of DNA and low concentrations of methylated alleles. Therefore, gMAMBA will facilitate methylation studies aiming to discover epigenetic biomarkers, and should prove particularly valuable in profiling a large sample series of body fluids from molecular epidemiology studies as well as in tracking disease in early diagnostics (Vaissière et al., 2009b).

The EGE Group is grateful to the following persons for their collaboration in its projects:

Carlo Croce, Columbus, USA; Bruno Amati, Milan, Italy; Laszlo Tora, Strasbourg, France; Zhao-Qi Wang, Jenna, Germany; Thomas Jenuwein, Vienna, Austria; Saadi Khochbin, Grenoble, France; Claire Vourc'h, Grenoble, France; Eric Gilson, Lyon, France; Claude Sardet, Montpellier, France; Eric Julien, Montpellier, France; Christian Trepo, Lyon, France; Isabelle Chemin, Lyon, France; Jorg Tost, Paris, France; Jean-Pierre Issa, Houston, USA; Paolo Vineis, London, UK; Carlos Gonzalez, Barcelona, Spain; Vivek Shukla, Bethesda, USA; Ahmed Amine Khamlichi, Toulouse, France; Jean-Yves Scoazec, Lyon, France, Mark Billaud, Lyon, France; Alain Puisieux, Lyon, France; Qing Wang, Lyon France; Caroline Moyret-Lalle, Lyon, France; Caroline Relton, Newcastle, UK; Felipe Pinto, Rio de Janeiro, Brazil; Chantal Matar, Monton, Canada; Andreas Trumpp, Heidelberg, Germany; Gabriella Oser, Basel, Switzerland; Floriana Bulic-Jakus, Zagreb, Croatia; Maja Vlahovic, Zagreb, Croatia; Rafael Casellas, Bethesda, USA

Financial support from the following bodies is gratefully acknowledged:

National Institutes of Health/National Cancer Institute (NIH/NCI), USA
Institut National du Cancer, France
Agence nationale de recherches sur le sida et les hépatites virales, France
Association pour la Recherche sur le Cancer (ARC), France
Ligue Nationale (Française) Contre le Cancer, France
European Commission

Ligue Nationale Contre le Cancer, Comité du Rhône, France Ligue Nationale Contre le Cancer, Comité de Saône-et-Loire, France Ligue Nationale Contre le Cancer, Comité de la Loire, France European Molecular Biology Organisation (EMBO) Swiss Bridge Award

PUBLICATIONS

Finkbeiner, M.G., Sawan, C. Ouzounova, M., Murr, R, Herceg, Z. (2008) A chromatin-based mechanism for b-Catenin ubiquitination and regulation of the canonical Wnt pathway. Cell Cycle, 7(24):3908-14

Fucic, A, Gamulin, M., Katic, J., Herceg, Z. Markovic D, Stojkovic R., Ferencic, _, Mildner B, Jazbec AM, Dobranic T. (2008) Developmental and transplacental genotoxicology, Mutation Research, 657(1):43-7

Gospodinov A and Herceg, Z. Book Chapter: Chromatin – the Entry to and Exit from DNA Repair. (2009) In PROTEIN REVIEWS SERIES: Post-translational Modifications, ed. Cecilio Vidal, (Springer Press). In press

Herceg, Z. and Hainaut P. (2008) DNA damage response and DNA repair. In: World Cancer Report, eds Boyle P. IARC Press, Lyon, France

Hainaut P. and Herceg, Z. (2008) Hallmarks of cancer. In: World Cancer Report, eds Boyle P. IARC Press, Lyon, France

Herceg, Z. and Hainaut P. (2008) Cell cycle, telomere and cancer. In: World Cancer Report, eds Boyle P. et al. IARC Press, Lyon, France

Herceg, Z. and Hainaut P. (2008) Cell death and cancer. In: World Cancer Report, eds Boyle P. et al. IARC Press, Lyon, France

Herceg, Z.and Boffetta, P. Book Chapter: Epigenetic changes in cancer: role of environment and nutrition. (2009) In The Environment and Cancer: Gene-Environment Interactions and Individual Susceptibility, ed. D. Roy, (Springer Press). In press

Herceg Z and Paliwal A. (2009) HBV protein as a double-barrel shot-gun targets epigenetic landscape in liver cancer. J Hepatol. 50(2):252-5

Herceg, Z. (2009) Epigenetic changes induced by environment and diet in cancer. Article in Encyclopedia on Environmental Health (Elsevier), in press

Hernandez-Vargas H, Ouzounova M, Matar C and Herceg Z (2009a) Epigenetic states and deregulation of developmental pathways characterize putative breast cancer stem cells. Manuscript submitted.

Hernandez-Vargas H, Lambert MP, Le Calvez-Kelm F, Gouysse G, McKay-Chopin S, Tavtigian S, Soazec JY, and Herceg Z (2009b) Hepatocellular carcinoma displays distinct DNA promoter methylation profiles with potential as clinical predictors. Manuscript submitted.

Hernández-Vargas H, Sincic N, Ouzounova M, and Herceg Z. (2009) Epigenetic signatures in stem cells and cancer stem cells. Epigenomics, In press.

Lambert MP and Herceg, Z. (2008) Epigenetics and Cancer, 2nd IARC Meeting, Lyon. Molecular Oncology, 1:26-41

Loizou JI, Oser G, Shukla V, Sawan C, Murr R, Wang ZQ, Trumpp A and Herceg Z (2009) Histone acetyltransferase cofactor Trrap is essential for maintaining the hematopoietic stem/progenitor cell pool. Journal of Immunology, In press

Ouzounova M, Hernández-Vargas H and Herceg Z. (2009) Epigenetic identity in cancer stem cells. Book Chapter «Stem Cells & Regenerative Medicine» Springer Science (Humana) Press. In press.

Sawan, C., Vaissière, T., Murr, M. and Herceg, Z. (2008) Epigenetic drivers and genetic passengers on the road to cancer. Mutation Research, 642(1-2):1-13

Shukla, V., Vaissière, T. and Herceg, Z. (2008) Histone acetylation and chromatin signature in stem cell identity and cancer. Mutation Research, 637(1-2):1-15

Vaissière, T., Sawan, C., Herceg, Z. (2008) Epigenetic interplay between histone acetylation and DNA methylation in gene silencing. Mutation Research, 659(1-2):40-8

Vaissière, V., Hung, R., Zaridze, D., Mukeria, A., Cuenin, C., Fasolo, V., Ferro, G., Hainaut, P., Brennan, P., Tost, J., Boffetta, P.and Herceg, Z. (2009a) Quantitative analysis of DNA methylation profiles in lung cancer identifies aberrant DNA methylation of specific genes and its association with gender and cancer risk factors. Cancer Research, 69(1):243-52

Vaissière T, Cuenin C, Paliwal A, Vineis P, the Genair-EPIC Investigators, Hainaut P and Herceg Z (2009b) Quantitative analysis of DNA methylation after whole bisulfitome amplification of a minute amount of DNA from bodily fluids. Epigenetics, 4:4, 221-230.

Molecular Carcinogenesis Group (moc)

Group Head

Dr Pierre Hainaut

Group Secretary

Ms Michelle Wrisez

Secretariat

Ms Dominique Bouchard

Scientist

Dr Magali Olivier

Visiting Scientists

Dr Behnoush Abedi-Ardekani

Dr Claude Caron de Fromentel (until December 2008)

Dr Gihan Hosny (July-August & November 2007 & July

2008)

Dr Maria Kustova (September-October 2008)

Dr Kirill Vladimirovich Solovyov (September-October 2008)

Postdoctoral Fellows

Dr Suresh Anaganti

Dr Sandra Arandelovic (until March 2009)

Dr Xiaoli Ma (until October 2008)

Dr Amelie Plymoth (until October 2009)

Dr Edenir Palmero

Students

Ms Saoussen Ben Halima (February-June 2008)

Ms Mélanie Bodnar (May-September 2008)

Mr Dominique Bourgeon (until November 2008)

Mr Alexis Cortot (until October 2008)

Ms Nathalia Costa

Mr Sébastien Couraud (until October 2008)

Ms Yayun Dai

Ms Sophie Désira (until August 2008)

Ms Jihen El Heni (April-June 2008)

Miss Priscilla Falagan Lotsch (until February 2008)

Miss Amandine Fernandez (until September 2008)

Ms Lynnette Fernandez-Cuesta

Ms Doriane Gouas

Ms Hind Hafsi

Ms Annette Krais (until August 2009)

Mr Jeremy Lambert (December 2008)

Ms Myriam Lereau

Ms Virginie Marcel (until June 2009)

Ms Marit Mo (March-June 2008)

Miss Mounia Mounawar (until August 2009)

Ms Sandra Ortiz-Cuaran

Ms Maria Paciencia (until September 2009)

Ms Aurélia Petré (until October 2008)

Ms Charlotte Sagne

Ms Ludmila Sarbu (March-August 2008)

Ms Chiara Scoccianti-Goudin

Ms Frida Sighoko Mawadzoue

Ms Suna Sabuncuoglu

Miss Edaise Silva (April-July 2008 & June 2009)

Miss Vineetha Vijayakumar (August-December 2008)

Ms Ke-seav Smoth

Ms Amélie Thépot

Laboratory Technicians

Ms Elodie Caboux

Ms Brigitte Chapot

Ms Elodie Colney

Mr Thomas Cler

Ms Marie-Pierre Cros (until May 2009)

Mr Jose Garcia

Ms Sophie Guillot

Ms Agnès Hautefeuille

Mr Christophe Lallemand

Ms Ghislaine Martel-Planche

Ms Stéphanie Villar

Ms Béatrice Vozar

Laboratory Aides

Ms Marcelle Essertel

Ms Nicole Farina

Ms Maria Maranhao

Ms Gertrude Tchoua

Mutations in cancer-related genes are the cornerstone of carcinogenesis. While many mutations accumulate during tumour progression, some of them may occur in normal cells as the result of improper DNA repair processes or exposure to environmental mutagens. The most frequently and most diversely mutated gene in human cancer is TP53, encoding an all-round tumour suppressor that controls cell proliferation, apoptosis, DNA repair and senescence (Hainaut and Wiman, 2009). Studies in the MOC Group address the role of TP53 mutations as markers of exposure to mutagens and as biomarkers for tumour progression, prognosis and response to therapy. Most of the work focuses on common cancers (breast, lung) and in particular on cancers that show wide geographic variations in incidence and etiological mechanisms (liver, oesophagus). Experimental laboratory studies are carried out to understand the mechanistic basis of mutant p53 contribution to carcinogenesis and to elucidate new potential mechanisms that regulate p53 function.

SOMATIC TP53 MUTATIONS AND ROLE OF P53 IN MECHANISMS OF CARCINOGENESIS

Studies on TP53 mutations have focused on cancers of the breast, lung, oesophagus and liver. In breast cancer, we further assessed the value of TP53 mutations as independent prognostic markers (Zalcman et al., 2008). Using cultured breast cancer cells, we have shown that cells with mutant TP53 have altered responses to estrogens and antiestrogenic drugs, providing a biological basis for the previously reported observation of an interaction between TP53 and hormone receptor status (Fernandez et al., submitted). In lung cancers, following our previous studies on the correlations between EGFR or HER2 mutations and TP53 mutations in never-smokers, we further characterised the specific pathological and molecular profiles of cancers in never-smokers (Aranda et al., 2007; Clement-Duchene et al., 2009; Paris et al., 2009). The prognosis/predictive value of TP53 mutations was investigated in 783 patients of the International Adjuvant Lung Cancer Trial (IALT). TP53 mutations predicted response to therapy, with a significant trend toward benefit in patients with wildtype TP53 and toward worse prognosis in patients with mutant TP53 (P for interaction: 0.05) (Ma et al., submitted;

Stacher et al., submitted). In oesophageal cancer, we have investigated patterns of TP53 mutations in relation to expression of inducible nitric oxide synthase (NOS2) and accumulation of nitrotyrosine in patients with gastroesophageal reflux disease (GERD), Barrett's oesophagus or primary ADC. Our results show a correlation between elevated levels of inflammation markers and TP53 mutations at CpG dinucleotides (83% vs. 11%; P=0.008), providing further evidence for a link between chronic inflammation and oesophageal malignancy (Vaninetti et al., 2008). Additional studies identified an association between p53 functional status and expression of a novel, interferon-inducible gene, GBP2, in squamous cell carcinomas (Duarte et al., 2009; Guimaraes et al., 2009). We also investigated the effect of bile acids on the expression of differentiation markers in normal oesophageal mucosa. We found that this treatment induces rapid proteasome-dependent degradation of p63, a protein required for the formation of squamous epithelium. Additional studies using RNA interference demonstrated that loss of p63 induces a major change in cell adhesion patterns, providing a molecular mechanism for initial steps in the formation of intestinal metaplasia in response to GERD (Thépot et al., submitted).

In liver cancer, in collaboration with Gerd Pfeifer (Duarte, CA) we further assessed the mechanisms of TP53 mutagenesis by aflatoxin (Besaratinia et al., 2009) and analysed the significance of p.R249S TP53 mutation in the plasma of chronic HBV carriers from Egypt, Nigeria, Gambia and China (Hosny et al., 2008; Igetei et al., 2008; Kuniholm et al., 2008; Szymanska et al., 2009). In a cohort from China, we found that the mutation was detectable ahead of cancer diagnosis in a subset of subjects (Szymanska et al., 2009). Using cell line model systems, we showed that the candidate therapeutic drug PRIMA1 could at least partially reactivate the suppressive function of p.R249S, suggesting a possible mechanism for intervention in patients carrying this mutation (Gouas et al., 2009; Shi et al., 2008). In collaboration with Klas Wiman (Stockholm, Sweden), we demonstrated that PRIMA1 operates through a redox-dependent mechanism of action (Bykov et al., 2009; Lambert et al., 2009). Overall, our work on liver cancer contributed to a better understanding of the interplay between risk factors and viral infections, and may have useful application in preventive interventions (Pujol et al., 2009; Viviani et al., 2008; Hainaut and Boyle, 2008; Pujol et al., 2009).



Li-Fraumeni Syndrome is a complex familial predisposition to multiple early cancers. We found that this syndrome was more common than previously recognised (Palmero et al., in press). In collaboration with Maria Isabel Waddington Achatz (Sao Paulo) and Patricia Ashton Prolla (Porto Alegre, Brazil), we developed studies of specific inherited (germline) TP53 mutations in

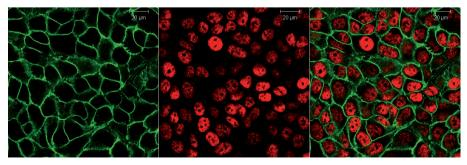


Figure 1. Immunofluorescent staining for the cell adhesion molecule p-Cadherin (green, left), for the differentiation protein p63 (red, center) and for both (right) in cultured human oesophageal cancer cells



Figure 2. A gathering of subjects from cancer prone families, proudly showing their familial tree spanning 8 generations



Figure 3. TP53 R337H mutation and Newborn screening

Presence of a common TP53 mutation in 0.3% of the population of South Brazil has led to questions about whether it was appropriate to screen newborns for this mutation in order to better detect subjects at high risk of cancer. Studies by IARC and collaborators have argued against this approach, considering that there is not enough evidence to predict the risk of cancer over lifetime. Childhood predictive genetic testing for R337H should not be carried out in mass screening programs, although it may represent a suitable approach in some families, on a case-by-case basis and within counseling and follow-up strategies that take into account the wide diversity of tumour patterns in mutation carriers

Achatz et al. 2009 Lancet Oncology 2009

Southern Brazil (Palmero et al., 2008). Together with Sean Tavtigian (GCS) and Stephano Landi and Raphaela Gemigniani (Pisa, Italy), we generated a fine haplotype map of TP53 and used it to demonstrate a frequent founder mutation, p.R337H (Garritano et al., in press). This mutant carries a lifetime risk of cancer of 70% at age 60 and is predicted to cause up to 2000–3000

annual cancers currently not identified as familial in Brazil, potentially identifying an opportunity for cancer risk detection via genetic screening of newborns in this area (Achatz et al., 2009). Two genetic modifiers were identified, including an already known polymorphism in MDM2 promoter (SNP309), and an intragenic TP53 polymorphism in intron 3. The latter modulates the age of cancer onset

by, on average, 20 years (Marcel et al., 2009). *In vitro* studies demonstrated that this polymorphism modifies the structure of a secondary motif in p53 mRNA and regulates p53 alternative splicing, thus generating different levels of p53 isoforms. These isoforms appear to act as potential inhibitors of p53 function, suggesting a novel genetic mechanism of regulation of p53 activity (Hall et al., 2009; Marcel and Hainaut, 2009).

TP53 MUTATION DATABASE

The IARC TP53 Database (http://wwwp53.iarc.fr/) is a popular web resource that has been maintained at IARC since 1994. It is both a research and educational tool that contains information and data related to TP53 gene variations in human cancers. The aim of the database is to provide data and tools that may be used to characterise the impact and phenotypes of TP53 mutations in human cancers. Available data and annotations include TP53 mutation frequency, spectrum, phenotype and biological activities of mutant proteins. Data are compiled from the peer-reviewed literature and other online databases. Over the last two years, several developments have been made, including the addition of new annotations on the predicted effect of mutations on splicing and on the production of altered p53 isoforms. We have also been actively promoting the use of standards for database annotations by publishing guidelines for improving mutation data collection, distribution and integration (Olivier et al., 2009b). Within a FP6 European network project on mutant p53 (http://www.mutp53.com/) that has supported the database for the last 5 years, we have organized a series of International workshops on mutant p53, the most recent one being held in Israel (4th International workshop on mutant p53, http://www-p53.iarc.fr/P53meeting2009/ P53meeting2009.html). A review on 'Recent advances in p53 research' based on new findings presented at the 3rd workshop was published in 2008 (Olivier et al., 2009a).

The MOC Group is grateful to the following persons for their collaboration in its projects:

Gerd Pfeifer, Duarte, CA, USA; Isabelle Chemin, Lyon, France; Laura Beretta, Seattle, WA, USA; Gerard Zalcman, Caen, France; Jean Charles Soria, Villejuif, France; Christophe Paris, Nancy, France; Elisabeth and Christian Brambilla, Grenoble, France; Philippe Merle. Lyon, France; Moshe Oren, Rehovat, Israel; Varda Rotter, Rehovat, Israel; Claude Caron de Fromentel, Lyon, France; Maria Isabel Achatz, Sao Paulo, Brazil; Patricia Ashton Prolla, Porte Allegre, Brazil; Klas Wiman, Stockholm, Sweden; Alan Casson, Saskatoon, SK, Canada; Mark Lathrop, Paris, France; Hany Ariffin, Kuala Lumpur, Malaysia; Gihan Hosny, Alexandria, Egypt; Flor Pujol, Caracas, Venezuela; Maria Christina Navas, Medellin, Colombia; Reza Malekzadeh, Tehran, Iran; Sandy Dawsey, Bethesda, MD, USA; Richard Cotton, Victoria, Australia

Financial support from the following bodies is gratefully acknowledged:

Association for International Cancer Research, UK
Agence nationale de recherches sur le sida et les hépatites virales, France
Cancéropôle-CLARA, France
European Commission
ECOS-Nord, France
INCA, France

Ligue Nationale Contre le Cancer, Comité de Savoie, France

Lique Nationale Contre le Cancer, Comité de Saône-et-Loire, France

Ligue Nationale Contre le Cancer, Comité du Rhône, France

Ligue Nationale Contre le Cancer, Comité de la Drôme, France

National Cancer Institute, USA

REFERENCES AND PUBLICATIONS

Achatz MI, Hainaut P, Ashton-Prolla P. (2009). Highly prevalent TP53 mutation predisposing to many cancers in the Brazilian population: a case for newborn screening? Lancet Oncol. 10, 920-925.

Aranda M, Gonzalez-Nilo F, Riadi G, et al. (2007). Loss of TP53-DNA interaction induced by p.C135R in lung cancer. Oncol. Rep. 18, 1213-1217.

Ariffin H, Martel-Planche G, Daud SS, Ibrahim K, Hainaut P (2008). Li-Fraumeni syndrome in a Malaysian kindred. Cancer Genet. Cytogenet. 186, 49-53.

Auxenfans C, Thepot A, Justin V, Hautefeuille A, Shahabeddin L, Damour O and Hainaut P. Characterisation of human fibroblasts as keratinocyte feeder layer using p53 isoforms status. BME, in press.

Bengochea A, de Souza MM, Lefrancois L, et al. (2008). Common dysregulation of Wnt/Frizzled receptor elements in human hepatocellular carcinoma. Br. J. Cancer 99, 143-150.

Besaratinia A, Kim SI, Hainaut P, Pfeifer GP (2009). In vitro recapitulating of TP53 mutagenesis in hepatocellular carcinoma associated with dietary aflatoxin B1 exposure. Gastroenterology 137, 1127-37, 1137.

Burns DM, Dybing E, Gray N, et al. (2008). Mandated lowering of toxicants in cigarette smoke: a description of the World Health Organization TobReg proposal. Tob. Control 17, 132-141.

Bykov VJ, Lambert JM, Hainaut P, Wiman KG (2009). Mutant p53 rescue and modulation of p53 redox state. Cell Cycle 8, 2509-2517.

Caboux E, Hainaut P, Gormally E (2008). Biological Resource Centers in Molecular Epidemiology: collecting, storing and analysing bio-specimens. In: Molecular Epidemiology of Chronic Diseases, eds. Wild CP,Vineis P, Garte S, John Wiley & Sons Ltd, pp 267-279.

Chapot B, Secretan B, Robert A, Hainaut P (2009). Exposure to hazardous substances in a standard molecular biology laboratory environment: evaluation of exposures in IARC laboratories. Ann. Occup. Hyg. 53, 485-490.

Clement-Duchene C, Vignaud JM, Stoufflet A, et al. (2009). Characteristics of never smoker lung cancer including environmental and occupational risk factors. Lung Cancer.

Duarte ML, de ME, Pontes E, et al. (2009). Role of p53 in the induction of cyclooxygenase-2 by cisplatin or paclitaxel in non-small cell lung cancer cell lines. Cancer Lett. 279, 57-64.

Garritano S, Gemignani F, Palmero EI, et al. Detailed haplotype analysis at the TP53 locus in p.R337H mutation carriers in the population of Southern Brazil: evidence for a founder effect. Human Mutation, in press

Gouas D, Shi H, Hainaut P (2009). The aflatoxin-induced TP53 mutation at codon 249 (R249S):

Biomarker of exposure, early detection and target for therapy. Cancer Lett. 286, 29-37.

Greenblatt MS, Brody LC, Foulkes WD, et al., for the IARC Unclassified Genetic Variants Working Group. Locus-specific databases and recommendations to strengthen their contribution to the classification of variants in cancer susceptibility genes. Hum Mutat. 2008 Nov;29(11):1273-81.

Guimaraes DP, Oliveira IM, de ME, et al. (2009). Interferon-inducible guanylate binding protein (GBP)-2: a novel p53-regulated tumor marker in esophageal squamous cell carcinomas. Int. J. Cancer 124, 272-279.

Hainaut P and Boyle P (2008). Curbing the liver cancer epidemic in Africa. Lancet 371, 367-368.

Hainaut P and Wiman KG (2009). 30 years and a long way into p53 research. Lancet Oncol. 10, 913-919.

Hall, J., Marcel, V., Bolin, C., Fernet, M., Tartier, L., Vaslin, L., and Hainaut, P. (2009). The associations of sequence variants in DNA-repair and cell-cycle genes with cancer risk: genotype-phenotype correlations. Biochem. Soc. Trans. 37, 527-533.

Hainaut P, Hollstein M. TP53 as an example of a gene regulated at multiple levels. J. Pathology, in press.

Hollstein M and Hainaut P. TP53: a gene regulated at multiple levels. J. Pathology, in press.

Hosny G, Farahat N, Tayel H, Hainaut P (2008). Ser-249 TP53 and CTNNB1 mutations in circulating free DNA of Egyptian patients with hepatocellular carcinoma versus chronic liver diseases. Cancer Lett. 264, 201-208.

Hosny G, Farahat N and Hainaut P. (2009) TP53 mutations in circulating free DNA from Egyptian patients with non-Hodgkin's lymphoma. Cancer Lett. 275(2); 234-239.

Hung RJ, McKay JD, Gaborieau V, et al. (2008). A susceptibility locus for lung cancer maps to nicotinic acetylcholine receptor subunit genes on 15q25. Nature 452, 633-637.

Igetei R, Otegbayo JA, Ndububa DA, et al. (2008). Detection of p53 codon 249 mutation in Nigerian patients with hepatocellular carcinoma using a novel evaluation of cell-free DNA. Ann. Hepatol. 7, 339-344.

Kuniholm MH, Lesi OA, Mendy M, et al. (2008). Aflatoxin exposure and viral hepatitis in the etiology of liver cirrhosis in the Gambia, West Africa. Environ. Health Perspect. 116, 1553-1557.

Lambert JM, Gorzov P, Veprintsev DB, et al. (2009). PRIMA-1 reactivates mutant p53 by covalent binding to the core domain. Cancer Cell 15, 376-388.

Marcel V and Hainaut P (2009). p53 isoforms - a conspiracy to kidnap p53 tumor suppressor activity? Cell Mol. Life Sci. 66, 391-406.

Marcel V, Palmero EI, Falagan-Lotsch P, et al. (2009). TP53PIN3 and MDM2 SNP309 polymorphisms as genetic modifiers in the Li-Fraumeni syndrome: impact on age at first diagnosis. J. Med. Genet 46, 766-772.

Mendy ME, Kaye S, Le RE, et al. (2008). Application of a novel, rapid, and sensitive oligonucleotide ligation assay for detection of cancer-predicting mutations in the precore and basal core promoter of hepatitis B virus. J. Clin. Microbiol. 46, 2723-2730.

Nemunaitis J, Clayman G, Agarwala S, et al. Biomarkers Predict p53 Gene Therapy Efficacy in Recurrent, Squamous Cell Carcinoma of the Head and Neck. Clinical Cancer Research, in press.

Ognjanovic S and Hainaut P. Inflammation in carcinogenesis. Invited chapter in Comprehensive Toxicology, in press.

Olivier M, Petitjean A, Marcel V, et al. (2009a). Recent advances in p53 research: an interdisciplinary perspective. Cancer Gene Ther. 16, 1-12.

Olivier M, Petitjean A, Teague J, et al. (2009b). Somatic mutation databases as tools for molecular epidemiology and molecular pathology of cancer: proposed guidelines for improving data collection, distribution, and integration. Hum. Mutat. 30, 275-282.

Olivier M, Hollstein M, Hainaut P. TP53 mutations in human cancers: origins, consequences and clinical utility. CSH Perspectives, in press.

Palmero El, Schuler-Faccini L, Caleffi M, et al. (2008). Detection of R337H, a germline TP53 mutation predisposing to multiple cancers, in asymptomatic women participating in a breast cancer screening program in Southern Brazil. Cancer Lett. 261, 21-25

Palmero El, Waddington Achatz MI, Ashton-Prolla P, Olivier M, Hainaut P. TP53 mutations and inherited cancer: beyond Li-Fraumeni Syndrome Current Opinion in Oncology, in press.

Paris C, Clement-Duchene C, et al. (2009). Relationships between lung adenocarcinoma and gender, age, smoking and occupational risk factors: A case-case study. Lung Cancer.

Petitjean A, Ruptier C, Tribollet V, et al. (2008). Properties of the six isoforms of p63: p53-like regulation in response to genotoxic stress and cross talk with DeltaNp73. Carcinogenesis 29, 273-281.

Plymoth A, Chemin I, Boffetta P, Hainaut P (2009). Editorial foreword special issue «Hepatocellular Carcinoma - A Worldwide Translational Approach». Cancer Lett. 86, 15-21.

Plymoth A, Viviani S, Hainaut P. Control of hepatocellular carcinoma through hepatitis B vaccination in areas of high endemicity: perspectives for global liver caner prevention. Cancer Letters, in press.

Pujol FH, Navas MC, Hainaut P, Chemin I (2009). Worldwide genetic diversity of HBV genotypes and risk of hepatocellular carcinoma. Cancer Lett. 286, 80-88

Riegman PH, Morente MM, Betsou F, de BP, Geary P (2008). Biobanking for better healthcare. Mol. Oncol. 2, 213-222.

Shi H, Lambert JM, Hautefeuille A, et al. (2008). In vitro and in vivo cytotoxic effects of PRIMA-1 on hepatocellular carcinoma cells expressing mutant p53ser249. Carcinogenesis 29, 1428-1434.

Szymanska K, Chen JG, Cui Y, et al. (2009). TP53 R249S mutations, exposure to aflatoxin, and occurrence of hepatocellular carcinoma in a cohort of chronic hepatitis B virus carriers from Qidong, China. Cancer Epidemiol. Biomarkers Prev. 18, 1638-1643.

Trinchet JC, Alperovitch A, Bedossa P, Degos F, Hainaut P, Beers BV (2009). [Epidemiology, prevention, screening and diagnosis of hepatocellular carcinoma]. Bull. Cancer 96, 35-43.

Vaissiere T, Cuenin C, Paliwal A, et al. (2009a). Quantitative analysis of DNA methylation after whole bisulfitome amplification of a minute amount of DNA from body fluids. Epigenetics. 4, 221-230.

Vaissiere T, Hung RJ, Zaridze D, et al. (2009b). Quantitative analysis of DNA methylation profiles in lung cancer identifies aberrant DNA methylation of specific genes and its association with gender and cancer risk factors. Cancer Res. 69, 243-252.

Vaninetti NM, Geldenhuys L, Porter GA, et al. (2008). Inducible nitric oxide synthase, nitrotyrosine and p53 mutations in the molecular pathogenesis of Barrett's esophagus and esophageal adenocarcinoma. Mol. Carcinog. 47, 275-285.

Veglia F, Loft S, Matullo G, et al. (2008). DNA adducts and cancer risk in prospective studies: a pooled analysis and a meta-analysis. Carcinogenesis 29, 932-936.

Viviani S, Carrieri P, Bah E, et al. (2008). 20 years into the Gambia Hepatitis Intervention Study: assessment of initial hypotheses and prospects for evaluation of protective effectiveness against liver cancer. Cancer Epidemiol. Biomarkers Prev. 17, 3216-3223.

Zache N, Lambert JM, Rokaeus N, et al. (2008). Mutant p53 targeting by the low molecular weight compound STIMA-1. Mol. Oncol. 2, 70-80.

Zalcman G, Bergot E, Hainaut P (2008). Breast-cancer stromal cells with TP53 mutations. N. Engl. J. Med. 358, 1635-1636.



SECTION OF MOLECULAR PATHOLOGY (MPA)

Section Head Dr Hiroko Ohgaki The Section of Molecular Pathology studies the molecular basis of human neoplasms, in particular brain tumours, using tumour samples from patients with excellent clinical data and follow-up. We correlate histologically recognised phenotypes with genotypes and expression profiles, with the objectives of elucidating the molecular basis and genetic pathways that are operative in human neoplasms; identifying molecular markers for improvement of tumour diagnoses and classification; identifying genetic factors that predict sensitivity to treatment, tumour progression and patient outcome; and using genetic data to identify the etiology of human cancers. Since 2006, the Section of Molecular Pathology has also been responsible for the 4th edition of the World Health Organization (WHO) Classification of Tumours Series (WHO Blue Books). The second volume, WHO Classification of Tumours of the Haematopoietic and Lymphoid Tissues, was published in 2008, and the third volume (WHO Classification of Tumours of the Digestive System) is in the editing stages.

In its current configuration the Section consists of a single Group, the Molecular Pathology Group (MPA), with the objectives stated above. A few of its more important projects over the Biennium are detailed below.

Molecular Pathology Group

Head

Dr Hiroko Ohgaki

Technical assistance

Mrs Anne-Marie Camus-Randon Miss Christine Carreira (histology laboratory)

Secretariat

Mrs Pascale Collard

Database

Mr Sébastien Antoni

Visiting scientists and postdoctoral fellows

Dr Shengqing Lu
(from November 2007)
Dr Young Ho Kim (from May 2009)
Dr Takuya Watanabe
(March 2007–June 2009)
Dr Izabela Zawlik
(July 2006-July 2008)
Dr Jian Huang
(June 2006-December 2008)
Dr Sumihito Nobusawa
(from April 2008)

IDH1 mutations as molecular signature and predictive factor of secondary glioblastomas and as early events in the development of astrocytomas and oligodendrogliomas

IDH1 encodes isocitrate dehydrogenase 1, which participates in the citric acid cycle and was first reported to be mutated in a study of sequencing >20 000 protein coding genes (Parsons et al. Science. 321:1807-1812 2008). We assessed IDH1 mutations in 321 gliomas of various histological types and biological behavior. A total of 130 IDH1 mutations were detected, all located at codon 132; 91% of these were G->A mutations (R132H). IDH1 mutations were frequent in low-grade diffuse astrocytomas (88%) and in secondary glioblastomas that developed through progression from low-grade diffuse or anaplastic astrocytoma (82%). Similarly high frequencies of IDH1 mutations were found in oligodendrogliomas (79%) and oligoastrocytomas (94%). Analysis of multiple biopsies from the same patient (51 cases) showed that there was no case in which an IDH1 mutation occurred after acquisition of a TP53 mutation or loss of 1p/19q, suggesting that IDH1 mutations are very early events in gliomagenesis and may affect a common glial precursor cell population. IDH1 mutations were co-present with TP53 mutations in 63% of low-grade diffuse astrocytomas, and with LOH 1p/19g in 64% of oligodendrogliomas. They were rare in pilocytic astrocytomas (10%) and primary glioblastomas (5%), and absent in ependymomas.

Our analyses of *IDH1* mutations in glioblastomas from a population-based study (407 cases) showed that approx. 9% of all glioblastomas in a population contain *IDH1* mutations, and

that glioblastoma patients with IDH1 mutations are significantly younger (mean 47.9 years) and show longer survival than those without IDH1 mutations. IDH1 mutations were frequent in glioblastomas diagnosed as secondary (22/30; 73%), but rare in primary glioblastomas (14/377; 3.7%: P<0.0001). IDH1 mutations as genetic marker of secondary glioblastoma corresponded to the respective clinical diagnosis in 95% of cases. IDH1 mutations are the therefore most reliable molecular marker of secondary glioblastomas available and should be used to complement clinical criteria to distinguish them from primary glioblastoma. The frequent presence of IDH1 mutations in secondary glioblastomas and their almost complete absence in primary glioblastomas reinforces the concept that despite their histological similarity, these subtypes are genetically and clinically distinct entities.

We assessed *IDH1* mutations in brain tumors diagnosed in patients from 3 families with Li-Fraumeni syndrome. We identified *IDH1* mutations in 5 astrocytomas that developed in carriers of a *TP53* germline mutation. Without exception, all were R132C, which in sporadic astrocytomas accounts for <5% of *IDH1* mutations. This remarkably selective occurrence of R132C mutations may reflect differences in the sequence of genetic events, with a preference for R132C mutations in astrocytes or precursor cells that already carry a germline *TP53* mutation.

Role of mutations in the Nijmegen breakage syndrome gene (NBSI) in brain tumours

Nijmegen breakage syndrome, caused by *NBS1* germline mutations, is a rare autosomal recessive disease with clinical features that include microcephaly, increased radiosensitivity and predisposition to cancer. *NBS1* plays a key role in DNA double-strand break repair and the maintenance of genomic stability. There may be functional interactions between *NBS1* and the *TP53* pathways.

We assessed whether NBS1 mutations play a role in the pathogenesis of sporadic medulloblastomas. Screening mutations in the NBS1 gene (all 16 exons) and the TP53 gene (exons 5-8) revealed that 7 of 42 (17%) medulloblastomas carried a total of 15 NBS1 mutations (10 missense point mutations and 5 intronic splicing mutations). Of five medulloblastomas with TP53 mutations, four (80%) contained NBS1 mutations, and there was a significant association between TP53 mutations and NBS1 mutations (P=0.001), suggesting that medulloblastomas characterised NBS1 mutations typically associated with mutational inactivation of the TP53 gene.

We also screened 87 glioblastomas for *NBS1* mutations, and showed 12 *NBS1* mutations (8 missense and 4 intronic mutations) in 9 of 28 (32%) primary (de novo) glioblastomas carrying two or more *TP53* mutations. In contrast, *NBS1* mutations were not detected in 19 primary glioblastomas with one *TP53* mutation, nor in 21 primary glioblastomas without *TP53* mutations. These results suggest that multiple *TP53* mutations in some glioblastomas are due to deficient repair of DNA double-strand breaks caused by mutational inactivation of the *NBS1* gene.

Promoter methylation and polymorphisms of the MGMT gene in glioblastomas: A population-based study

O 6 - M e t h y I g u a n i n e - D N A methyltransferase (MGMT) is a repair enzyme that removes promutagenic

O6-methylquanine adducts in DNA in order to protect cells from acquisition of G:C->A:T mutations. MGMT promoter methylation and polymorphisms may affect MGMT expression and activity. We assessed MGMT promoter methylation polymorphisms (Leu84Phe. Ile143Val, c.-56C>T) in 371 glioblastomas diagnosed at the population level. MGMT methylation was observed in 165 (44%) glioblastomas, with a higher frequency in females than males (53% vs. 39%; P=0.0106), and in secondary than primary glioblastomas (73% vs. 43%, P=0.0074). The frequency of TP53 G: C->A:T mutations in glioblastomas with MGMT methylation was 25%, which was significantly higher than that in glioblastomas without MGMT methylation (16%; P=0.0385). The MGMT 143 Val allele was significantly less frequent in glioblastomas than in a healthy European Caucasian population, and associated with longer survival than those with the MGMT 143 lle allele (hazard ratio 0.70; 95% CI=0.48-1.01). These results suggest that MGMT methylation may be associated with susceptibility to acquire TP53 G:C->A:T mutations, and that MGMT polymorphisms may affect the risk and prognosis of glioblastomas.

Common polymorphisms in the MDM2 and $TP5\overline{5}$ genes and the relationship between $TP5\overline{5}$ mutations and patient outcomes in glioblastomas

MDM2 SNP309 is associated with a younger age of tumour onset in patients with Li-Fraumeni syndrome, and TP53 codon 72 polymorphism decreases its apoptotic potential. Glioblastomas frequently show genetic alterations in the TP53 pathway. We assessed MDM2 SNP309 in 360 glioblastomas, and correlated these with patient age and survival, as well as other alterations in the TP53 pathway. Frequencies of the MDM2 SNP309 T/T, T/G and G/G genotypes in glioblastomas were 40%. 46% and 14%, respectively. Multivariate analysis showed that the MDM2 SNP309 G/G allele was significantly associated with favourable outcome in female glioblastoma patients (hazard ratio 0.54; 95% CI=0.32-0.92). There was a significant association between MDM2 SNP309 G alleles and TP53 codon 72

Pro/Pro in glioblastomas. Glioblastoma patients with *TP53* codon 72 Pro/Pro genotype were significantly younger than Arg/Arg carriers (mean 50.2 vs. 56.1 years; *P*=0.018). Multivariate analysis showed that those with *TP53* codon 72 Arg/Pro allele had significantly shorter survival than those with the Arg/Arg allele (hazard ratio 1.35; 95% CI=1.07–1.71). Detailed analyses revealed that the *TP53* codon 72 Pro allele was significantly associated with shorter survival among patients with glioblastomas carrying a *TP53* mutation, and among those treated with surgery plus radiotherapy.

Whole genome amplification for array CGH using DNA extracted from formalin-fixed paraffinembedded histological sections

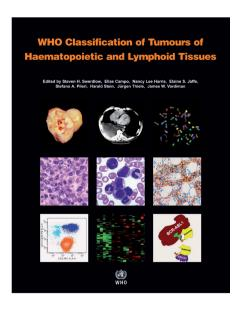
Array comparative genomic hybridization (CGH) is useful to assess genomewide chromosomal imbalance, but the requirement for relatively large amounts of DNA can be a limitation, in particular for samples extracted from small tumour areas on paraffin sections. Whole genome amplification (WGA) can be carried out before array CGH to obtain sufficient DNA, but the possibility of artefacts due to biased amplification cannot be excluded. We optimized the WGA protocol to generate sufficient DNA with minimum amplification bias. Using formalin-fixed paraffin-embedded histological sections of tumours carrying known TP53 mutations, LOH 1p, LOH 10g, LOH 19g, and EGFR amplification, we first optimised the protocol so that these genetic alterations are detected after WGA. We found that a ligation step before WGA is important, as it allows a short reaction time with Phi29 to generate WGA-DNA with greatly decreased amplification bias. Using template >150 ng of DNA, a ligation step before WGA, and a short reaction time with Phi29 DNA polymerase (<1.5 h), we obtained WGA-DNA (>4 g) with minimum amplification bias (<3-fold). Using this protocol, we carried out array CGH (Agilent 105K) before and after WGA. Pearson correlation analysis indicated a significant positive correlation in array CGH results between DNA before and after WGA (P<0.0001). These results suggest that genetic analyses are possible using WGA-DNA extracted from paraffin sections, but that they should be carried out with a carefully optimised and controlled protocol.

WHO CLASSIFICATION OF TUMOURS SERIES (WHO BLUE BOOKS)

The objective of this project is to establish a pathological and genetic classification and grading of human tumours that is accepted and used worldwide. Without clearly defined clinical and histopathological diagnostic criteria and, more recently, genetic and expression profiles, epidemiological studies and clinical trials are difficult to conduct. This project therefore has a substantial impact in not only pathology communities, but also cancer registration, epidemiology studies, clinical trials, and cancer research in general.

IARC has been responsible for this book project since the 3rd edition (2000–2005), which covered all organ sites in 10 volumes. Diagnostic criteria, pathological features and associated genetic alterations were described in a strictly disease-oriented manner. For each volume, 10 000–35 000 copies were printed and distributed worldwide.

The current edition (4th edition) was initiated in 2006, with four new series editors (Dr Fred Bosman, University of Lausanne, Switzerland; Dr Elaine Jaffe, National Institutes of Health, Bethesda, USA; Dr Sunil Lakhani, University of Queensland, Brisbane, Australia; and Dr Hiroko Ohgaki, IARC). The first volume of the 4th edition, Tumours of the Nervous System, was published in June 2007. The second volume, Tumours of the Haematopoietic and Lymphoid Tissues, was published in September 2008, and over 30 000 copies have already been printed and distributed worldwide. We are currently preparing the 3rd volume, Tumours of the Digestive System, with 4 volume editors (Dr F. Bosman, Lausanne, Switzerland; Dr F. Carneiro, Porto, Portugal; Dr R.H. Hruban, Baltimore, USA; and Dr N.D. Theise, New York, USA) and with >110 contributors. The consensus and editorial conference is scheduled for December 2009, and the book is scheduled to be published in 2010.



The Section of Molecular Pathology is grateful to the following scientists for their collaboration in its projects:

Dr F. Berger, Grenoble, France Dr F. Bosman, Geneva, Switzerland Dr D.J. Brat, Atlanta, USA Dr E. Campo, Barcelona, Spain Dr F. Carneiro, Porto, Portugal Dr W.K. Cavenee, La Jolla, USA Dr I. Ciernik, Zurich, Switzerland Dr M.A. Grotzer MA, Zurich, Switzerland Dr N.L. Harris, Boston, USA Dr F. Heppner, Zurich, Switzerland Dr E Hewer, Zurich, Switzerland Dr R.H. Hruban, Baltimore, USA Dr J.P. Issartel, Grenoble, France Dr E.S. Jaffe, Bethesda, USA Dr P. Kleihues, Zurich, Switzerland Dr H. Klocker, Innsbruck, Austria Dr S.R. Lakhani, Herston, Australia Dr UM Lutolf, Zurich, Switzerland Dr M. Mittelbronn, Frankfurt, Germany

Dr Y. Nakazato, Gunma, Japan Dr H.-K. Ng, Hong Kong, China Dr J. Pang, Hong Kong, China Dr T. Pietsch, Bonn, Germany Dr S. Pileri, Bologna, Italy Dr N. Probst, Zurich, Switzerland Dr S. Rutkowski, Wurzburg, Germany Dr G. Schafer, Innsbruck, Austria Dr H. Stein, Berlin, Germany Dr S.H. Swerdlow, Pittsburgh, USA Dr N.D. Theise, New York, USA Dr J. Thiele, Cologne, Germany Dr J.W. Vardiman, Chicago, USA Dr A. Vital, Bordeaux, France Dr W.A. Weiss, San Francisco, USA Dr S. Wellek, Mannheim, Germany Dr M. Weller, Zurich, Switzerland Dr H. Yokoo, Gunma, Japan

The financial support from the following bodies is gratefully acknowledged:

Foundation for Promotion of Cancer Research, Japan MEDIC Foundation

PUBLICATIONS

ORIGINAL ARTICLES

Huang J. Grotzer MA, Watanabe T, Hewer E, Pietsch T, Rutkowski S, Ohgaki H. Mutations in the Nijmegen breakage syndrome gene in medulloblastomas. Clin Cancer Res. 14: 4053-4058 (2008)

Yokoo H, Tanaka Y, Nobusawa S, Nakazato Y, Ohgaki H. Immunohistochemical and ultrastructural characterization of brain tumors in S100beta-v-erbB transgenic rats. Neuropathology, 28: 591-598 (2008)

Zawlik I, Vaccarella S, Kita D, Mittelbronn M, Franceschi S, Ohgaki H. Promoter methylation and polymorphisms of the MGMT gene in glioblastomas: a population-based study. Neuroepidemiology 32: 21-29 (2009)

Zawlik I, Kita D, Vaccarella S, Mittelbronn M, Franceschi, S, Ohgaki H. Common polymorphisms in the MDM2 and TP53 genes and the relationship between TP53 mutations and patient outcomes in glioblastomas. Brain Pathology, 19: 188-194 (2009)

Watanabe T, Nobusawa S, Lu S, Huang J, Mittelbronn M, Ohgaki H. Mutational inactivation of the Nijmegen Breakage Syndrome gene (NBS1) in glioblastomas is associated with multiple TP53 mutations. J. Neuropathol. Exp. Neurol. 68: 210-215 (2009)

Watanabe T, Nobusawa S, Kleihues P, Ohgaki H. IDH1 mutations are early events in the development of astrocytomas and oligodendrogliomas. Am J Pathology 174: 1149-1153 (2009)

Huang J, Pang J, Watanabe T, Ng H-K, Ohgaki H. Whole genome amplification for array comparative genomic hybridization using DNA extracted from formalin-fixed paraffin-embedded histological sections. Journal of Molecular Diagnostics 11: 109-116 (2009)

Kita D, Ciernik I, Vaccarella S, Franceschi S, Kleihues P, Lutolf UM, Ohgaki H. Age as predictive factor in glioblastomas: population-based study. Neuroepidemiology 33: 17-22 (2009)

Sun X, Huang J, Homma T, Kita D, Klocker H, Schafer G, Boyle P, Ohgaki H. Genetic alterations in the PI3K pathway in prostate cancer. Anticancer Res 29: 1739-1743 (2009)

Watanabe T, Vital A, Nobusawa S, Kleihues P, Ohgaki H. Selective acquisition of IDH1 R132C mutations in astrocytomas associated with Li-Fraumeni syndrome. Acta Neuropathol 117: 653-656 (2009)

Nobusawa S, Watanabe T, Kleihues P, Ohgaki H. IDH1 mutations as molecular signature and predictive factor of secondary glioblastomas. Clinical Cancer Res in press

BOOK CHAPTERS AND REVIEWS

Ohgaki H. Brain Cancer. In: Prognosis in Advanced Cancer. Glare P, Christakis NA (eds.) Oxford University Press pp. 201-213 (2008)

Ohgaki H. Epidemiology of brain tumors. Methods Mol. Biol. 472: 323-342 (2009)

Ohgaki H. and Kleihues P. Genetic alterations and signaling pathways in the evolution of gliomas. Cancer Science, submitted.

Section Head

Dr Silvia Franceschi

Section of Infections (inf)

The New Section of Infections (INF) comprises two Groups: the Infections and Cancer Epidemiology Group (ICE) and the Infections and Cancer Biology Group (ICB). The reorganisation of the scientific structure of IARC has therefore left the situation of ICE and ICB unchanged, as they were together in the Epidemiology and Biology Cluster before 2009.

Persistent infection with viruses, bacteria and parasites account for approximately 20% of the cancer burden worldwide, with less developed countries being the hardest hit. Infections also represent, or might represent in the future, some of the most preventable cancer causes through immunisation or early detection. Table 1 summarises the infectious agents and the different aspects of the infection/cancer relationship currently under study in INF.

Not all of the topics listed in Table 1 are covered by both Groups. ICB, for instance, is focused on HPV to an even greater extent than is ICE, although it also works on EBV and Merkel cell polyomavirus. Although ICE has never performed large epidemiological studies of non-melanomatous skin cancer, it has collaborated very closely with ICB on the association between cutaneous HPV and squamous cell carcinoma of the conjunctiva.

ICE is more active than ICB in the study of other cancer-associated infections that have either been present in the IARC portfolio for years (*Helicobacter*), or were brought to IARC by the present ICE Group Head (e.g., HIV and HCV). In particular, ICE is a world leader in the study of cancer excess among HIV-positive people. For consistency, some of the long-duration population-based studies previously established in ICE continued with the same extramural laboratories they started with. Similarly, the attractiveness of the ICB laboratory has successfully led to extra-

mural collaborations with distinguished epidemiologists and clinicians.

With respect to aspects under study, some are exclusive to ICB (e.g., transformation mechanisms) or ICE (worldwide distribution and trends of cancer-associated infections). Collaborations on other relevant aspects (the role of innate and acquired immunity, the impact of different HPV variants) are becoming possible along with the increasing availability at ICB of tests suitable for large-scale application.

Regardless of the infectious agent or the aspect under study, one of the great assets of INF is the collaboration on methodological issues. It has become routine for ICB to provide advice to ICE regarding decisions on biological protocol aspects, and for ICE to provide statistical assistance to ICB in its protocols and publications.

Additional collaborations are ongoing with other Sections, notably the Sections of Early Detection and Prevention (EDP), Nutrition and Metabolism (NME), Genetics (GEN), Environment (ENV), Molecular Pathology (MPA) and Mechanisms of Carcinogenesis (MCA).

The over 100 publications produced by INF in 2008–2009 provide good evidence of the high productivity and width of topics and international collaborations entailed in projects coordinated by INF.

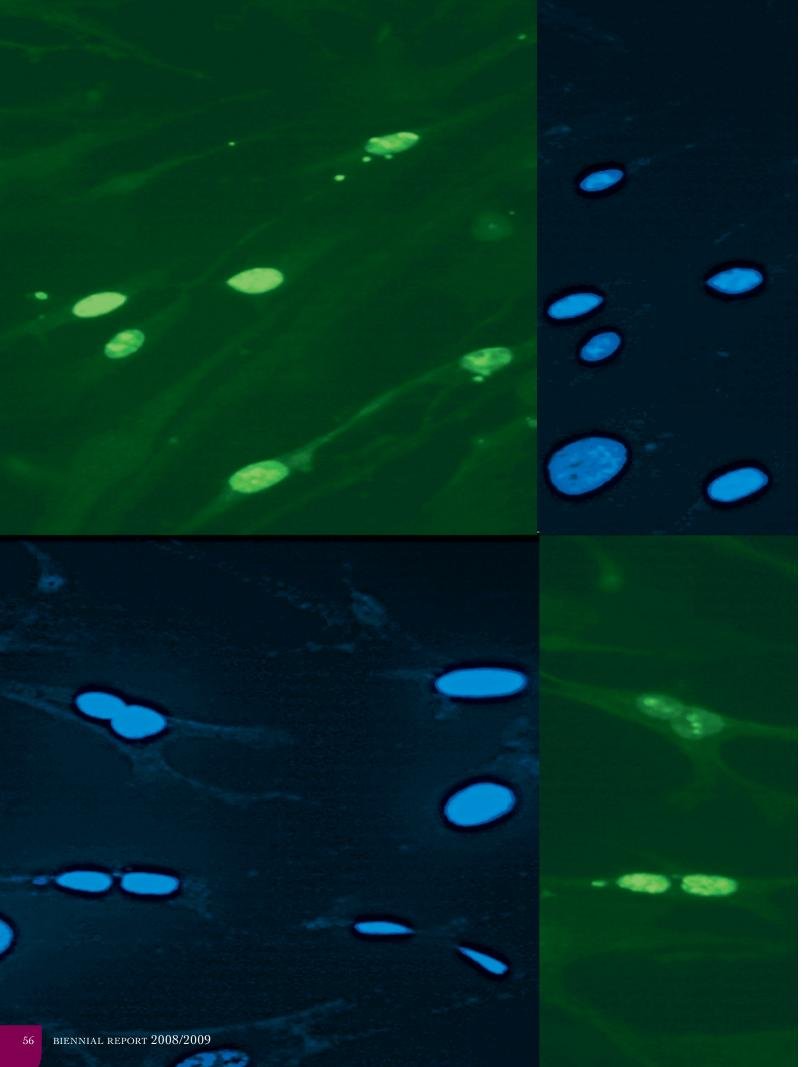
Table 1. Section of Infections Studies

Aspects under study

- · Worldwide distribution and trends over time of infections associated with cancer
- Range of tumours associated with infection and strength of the association
- Transformation mechanisms
- · Meaning of viral variants
- · Role of innate and acquired immunity
- New virological and bacteriological tests for epidemiological studies

Agents included

- Mucosal and cutaneous human papillomavirus (HPV) types
- · HIV, in combination with other viruses associated with cancer
- Helicobacter species
- Hepatitis B and C virus (HBV/HCV)
- Epstein Barr virus (EBV)
- Merkel cell polyomavirus



Infections and Cancer Biology Group (ICB)

Group Head

Dr Massimo Tommasino

Scientists

Dr Rosita Accardi Dr Tarik Gheit Dr Bakary Sylla

Technical Assistant

Ms Anne-Marie Aguelon (until November 2009)

Secretary

Ms Annick Rivoire

Visiting scientists and postdoctoral fellows

Dr Francisco Aguayo Gonzalez (October 2009-November 2009)

Dr Mojgan Bandehpour (October 2009-November 2009)

Dr Michele Galluccio (November 2008-March 2009)

Dr Raffaella Ghittoni (from March 2009)

Dr Uzma Hasan (until December 2009)

Dr Bahar Jafari (October 2009-November 2009)

Dr Valentina Lupato (August 2009-September 2009)

Dr Ruchi Shukla (May 2007-November 2009)

Dr Jiping Yue (July 2007-July 2010)

Dr Claudia Zannetti (January 2007-January 2010)

Students

Ms Jeanneke Arends (September 2008-December 2008)

Mr Sven Bergner (April 2008-July 2008)

Ms Sybil Bertrand (May 2008-July 2008)

Ms Chiara Camillo (May 2008-June 2008)

Ms Valeria Caneparo (September 2008-October 2008)

Ms Iris Cornet (October 2008-September 2009)

Ms Marion Creveaux (May 2008-September 2008)

Ms Ikbal Fathallah (until January 2010)

Ms Hanna Johansson (February 2008-June 2008)

Ms Marine Malfroy (September 2008-February 2009)

Ms Roccchina Miglionico (October 2008-December 2008)

Ms Caroline Odenwald (September 2009-December 2009)

Ms Peggy Parroche (February 2008-February 2010)

Ms Marion Peyressatre (May 2009-September 2009)

Ms Alice Poli (February 2008-November 2008)

Ms Hanna Rövenich (June 2008-August 2008)

Ma Dana Dalina (la cara 2000 Academia 2000)

Ms Rosa Rubino (January 2009-September 2009)

Mr Jean-Baptiste Ruer (March 2008-April 2008)

Mr Djamel Saidj (January 2009-March 2009 & August

2009-July 2010)

Dr Mariafrancesca Scalise (May 2009-May 2010)

Mr Sinto Sebastian (until March 2008)

Ms Maha Siouda (January 2009-March 2009 & August

2009-July 2010)

Ms Giuliana Ventriglia (May 2009-July 2009)

It is well established that approximately 20% of human cancers worldwide are associated with infectious agents. In addition, new evidence supports the involvement of additional infectious agents in human carcinogenesis, which may add to this total. A sub-group of HPV types that infect the skin are suspected to be involved, together with ultraviolet radiation, in the development of non-melanoma skin cancer (NMSC). In addition, a recently-discovered human polyomavirus, Merkel Cell polyomavirus (MCPyV), is associated with a rare tumour, Merkel cell sarcoma.

The main goal of our Group is to establish a causal role of specific infectious agents in human cancer. Two complementary strategies are currently followed: (i) Functional studies to characterise the biological properties of specific infectious agents using *in vitro* and *in vivo* model systems; and (ii) Epidemiological studies to determine the presence of specific infectious agents in benign and malignant human lesions.

The rationale of our functional studies is based on the fact that viruses directly associated with human cancers have developed several mechanisms to efficiently evade immune surveillance and promote cellular transformation. Therefore, studies in the Group aim to characterise the ability of viruses to de-regulate cellular pathways involved in the immune response and cellular transformation in order to predict their oncogenic potential.

Regarding the epidemiological studies, we have generated novel human papillomavirus (HPV) detection assays with high throughput, sensitivity and specificity. Validation studies have shown that our assays significantly increased the HPV DNA detection rate, especially in multiple infections, in comparison to other well-validated and widely-used HPV detection methods. The development of these novel detection assays allowed us to initiate and complete several epidemiological studies.

Future plans of the Group include (i) extension of the functional studies to emerging oncogenic viruses, e.g. human Merkel cell polyomavirus and related viruses; (ii) developing novel detection assays for additional infectious agents; and (iii) expanding the epidemiological studies in collaboration with other groups from IARC and other institutes, including institutes from low-resource countries.

CUTANEOUS HPV TYPES

The skin-tropic HPV types from the genus beta of the HPV phylogenetic tree, also known as Epidermodysplasia verruciformis (EV) HPV types, are strongly suspected to be involved in NMSC. However, their direct role in human carcinogenesis is not yet fully proven. In addition, it is not yet known whether, as has been observed with mucosal HPV types, beta HPVs may be sub-grouped into low- and high-risk HPV types. To address these questions, we have initiated the characterisation of the biological properties of the main oncoproteins, E6 and E7, from several beta HPV types. Several experimental models have been used, ranging from primary keratinocytes to transgenic mice.

Our data show that certain beta HPV types (i.e. HPV24, 38 and 49) display transforming activities in comparison to other beta HPV types (i.e. HPV14, 22, 23 and 36), supporting the existence of low- and high-risk HPV types (*Gabet et al., 2008; *Bouvard et al., ongoing study). Studies on HPV38 have resulted in the identification of a novel viral mechanism of inactivation of p53. Unlike HPV16, HPV38 does not induce p53 degradation but rather promotes accumulation of a potent inhibitor of p53 transcriptional functions, Np73 (*Accardi et al., 2006). HPV38 E6 and E7 expression in the skin of transgenic mice using K10 promoter induced Np73 accumulation, cellular proliferation, hyperplasia and dysplasia in the epidermis (*Dong et al., 2005); *Accardi et al., 2006; *Dong et al., 2008). In conclusion, our functional studies support the role of certain beta HPV types in human carcinogenesis.

Mucosal HPV types and toll-like receptor signalling

Establishment of a chronic infection is a key event for virus-induced carcinogenesis. Several prospective studies, in which

HPV-positive women have been followedup for many years, have shown that HPV16 is able to persist much longer in the host than the other mucosal high-risk HPV types. Thus, the high carcinogenicity of HPV16 may be explained by its greater efficiency than the other mucosal highrisk HPV types in evading the immune system. We observed that the expression of a key player in innate immunity, Tolllike receptor 9 (TLR9), which senses double-stranded viral DNA, is strongly down-regulated by HPV16 E6 and E7 oncoproteins in several in vitro experimental models (*Hasan et al., 2007). Accordingly, immunohistochemical analyses revealed weak TLR9 expression in HPV-positive malignant cervical lesions, while strong TLR9 staining was detected in normal cervical tissues (*Hasan et al., 2007; ongoing studies). E6 and E7 from other mucosal high-risk HPV types, including HPV18, are less efficient than E6 and E7 from HPV16 in down-regulating TLR9 expression, while the mucosal lowrisk HPV6 E6 and E7 do not interfere at all with TLR9 transcription. Thus, the ability of the different HPV types to down-regulate TLR9 expression appears to correlate with their ability to persist.

Based on these data, we have extended our studies to cutaneous beta HPV types and other cancer-associated viruses to target the TLR9 signalling pathway.

PREVALENCE OF HPV INFECTIONS FROM DIFFERENT ANATOMICAL SITES IN HUMAN SPECIMENS

We have developed a novel assay for the detection of three different groups of HPV, namely (i) mucosal high-risk HPV types (n=19), (ii) mucosal low-risk HPV types (n=18) and (iii) beta and gamma cutaneous HPV types (n=31) (*Gheit et al., 2006; Gheit et al., 2007; Gheit et al., ongoing study). Due to the high sensitivity and versatility of our HPV detection assay, we were able to perform several epidemiological studies to evaluate the ability of HPV types (i)

to infect a specific anatomical site and/ or (ii) to promote carcinogenesis (*Dai et al., 2007; *Cazzaniga et al., 2008; *Rollison et al., 2008). Our data did not provide evidence for the role of the high-risk mucosal HPV types in breast carcinogenesis, but they do suggest a possible involvement of these viruses in a small percentage of oesophageal cancers. In addition, some of the cancer case studies aimed at determining the prevalence of specific mucosal high-risk HPV types in populations that have not yet been analysed (*Gheit et al., 2009; *Sideri et al., 2009).

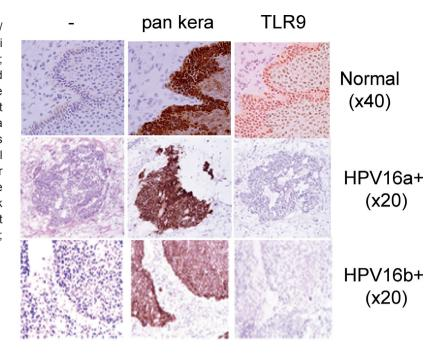


Figure 1. TLR9 is downregulated in HPV16-positive cervical cancers. Sections of normal and tumoral cervical tissues were stained by immuno-histochemistry for pan keratin or TLR9. No TLR9 expression was detected in cervical cancer of two different donors (HPV16a+ and HPV16b+).

The ICB Group is grateful to the following for their collaboration in its projects:

Christophe Caux, Centre Léon-Bérard, Lyon, France

Massimiliano Cazzaniga, Fausto Chiesa, Mario Sideri and Umberto Veronesi, European Institute of Oncology, Milan, Italy

Christine Clavel and Philippe Birembaut, Hôpital de la Maison Blanche, Reims, France

Charles Dumontet, Hôpital Edouard Herriot, Lyon, France

Lutz Gissmann, DKFZ, Heidelberg, Germany

Thomas Iftner, University of Tübingen, Germany

Susanne Krüger Kjær, Institute of Cancer Epidemiology, Copenhagen, Denmark

Evelyne Manet, Ecole Normale Supérieure, Lyon, France

Jacqueline Marvel, Immunité, INSERM U851 Lyon, France

Michael Pawlita, DKFZ, Heidelberg, Germany

Dana Rollison, Lee Moffitt Cancer Center, Tampa, FL, USA

Levana Sherman, Sackler School of Medicine, Tel Aviv, Israel

Ingeborg Zehbe, Regional Cancer Care, Thunder Bay, Canada

Fabien Zoulim, INSERM U871, Lyon, France

REFERENCES

*Accardi R, Dong W, Smet A, Cui R, Hautefeuille A, Gabet AS, Sylla BS, Gissmann L, Hainaut P, Tommasino M (2006). Skin human papillomavirus type 38 alters p53 functions via accumulation of _Np73. EMBO Rep., 7: 334-40.

*Cazzaniga M, Gheit T, Casadio C, Khan N, Macis D, Valenti F, Miller MJ, Sylla BS, Akiba S, Bonanni B, Decensi A, Veronesi U, Tommasino M (2009). Analysis of the presence of cutaneous and mucosal papillomavirus types in ductal lavage fluid, milk and colostrum to evaluate its role in breast carcinogenesis. Breast Cancer Res. Treat., 114:599-605.

*Dai M, Zhang WD, Clifford G, Gheit T, He BC, Michael K, Waterboer T, Hainaut P and Tommasino M, Franceschi S (2007). Human papillomavirus infection among 100 oesophageal cancer cases in the People's Republic of China. Int. J. Cancer, 121: 1396-8

*Dong W, Klotz U, Accardi R, Caldeira S, Tong WM, Wang ZQ, Jansen L, Dürst M, Sylla BS, Gissmann L, Tommasino M (2005). Skin hyperproliferation and susceptibility to chemical carcinogenesis in transgenic mice expressing E6 and E7 of human papillomavirus type 38. J. Virol., 79: 14899-908.

*Dong W, Arpin C, Accardi R, Gissmann L, Sylla BS, Marvel J and Tommasino M (2008). Loss of p53 or p73 in human papillomavirus type 38 E6 and E7 transgenic mice partially restores the UV-activated cell cycle checkpoints. Oncogene, 27: 2923-8.

*Gabet AS, Accardi R, Bellopede A, Popp S, Boukamp P, Sylla BS, Londoño-Vallejo JA, Tommasino M (2008). Impairment of the telomere/ telomerase system and genomic instability are associated with keratinocyte immortalization induced by the skin Human Papillomavirus type 38. FASEB J., 22: 622-32.

*Gheit T, Landi S, Gemignani F, Snijders PJF, Vaccarella S, Franceschi S, Canzian F, Tommasino M (2006). Development of a sensitive and specific multiplex PCR method combined with DNA microarray to detect high-risk mucosal human papillomavirus types. J. Clin. Microbiol., 44: 2025-31

*Gheit T, Billoud G, de Koning MNC, Gemignani F, Forslund O, Sylla BS, Vaccarella S, Franceschi S, Landi S, Quint WGV, Canzian F, Tommasino M (2007). Development of a sensitive and specific multiplex PCR method combined with DNA microarray primer extension to detect beta-papillomavirus types. J. Clin. Microbiol.. 45: 2537-44.

*Gheit T, Vaccarella S, Schmitt M, Pawlita M, Franceschi S, Sankaranarayanan R, Sylla BS, Tommasino M, Gangane N (2009). Prevalence of human papillomavirus types in cervical and oral cancers in central India. Vaccine, 27: 636-9.

*Hasan UA, Bates E, Takeshita F, Biliato A, Accardi R, Bouvard V, Mansour M, Vincent I, Gissmann L, Iftner T, Sideri M, Stubenrauch F, Tommasino M (2007). TLR9 expression and function is abolished by the cervical cancer-associated human papillomavirus type 16. J. Immunol., 178: 3186-97.

*Rollison DE, Pawlita M, Giuliano AR, Iannacone MR, Sondak VK, Messina JL, Cruse CW, Fenske NA, Glass LF, Kienstra M, Michael KM, Waterboer T, Gheit T, Tommasino M (2008). Measures of cutaneous human papillomavirus infection in normal tissues as biomarkers of HPV in corresponding nonmelanoma skin cancers. Int. J. Cancer, 123: 2337-42.

*Sideri M, Cristoforoni P, Casadio C, Boveri S, Igidbashian S, Schmitt M, Gheit T, Tommasino M (2009). Distribution of human papillomavirus genotypes in invasive cervical cancer in Italy: A representative, single institution case series. Vaccine, 27: A30-A33.

PUBLICATIONS

Aubin F, Gheit T, Prétet JL, Tommasino M, Mougin C, Chosidow O (2009). Presence and persistence of human papillomavirus types 1, 2 and 4 on emery cardboards after scraping off plantar warts. J. Am. Acad. Dermatol. (in press).

Cardone RA, Busco G, Bellizzi A, Cafarelli A, Monterisi S, Greco MR, Carratù P, Casavola V, Paradiso A, Tommasino M, Reshkin SJ (2008). HPV16 E7-dependent transformation activates NHE1 through a PKA-RhoA-induced inhibition of p38alpha. PloS One, 3(10):e3529.

Cazzaniga M, Gheit T, Casadio C, Khan N, Macis D, Valenti F, Miller MJ, Sylla BS, Akiba S, Bonanni B, Decensi A, Veronesi U, Tommasino M (2009). Analysis of the presence of cutaneous and mucosal papillomavirus types in ductal lavage fluid, milk and colostrum to evaluate its role in breast carcinogenesis. Breast Cancer Res. Treat., 114:599-605.

Cordano P, Gillan V, Bratlie S, Bouvard V, Banks L, Tommasino M, Campo MS (2008). The E6E7 oncoproteins of cutaneous human papillomavirus type 38 interfere with the interferon pathway. Virology, 377:

Dell'Oste V, Azzimonti B, Mondini M, De Andrea M, Borgogna C, Mesturini R, Accardi R, Tommasino M, Landolfo S, Dianzani U, Gariglio M (2008). Altered expression of UVB-induced cytokines in human papillomavirus (HPV)-immortalized epithelial cells. J. Gen. Virol., 89: 2461-6.

Dong W, Arpin C, Accardi R, Gissmann L, Sylla BS, Marvel J and Tommasino M (2008). Loss of p53 or p73 in human papillomavirus type 38 E6 and E7 transgenic mice partially restores the UV-activated cell cycle checkpoints. Oncogene, 27: 2923-8.

Gabet AS, Accardi R, Bellopede A, Popp S, Boukamp P, Sylla BS, Londoño-Vallejo JA, Tommasino M (2008). Impairment of the telomere/telomerase system and genomic instability are associated with keratinocyte immortalization induced by the skin Human Papillomavirus type 38. FASEB J., 22: 622-32.

Galluccio M, Pochini L, Amelio L, Accardi R, Tommasino M, Indiveri C (2009). Over-expression in E. coli and purification of the human OCTN1 transport protein. Protein Expr. Purif. [Epub ahead of print]

Gheit T, Vaccarella S, Schmitt M, Pawlita M, Franceschi S, Sankaranarayanan R, Sylla BS, Tommasino M, Gangane N (2009). Prevalence of human papillomavirus types in cervical and oral cancers in central India. Vaccine, 27: 636-9.

Keita N, Clifford GM, Koulibaly M, Douno K, Kabba I, Haba M, Sylla BS, van Kemenade FJ, Snijders PJ, Meijer CF, Franceschi S (2009). HPV infection in women with and without cervical cancer in Conakry, Guinea. Br. J. Cancer, 101: 202-208.

Lee K, Magalhaes I, Clavel C, Briolat J, Birembaut P, Tommasino M, Zehbe I (2008). Human papillomavirus 16 E6, L1, L2 and E2 gene variants in cervical lesion progression. Virus Res., 131: 106-10.

Massimi P, Thomas M, Bouvard V, Ruberto I, Campo S, Tommasino M, Banks L (2008). Comparative transforming potential of different Human Papillomaviruses associated with non-melanoma skin cancer. Virology, 371: 374-9.

Rollison DE, Pawlita M, Giuliano AR, Iannacone MR, Sondak VK, Messina JL, Cruse CW, Fenske NA, Glass LF, Kienstra M, Michael KM, Waterboer T, Gheit T, Tommasino M (2008). Measures of cutaneous human papillomavirus infection in normal tissues as biomarkers of HPV in corresponding nonmelanoma skin cancers. Int. J. Cancer, 123: 2337-42.

Rubio I, Bolchi A, Moretto N, Canali E, Gissmann L, Tommasino M, Müller M, Ottonello S (2009). Potent anti-HPV immune responses induced by tandem repeats of the HPV16 L2 (20—38) peptide displayed on bacterial thioredoxin. Vaccine, 27: 1949-56.

Ruer JB, Pépin L, Gheit T, Vidal C, Kantelip B, Tommasino M, Prétet JL, Mougin C, Aubin F (2009). Detection of alpha- and beta-human papillomavirus (HPV) in cutaneous melanoma: a matched and controlled study using specific multiplex PCR combined with DNA microarray primer extension. Exp. Dermatol. [Epub ahead of print]

Sebastian S, Azzariti A, Accardi R, Conti D, Pilato B, LaCalamita R, Porcelli L, Simone GM, Tommasi S, Tommasino M, Paradiso A (2008). Validation of gefitinib effectiveness in a broad panel of head and neck squamous carcinoma cells. Int. J. Mol. Med., 21: 809-17.

Sideri M, Cristoforoni P, Casadio C, Boveri S, Igidbashian S, Schmitt M, Gheit T, Tommasino M (2009). Distribution of human papillomavirus genotypes in invasive cervical cancer in Italy: A representative, single institution case series. Vaccine, 27: A30-A33.

Textor S, Dürst M, Jansen L, Accardi R, Tommasino M, Trunk MJ, Porgador A, Watzl C, Gissmann L, Cerwenka A (2008). Activating NK cell receptor ligands are differentially expressed during progression to cervical cancer. Int. J. Cancer, 123: 2343-53.

Tommasino M, Accardi R, Hasan U (2008). Early genes of human papillomaviruses. In Encyclopedia of Cancer, Springer (in press)

Zehbe I, Richard C, DeCarlo C, Shai A, Lambert PF, Lichtig H, Tommasino M, Sherman L (2009). Human papillomavirus 16 E6 variants differ in their dysregulation of human keratinocyte differentiation and apoptosis. Virology, 383: 69-77.

Infections and Cancer Epidemiology Group (ICE)

Group Head

Dr Silvia Franceschi

Scientists

Dr Gary Clifford

Dr Hugo De Vuyst (November 2006–June 2009)

Mr Martyn Plummer

Dr Salvatore Vaccarella

Expertise Transfer Fellow

Dr Robert Biggar (June 2009-October 2009)

Visiting Scientist

Dr Christian Partensky (September 2009-February 2010)

Dr Julian Peto (from December 2009)

Special Services Agreement

Ms Annie Arslan (June 2009-November 2009)

Data Managers

Mr Didier Colin

Ms Sophie Pallardy (from April 2009)

Ms Vanessa Tenet (from August 2009)

Secretariat

Ms Sylvie Nouveau

Ms Trudy Perdrix-Thoma (Group Secretary)

Postdoctoral fellows

Dr Catherine de Martel (July 2008-December 2009)

Dr Bolormaa Dondog (September 2008-September 2010)

Dr Rebecca Howell-Jones (September 2009-August 2010)

Dr Ni Li (June 2009-September 2009)

Dr Syed Ahsan Raza (May 2009-September 2009)

Students

Mr Jean-Damien Combes (May 2009-November 2009)

Mr Mauro Lise (September 2008-March 2010)

Ms Sheena Sullivan (June 2009-September 2009)

HUMAN PAPILLOMAVIRUS (HPV)

The study of HPV, the necessary cause of cervical cancer, has been the main focus of the Infections and Cancer Epidemiology Group (ICE) in the last two years and has led to 25 published articles, as well as several in press, on related topics.

The successful introduction of vaccines against HPV, as well as HPV-based testing, presupposes accurate knowledge of the infection burden and type-specific distribution of HPV types in different parts of the world. In order to address this issue and fill knowledge gaps on this subject, ICE has carried out in the last two years new population-based HPV prevalence surveys among women with and without cervical cancer in six world areas (*Bardin et al., 2008; *Dondog et al., 2008; *Keita et al., 2009; *Sherpa et al., 2009) (Figure 1). HPV testing is also in progress for an additional study site in Iran.

The existence of populations in which HPV prevalence does not diminish in middle-aged women is one of the most important discoveries of the IARC HPV Prevalence Surveys (Figure 2).

Meta-analyses of women with and without cervical cancer, as well as cancers of the anogenital tract, have also been carried out or updated. This has resulted in publications showing that worldwide HPV16/18 prevalence in cervical cancer is indeed more similar than initially expected, lending further credence to the universal efficacy of the HPV vaccines currently available (*Schiffman et al., 2009). A meta-analysis on anogenital cancers further suggested that approximately 40% of vulvar, 70% of vaginal and 84% of anal carcinoma may be prevented by current HPV vaccines against HPV16/18 (*De Vuyst et al., 2009).

INTERNATIONAL COLLABORATION ON CERVICAL CANCER

During this period, we have brought to fruition two collaborative manuscripts on the role of sexual behaviour in cervical cancer risk (*International Collaboration of Epidemiological Studies of Cervical

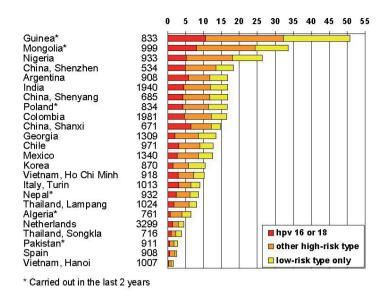


Figure 1. Prevalence of cervical HPV DNA in sexually active women. IARC HPV Prevalence Surveys, 1995-2009.

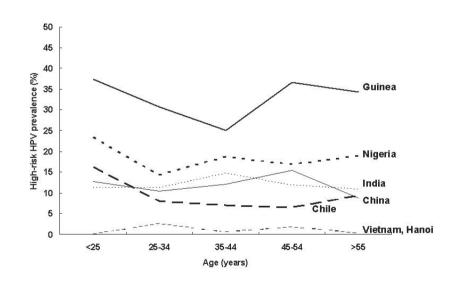


Figure 2. Age-specific prevalence of high-risk HPV types in some less-developed countries. IARC HPV Prevalence Surveys (*Franceschi et al., 2006).

Cancer, 2009; *Louie et al., 2009). The risk of cervical cancer increased with lifetime number of sexual partners, as expected. We also highlighted, however, the association with early age at first sexual intercourse after careful adjustment for confounding factors. It is conceivable that age at first intercourse

is related to invasive cervical cancer risk through HPV acquisition. One possibility is that cervical cancer risk may increase with duration of HPV infection. It is likely that women who have earlier first sexual intercourse are also exposed to HPV earlier, and might have longer duration of infection.

BAYESIAN MODELS APPLIED TO CANCER ETIOLOGY

A natural history model for infection and clearance of HPV infection in the ASCUS-LSIL Triage Study (ALTS) demonstrated that distinct HPV types act as independent agents with no impact on incidence or clearance of other types (*Plummer et al., 2007). Further investigation of the determinants of HPV persistence showed that, contrary to some recent claims, newly appearing infections clear equally well among older and younger women (*Maucort-Boulch et al., 2009). Therefore, for persistent infection old age is a proxy of "old age" of HPV infection (i.e. a poor prognostic factor).

Human immunodeficiency virus/ acquired immune deficiency syndrome (HIV/AIDS)

Cancer risk in people with HIV/AIDS (PWHA) is a subject of great importance to ICE now that PWHA have improved survival as a result of highly active antiretroviral therapy (HAART). ICE has used record-linkage and cohort studies in Switzerland and Italy to achieve both an adequate study power for uncommon neoplasms(e.g.hepatocellularcarcinoma, Hodgkin lymphoma) and accurate information on markers of immunity and use of HAART (10 publications in 2008-2009 and several in press). A second line of research has focused on the way HIV infection modifies the cancer potential of HPV infections in countries at very highrisk for both infections (i.e., Kenya and Uganda) (*De Vuyst et al., 2008).

Significantly elevated risks in PWHA versus the general population were found for Hodgkin lymphoma, hepatocellular carcinoma, cancers of the cervix, anus, liver, lip, mouth and pharynx, trachea and lung, multiple myeloma and nonmelanomatous skin cancer (*Dal Maso et al., 2009). The incidence of non-Hodgkin lymphoma and Kaposi sarcoma were shown to have greatly decreased in the HAART era (*Polesel et al., 2008; *Franceschi et al., 2008). HAART use was associated with a substantial weakening of the predictive value of CD4+ cell count. supporting the strong efficacy of HAART regardless of the degree of immune

impairment when treatment begins. The beneficial effect remained strong up to 10 years after HAART initiation (*Polesel et al., 2008; *Franceschi et al., 2008). Hodgkin lymphoma risk did not appear to be increasing in recent years among PWHA using HAART, and the best predictive marker was low CD4+/CD8+ ratio (*Clifford et al., 2009). In a matched nested case-control study, lower CD4+ cell counts were shown for the first time to be significantly associated with hepatocellular carcinoma risk (*Clifford et al., 2008). Excess risks for cervical cancer among PWHA are particularly high in Italy (*Dal Maso et al., 2009) as also reported in Spain. Although access to HAART is widespread, cervical screening among HIV-positive women needs to be improved.

REFERENCE LIST

Bardin A, Vaccarella S, Clifford GM, Lissowska J, Rekosz M, Bobkiewicz P, Kupryjanczyk J, Krynicki R, Jonska-Gmyrek J, Danska-Bidzinska A, Snijders PJ, Meijer CJ, Zatonski W, Franceschi S (2008) Human papillomavirus infection in women with and without cervical cancer in Warsaw, Poland. Eur J Cancer 44: 557-564

Clifford GM, Rickenbach M, Lise M, Dal ML, Battegay M, Bohlius J, Boffi El AE, Karrer U, Jundt G, Bordoni A, Ess S, Franceschi S (2009) Hodgkin lymphoma in the Swiss HIV Cohort Study. Blood 113: 5737-5742

Clifford GM, Rickenbach M, Polesel J, Dal Maso L, Steffen I, Ledergerber B, Rauch A, Probst-Hensch NM, Bouchardy C, Levi F, Franceschi S, Swiss HIV Cohort Study (2008) Influence of HIV-related immunodeficiency on the risk of hepatocellular carcinoma. AIDS 22: 2135-2141

Dal Maso L, Polesel J, Serraino D, Lise M, Piselli P, Falcini F, Russo A, Intrieri T, Vercelli M, Zambon P, Tagliabue G, Zanetti R, Federico M, Limina RM, Mangone L, De L, V, Stracci F, Ferretti S, Piffer S, Budroni M, Donato A, Giacomin A, Bellu F, Fusco M, Madeddu A, Vitarelli S, Tessandori R, Tumino R, Suligoi B, Franceschi S (2009) Pattern of cancer risk in persons with AIDS in Italy in the HAART era. Br J Cancer 100: 840-847

De Vuyst, H., Clifford, G. M., Li, N., and Franceschi, S (2009) HPV infection in Europe. Eur J Cancer (In Press)

De Vuyst H, Gichangi PB, Estambale B, Njuguna E, Franceschi S, Temmerman M (2008) Human papillomavirus types in women with invasive cervical carcinoma by HIV status in Kenya. Int J Cancer 122: 244-246

Dondog B, Clifford GM, Vaccarella S, Waterboer T, Unurjargal D, Avirmed D, Enkhtuya S, Kommoss F, Wentzensen N, Snijders PJ, Meijer CJ, Franceschi S, Pawlita M (2008) Human papillomavirus infection in Ulaanbaatar, Mongolia: a population-based study. Cancer Epidemiol Biomarkers Prev 17: 1731-1738

Franceschi S, Dal Maso L, Rickenbach M, Polesel J, Hirschel B, Cavassini M, Bordoni A, Elzi L, Ess S, Jundt G, Mueller N, Clifford GM, the Swiss HIV Cohort Study (2008) Kaposi sarcoma incidence in the Swiss HIV Cohort Study before and after highly active antiretroviral therapy. Br J Cancer 99: 800-804

Franceschi S, Herrero R, Clifford GM, Snijders PJ, Arslan A, Anh PT, Bosch FX, Ferreccio C, Hieu NT, Lazcano-Ponce E, Matos E, Molano M, Qiao YL, Rajkumar R, Ronco G, de Sanjose S, Shin HR, Sukvirach S, Thomas JO, Meijer CJ, Munoz N, and the IARC HPV Prevalence Surveys Study Group (2006) Variations in the age-specific curves of human papillomavirus prevalence in women worldwide. Int J Cancer 119: 2677-2684

International Collaboration of Epidemiological Studies of Cervical Cancer (2009) Cervical carcinoma and sexual behavior: collaborative reanalysis of individual data on 15,461 women with cervical carcinoma and 29,164 women without cervical carcinoma from 21 epidemiological studies. Cancer Epidemiol Biomarkers Prev 18: 1060-1069

Keita N, Clifford GM, Koulibaly M, Douno K, Kabba I, Haba M, Sylla BS, van Kemenade FJ, Snijders PJ, Meijer CJ, Franceschi S (2009) HPV infection in women with and without cervical cancer in Conakry, Guinea. Br J Cancer 101: 202-208

Louie KS, de Sanjose S, Diaz M, Castellsague X, Herrero R, Meijer CJ, Shah K, Franceschi S, Munoz N, Bosch FX (2009) Early age at first sexual intercourse and early pregnancy are risk factors for cervical cancer in developing countries. Br J Cancer 100: 1191-1197

Maucort-Boulch, D., Plummer, M., Castle, P. E., Demuth, F, Safaeian, M., Wheeler, C., and Schiffman, M (2009) Predictors of human papillomavirus persistence among women with equivocal or mildly abnormal cytology. Int J Cancer In Press

Plummer M, Schiffman M, Castle PE, Maucort-Boulch D, Wheeler CM (2007) A 2-year prospective study of human papillomavirus persistence among women with a cytological diagnosis of atypical squamous cells of undetermined significance or low-grade squamous intraepithelial lesion. J Infect Dis 195: 1582-1589

Polesel J, Clifford GM, Rickenbach M, Dal Maso L, Battegay M, Bouchardy C, Furrer H, Hasse B, Levi F, Probst-Hensch NM, Schmid P, Franceschi S, the Swiss HIV Cohort Study (2008) Non-Hodgkin lymphoma incidence in the Swiss HIV Cohort Study before and after highly active antiretroviral therapy. AIDS 22: 301-306

Schiffman M, Clifford G, Buonaguro FM (2009)
Classification of weakly carcinogenic human papillomavirus types: addressing the limits of epidemiology at the borderline. Infect Agent Cancer 4: 8

Sherpa, ATL., Clifford, G., Vaccarella, S., Shrestha, S., Nygard, N., Karki, BS., Snijders, P., Meijer, C., and Franceschi, S (2009) Human papillomavirus infection in women with and without cervical cancer in Nepal. Cancer Causes Control (Submitted)

PUBLICATIONS

Banura C, Franceschi S, van Doorn LJ, Arslan A, Kleter B, Wabwire-Mangen F, Mbidde EK, Quint W, Weiderpass E. Prevalence, incidence and clearance of human papillomavirus infection among young primiparous pregnant women in Kampala, Uganda. Int J Cancer 123: 2180-2187 (2008)

Banura C, Franceschi S, van Doorn LJ, Arslan A, Wabwire-Mangen F, Mbidde EK, Quint W, Weiderpass E. Infection with human papillomavirus and HIV among young women in Kampala, Uganda. J Infect Dis 197: 555-562 (2008)

Banura C, Franceschi S, van Doorn LJ, Wabwire-Mangen F, Mbidde EK, Weiderpass E. Detection of cervical human papillomavirus infection in filter paper samples: a comparative study. J Med Microbiol 57: 253-255 (2008)

Bardin A, Vaccarella S, Clifford GM, Lissowska J, Rekosz M, Bobkiewicz P, Kupryja_czyk J, Krynicki R, Jonska-Gmyrek J, Danska-Bidzinska A, Snijders PJF, Meijer CJLM, Zatonski W, Franceschi S. Human papillomavirus infection in women with and without cervical cancer in Warsaw, Poland. Eur J Cancer 44: 557-564 (2008)

Bidoli E, Talamini R, Zucchetto A, Bosetti C, Negri E, Lenardon O, Dal Maso L, Polesel J, Montella M, Franceschi S, Serraino D, La Vecchia C. Dietary vitamins E and C and prostate cancer risk. Acta Oncol 18: 1-5 (2009)

Bidoli E, Talamini R, Zucchetto A, Polesel J, Bosetti C, Negri E, Maruzzi D, Montella M, Franceschi S, La Vecchia C. Macronutrients, fatty acids, cholesterol and renal cell cancer risk. Int J Cancer 122: 2586-2589 (2008)

Bosetti C, Gallus S, Talamini R, Montella M, Franceschi S, Negri E, La Vecchia C. Artificial sweeteners and the risk of gastric, pancreatic and endometrial cancers in Italy. Cancer Epidemiol Biomarkers Prev 18: 2235-2238 (2009)

Bosetti C, Gallus S, Peto R, Negri E, Talamini R, Tavani A, Franceschi S, La Vecchia C. Tobacco smoking, smoking cessation and cumulative risk of upper aerodigestive tract cancers. Am J Epidemiol 167: 468-473 (2008)

Bravi F, Scotti L, Bosetti C, Zucchetto A, Talamini R, Montella M, Greggi S, Pelucchi C, Negri E, Franceschi S, La Vecchia C. Food groups and endometrial cancer risk: a case-control study from Italy. Am J Obstet Gynecol 200: 293.e1-293.e7 (2009)

Canzian F, Franceschi S, Plummer M, van Doorn LJ, Lu Y, Gioia-Patricola L, Vivas J, Lopez G, Severson RK, Schwartz AG, Muñoz N, Kato I. Genetic polymorphisms in mediators of inflammation and gastric precancerous lesions. Eur J Cancer Prev 17: 178-183 (2008) Clifford GM, Franceschi S. Cancer risk in HIV-infected persons: influence of CD4+ count. Future Oncol 5: 669-678 (2009)

Clifford GM, Rickenbach M, Lise M, Dal Maso L, Battegay M, Bohlius J, Boffi El Amari E, Karrer U, Jundt G, Bordoni A, Ess S, Franceschi S and the Swiss HIV Cohort Study. Hodgkin lymphoma in the Swiss HIV Cohort Study. Blood 113: 5737-5742 (2009)

Clifford GM, Franceschi S. Members of the human papillomavirus type 18 family (alpha-7 species) share a common association with adenocarcinoma of the cervix [letter]. Int J Cancer 122: 1684-1685 (2008)

Clifford GM, Rickenbach M, Polesel J, Dal Maso L, Steffen I, Ledergerber B, Rauch A, Probst-Hensch NM, Bouchardy C, Levi F, Franceschi S and the Swiss HIV Cohort Study. Influence of HIV-related immunodeficiency on the risk of hepatocellular carcinoma. AIDS 22: 2135-2141 (2008)

Collaborative Group on Epidemiological Studies of Ovarian Cancer (Franceschi S). Ovarian cancer and oral contraceptives: collaborative reanalysis of data from 45 epidemiological studies including 23,457 women with ovarian cancer and 87,303 controls. Lancet 371: 303-14 (2008)

Dal Maso L, Bosetti C, La Vecchia C, Franceschi S. Risk factors for thyroid cancer: an epidemiological review focused on nutritional factors. Cancer Causes Control 20: 75-86 (2009)

Dal Maso L, Polesel J, Serraino D, Lise M, Piselli P, Falcini F, Russo A, Intrieri T, Vercelli M, Zambon P, Tagliabue G, Zanetti R, Federico M, Limina RM, Mangone L, De Lisi V, Stracci F, Ferretti S, Piffer S, Budroni M, Donato A, Giacomin A, Bellù F, Fusco M, Madeddu A, Vitarelli S, Tessandori R, Tumino R, Suligoi B, Franceschi S, for the Cancer and AIDS Registries Linkage (CARL) Study. Pattern of cancer risk in persons with AIDS in Italy in the HAART era. Br J Cancer 100: 840-847 (2009)

Dal Maso L, Lise M, Zambon P, Crocetti E, Serraino D, Ricceri F, Vercelli M, De Lisi V, Tagliabue G, Federico M, Falcini F, Cassetti T, Donato A, Fusco M, Budroni M, Ferretti S, Tumino R, Piffer S, Bellù F, Mangone L, Giacomin A, Vitrarelli S, Franceschi S. Incidence of primary liver cancer in Italy between 1988 and 2002: an age-period-cohort analysis. Eur J Cancer 44: 285-292 (2008)

Dal Maso L, Zucchetto A, Talamini R, Serraino D, Stocco CF, Vercelli M, Falcini F, Franceschi S. Effect of obesity and other lifestyle factors on mortality in women with breast cancer [abstract]. Ann Oncol 19(Suppl9): 96-97 (2008)

Dal Maso L, Zucchetto A, Talamini R, Serraino D, Stocco CF, Vercelli M, Falcini F, Franceschi S, for the Prospective Analysis of Case-control sudies on Environmental factors and health (PACE) study group. Effect of obesity and other lifestyle factors on

mortality in women with breast cancer. Int J Cancer 123: 2188-2194 (2008)

de Martel C, Franceschi S. Infections and cancer: established associations and new hypotheses. Crit Rev Oncol Hematol 70: 183-194 (2009)

de Martel C, Plummer M, Parsonnet J, van Doorn LJ, Franceschi S. Helicobacter species in cancers of the gallbladder and extra-hepatic bilary tract. Br J Cancer 100: 194-199 (2009)

de Sanjosé S, Mbisa G, Perez-Alvarez S, Sukvirach S, Hieu NT, Shin HR, Pham Anh TH, Thomas J, Lazcano E, Matos E, Herrero R, Muñoz N, Molano M, Franceschi S, Whitby D. Geographic variation in the prevalence of Kaposi's sarcoma-associated herpesvirus and risk factors for transmission. J Infect Dis 199: 1449-1456 (2009)

de Sanjosé S, Benavente Y, Vajdic CM, Engels EA, Morton LM, Bracci PM, Spinelli JJ, Zheng T, Zhang Y, Franceschi S, Talamini R, Holly EA, Grulich AE, Cerhan JR, Hartge P, Cozen W, Boffetta P, Brennan P, Maynadié M, Cocco P, Bosch R, Foretova L, Staines A, Becker N, Nieters A. Hepatitis C and non-Hodgkin lymphoma among 4,784 cases and 6,269 controls from the InterLymph Consortium. J Clin Gastroenterol Hepatol 6: 451-458 (2008)

De Vuyst H, Clifford GM, Nascimento MC, Madeleine MM, Franceschi S. Prevalence and type distribution of human papillomavirus in carcinoma and intraepithelial neoplasia of the vulva, vagina and anus: a meta-analysis. Int J Cancer 124: 1626-1636 (2009)

De Vuyst H, Gichangi P, Estambale B. Njuguna E, Franceschi S, Temmerman M. Human papillomavirus types in women with invasive cervical carcinoma by HIV status in Kenya. Int J Cancer 122: 244-246 (2008)

De Vuyst H, Lillo F, Broutet N, Smith J. HIV, HPV and cervical dysplasia and cancer in the era of HAART. Eur J Cancer Prev 17: 545-54 (2008)

Deandrea S, Talamini R, Foschi R, Montella M, Dal Maso L, Falcini F, La Vecchia C, Franceschi S, Negri E. Alcohol and breast cancer risk defined by estrogen and progestrone receptor status: a casecontrol study. Cancer Epidemiol Biomarkers Prev 17: 2025-2028 (2008)

Diaz M, Kim JJ, Albero G, de Sanjosé S, Clifford GM, Bosch FX, Goldie SJ. Health and economic impact of HPV 16 and 18 vaccination and cervical cancer screening in India. Br J Cancer 99: 230-238 (2008)

Dondog B, Clifford GM, Vaccarella S, Waterboer T, Unurjargal D, Avirmed D, Enkhtuya S, Kommoss F, Wentzensen N, Snijders PJF, Meijer CJLM, Franceschi S, Pawlita M. Human papillomavirus infection in Ulaanbaatar, Mongolia: a population-based study. Cancer Epidemiol Biomarkers Prev 17: 1731-1738 (2008)

Edefonti V, Randi G, Decarli A, La Vecchia C, Bosetti C, Franceschi S, Dal Maso L, Ferraroni M. Clustering dietary habits and the risk of breast and ovarian cancers. Ann Oncol 20: 581-590 (2009)

Edefonti V, Decarli A, La Vecchia C, Bosetti C, Randi G, Franceschi S, Dal Maso L, Ferraroni M. Nutrient dietary patterns and the risk of breast and ovarian cancers. Int J Cancer 122: 609-613 (2008)

Franceschi S. Oral contraceptives and cervical cancer. HPV Today 17 (2009)

Franceschi S, Dal Maso L, Zucchetto A, Talamini R, for the Prospective Analysis of Case-control studies on Environmental factors and health (PACE) study group. Alcohol consumption and survival after breast cancer [letter]. Cancer Epidemiol Biomarkers Prev 18: 1011-1012 (2009)

Franceschi S, De Vuyst H. Human papillomavirus vaccines and anal carcinoma. Curr Opin Hiv/AIDS 4: 57-63 (2009)

Franceschi S. Infection: A Major Contributor to the Global Burden of Cancer. Cancer Prevention Newsletter Issue no. 11 (2008)

Franceschi S, Dal Maso L, Rickenbach M, Polesel J, Hirschel B, Cavassini M, Bordoni A, Elzi L, Ess S, Jundt G, Mueller N, Clifford GM and the Swiss HIV Cohort Study. Kaposi Sarcoma incidence in the Swiss HIV Cohort Study before and after Highly Active Antiretroviral Therapy. Br J Cancer 99: 800-804 (2008)

Franceschi S, Clifford GM. Fraction of cervical neoplasias due to human papillomavirus 16 and 18 in vaccine trials [letter]. Int J Cancer 122: 719-720 (2008)

Fusco M, Girardi E, Piselli P, Palombino R, Polesel J, Maione C, Scognamiglio P, Pisanti FA, Solmone M, Di Cicco P, Ippolito G, Franceschi S, Serraino D, for the Collaborating Study Group. Epidemiology of viral hepatitis infections in an area of southern Italy with high incidence rates of liver cancer. Eur J Cancer 44: 847-853 (2008)

Garavello W, Lucenteforte E, Bossetti C, Talamini R, Levi F, Tavani A, Franceschi S, Negri E, La Vecchia C. Diet diversity and the risk of laryngeal cancer: a case-control study from Italy and Switzerland. Oral Oncol 45: 85-89 (2009)

Garavello W, Foschi R, Talamini R, La Vecchia C, Rossi M, Dal Maso L, Tavani A, Levi F, Barzan L, Ramazzotti V, Franceschi S, Negri E. Family history and the risk of oral and pharyngeal cancer. Int J Cancer 122: 1827-1831 (2008)

Garavello W, Giordano L, Bossetti C, Talamini R, Negri E, Tavani A, Maisonneuve P, Franceschi S, La Vecchia C. Diet diversity and risk of oral and pharyngeal cancer. Eur J Nutr 47: 280-284 (2008)

Gheit T, Vaccarella S, Schmitt M, Pawlita M, Franceschi S, Sankaranarayanan R, Sylla B, Tommasino M, Gangane N. Prevalence of human papillomavirus types in cervical and oral cancers in central India. Vaccine 27: 636-639 (2009)

Gonçalves MAG, Randi G, Arslan A, Lina Villa L, Donadi EA, Burattini MN, Franceschi S, Massad E. HPV type infection in different anogenital sites among HIV-positive Brazilian women. Infect Agent Cancer 3: 5 (2008)

Hashibe M, Brennan P, Chuang SC, Boccia S, Castellsagué X, Chen C, Curado, MP, Dal Maso L, Daudt AW, Fabianova E, Fernandez L, Wünsch-Filho V, Franceschi S, Hayes RB, Hererro R, Kelsey K, Koifman S, La Vecchia C, Lazarus P, Levi F, Lence JJ, Mates D, Matos E, Menezes A, McClean MD, Muscat J, Eluf-Neto J, Olshan AF, Purdue M, Rudnai P, Schwartz SM, Smith E, Sturgis EM, Szeszenia-Dabrowska N, Talamini R, Wei Q, Winn DM, Shangina O, Pilarska A, Zhang ZF, Ferro G, Berthiller J, Boffetta P. Interaction between toboacco and alcohol use and the risk of head and neck cancer: pooled analysis in the INHANCE consortium. Cancer Epidemiol Biomarkers Prev 18: 541-550 (2009)

International Collaboration of Epidemiological Studies of Cervical Cancer (Franceschi S) Cervical carcinoma and sexual behavior: collaborative reanalysis of individual data on 15,461 women with cervical carcinoma and 29,164 women without cervical carcinoma from 21 epidemiological studies. Cancer Epidemiol Biomarkers Prev 18:1060-9 (2009)

Keita N, Clifford GM, Koulibaly M, Douno K, Kabba I, Habba M, Sylla B, van Kemenade FJ, Snijders PJF, Meijer CJLM, Franceschi S. HPV infection in women with and without cancer in Conakry, Guinea. Br J Cancer 101: 202-208 (2009)

Kita D, Ciernik IF, Vaccarella S, Franceschi S, Kleihues P, Lutolf UM, Ohgaki H. Age as predictive factor in glioblastomas: population-based study". Neuroepidemiology 33:17-22 (2009)

Lambert R, Franceschi S. Carcinoma of the gallbladder. World Gastroenterology News 13(2) (2008)

Li N, Shi JF, Franceschi S, Zhang WH, Dai M, Liu B, Zhang YZ, Li LK, Wu RF, De Vuyst H, Plummer M, Qiao YL, Clifford G. Different cervical cancer screening approaches in a Chinese multicentre study. Br J Cancer 100: 532-537 (2009)

Lipworth L, Bender TJ, Rossi M, Bosetti C, Negri E, Talamini R, Giacosa A, Franceschi S, McLaughlin JK, La Vecchia C. Dietary vitamin D intake and cancers of the colon and rectum: a case-control study in Italy. Nutr Cancer 61: 70-75 (2009)

Louie KS, de Sanjosé S, Diaz M, Castellsagué X, Herrero R, Meijer CJL, Shah K, Franceschi S, Muñoz N, Bosch FX, for the International Agency for Research on Cancer Multicenter Cervical Cancer Study Group. Early age at first sexual intercourse and early pregnancy are risk factors for cervical cancer in developing countries. Br J Cancer 100: 1191-1197 (2009)

Lucenteforte E, Talamini R, Montella M, Dal Maso L, Pelucchi C, Franceschi S, La Vecchia C, Negri E. Family history of cancer and risk of endometrial cancer. Eur J Cancer Prev 18: 95-99 (2009)

Lucenteforte E, Garavello W, Bosetti C, Talamini R, Zambon P, Franceschi S, Negri E, La Vecchia C. Diet Diversity and the risk of squamous cell esophageal cancer. Int J Cancer 123: 2397-2400 (2008)

Lucenteforte E, Talamini R, Montella M, Dal Maso L, Tavani A, Deandrea S, Pelucchi C, Greggi S, Zucchetto A, Barbone F, Parpinel M, Franceschi S, La Vecchia C, Negri E. Macronutrients, fatty acids and cholesterol intake and endometrial cancer. Ann Oncol 19: 168-172 (2008)

Maucort-Boulch D, Franceschi S, Plummer M. International correlation between human papillomavirus prevalence and cervical cancer incidence. Cancer Epidemiol Biomarkers Prev 17: 717-720 (2008)

Montella M, Tramacere I, Tavani A, Gallus S, Crispo A, Talamini R, Dal Maso L, Ramazzotti V, Galeone C, Franceschi S, La Vecchia C. Coffee decaffinated coffee, tea intake and risk of renal cell cancer. Nutr Cancer 61: 76-80 (2009)

Nascimento MC, Akico de Souza V, Masami Sumita L, Freire W, Weiss HA, Sabino EC, Franceschi S, Pannuti CS, Mayaud P. Prevalence of, and risk factors for, Kaposi's sarcoma-associated herpesvirus (KHSV) infection among blood donors in Brazil: a multi-centre serosurvey. J Med Virol 80: 1202-1210 (2008)

Nascimento MC, Mayaud P, Sabino EC, Luz Torres K, Franceschi S. Prevalence of hepatitis B and C serological markers among first-time blood donors in Brazil: A multi-centre serosurvey. J Med Virol 80: 53-57 (2008)

Negri E, Boffetta P, Berthiller J, Castellsagué X, Curado MP, Dal Maso L, Daudt AW, Fabianova E, Fernandez L, Wünsch-Filho V, Franceschi S, Hayes RB, Herrero R, Koifman S, Lazarus P, Lence JJ, Levi F, Mates D, Matos E, Menezes A, Muscat J, Eluf-Neto J, Olshan AF, Rudnai P, Shangina O, Sturgis EM, Szeszenia-Dabrowska N, Talamini R, Wei Q, Winn DM, Zaridze D, Lissowska J, Zhang ZF, Ferro G, Brennan P, La Vecchia C, Hashibe M. Family history of cancer: pooled analysis in the International Head and Neck Cancer Epidemiology (INHANCE) consortium. Int J Cancer 124: 394-401 (2009)

Oh JK, Franceschi S, Kim BK, Kim JY, Ju YH, Hong EK, Chang YC, Rha SH, Kim HH, Kim JH, Kim CY, Shin HR. Prevalence of human papillomavirus and Chlamydia trachomatis infection among women

attending cervical cancer screening in the Republic of Korea. Eur J Cancer Prev 18: 56-61 (2009)

Oh JK, Ju YH, Franceschi S, Quint W, Shin HR. Acquisition of new infection and clearance of type-specific human papillomavirus infections in female students in Busan, South Korea: a follow-up study. BMC Infect Dis 8:13 (2008)

Parkin DM, Almonte M, Bruni L, Clifford G, Curado MP, Piñeros M. Chapter 10: Burden & Trends of HPV prevalence, HPV-associated cancer and other diseases in Latin America and Caribbean. Vaccine 26(S11): L1-L15 (2008)

Parkin DM, Louie K, Clifford G. Chapter 18: Burden & Trends of HPV prevalence, HPV-associated cancer and other diseases in the Asia-Pacific region. Vaccine 26(S12): M1-M16 (2008)

Pelucchi C, Dal Maso L, Montella M, Parpinel M, Negri E, Talamini R, Giudice A, Franceschi S, La Vecchia C. Dietary intake of carotenoids and retinol and endometrial cancer risk in an Italian case-control study. Cancer Causes Control 19: 1209-1215 (2008)

Pelucchi C, Galeone C, Montella M, Polesel J, Crispo A, Talamini R, Negri E, Ramazzotti V, Grimaldi M, Franceschi S, La Vecchia C. Alcohol consumption and renal cell cancer risk in two Italian case-control studies. Ann Oncol 19: 1003-1008 (2008)

Plummer M. Penalized loss functions for Bayesian model comparison. Biostatistics 9: 523-539 (2008)

Polesel J, Zucchetto A, Montella M, Dal Maso L, Crispo A, La Vecchia C, Serraino D, Franceschi S, Talamini R. The impact of obesity and diabetes mellitus on the risk of hepatocellular carcinoma. Ann Oncol 20: 353-357 (2009)

Polesel J, Clifford GM, Rickenbach M, Dal Maso L, Battegay M, Bordoni A, Bouchardy C, Furrer H, Hasse B, Jundt G, Ledergerber B, Levi F, Probst-Hensch NM, Schmid P, Franceschi S, and the Swiss HIV Cohort Study. Non-Hodgkin lymphoma in the Swiss HIV Cohort Study before and after highly active antiretroviral therapy. AIDS 22: 301-306 (2008)

Polesel J, Talamini R, La Vecchia C, Levi F, Barzan L, Serraino D, Franceschi S, Dal Maso L. Tobacco smoking and the risk of upper aero-digestive tract cancers: a reanalysis of case-control studies using spline models. Int J Cancer 122: 2398-2402 (2008)

Purdue MP, Hashibe M, Berthiller J, La Vecchia C, Dal Maso L, Herrero R, Franceschi S, Castellsague X, Wei Q, Sturgis EM, Morgenstern H, Zhang ZF, Levi F, Talamini R, Smith E, Muscat J, Lazarus P, Schwartz SM, Chen C, Eluf-Neto J, Wünsch-Filho V, Zaridze D, Koifman S, Curado MP, Benhamou S, Matos E, Szeszenia-Dabrowska N, Olshan AF, Lence J, Menezes A, Daudt AW, Mates IN, Pilarska A, Fabianova E, Rudnai P, Winn D, Ferro G, Brennan P, Boffetta P, Hayes RB. Type of alcoholic beverage

and risk of head and neck cancer – a pooled analysis within the INHANCE consortium. Am J Epidemiol 169: 132-142 (2009)

Randi G, Malvezzi M, Levi F, Ferlay J, Negri E, Franceschi S, La Vecchia C. Epidemiology of biliary tract cancers: an update. Ann Oncol 20: 146-159 (2009)

Randi G, Ferraroni M, Talamini R, Garavello W, Deandrea S, Decarli A, Franceschi S, La Vecchia C. Glycemic index, glycemic load and thyroid cancer risk. Ann Oncol 19: 380-383 (2008)

Rossi M, McLaughlin JK, Lagiou P, Bosetti C, Talamini R, Lipworth L, Giacosa A, Montella M, Franceschi S, La Vecchia C. Vitamin D intake and breast cancer risk: a case-control study in Italy. Ann Oncol 20: 374-378 (2009)

Rossi M, Negri E, Bosetti C, Dal Maso L, Talamini R, Giacosa A, Montella M, Franceschi S, La Vecchia C. Mediterranean diet in relation to body mass index and waist-to-hip ratio. Public Health Nutr 11: 214-217 (2008)

Rossi M, Negri E, Lagiou P, Talamini R, Dal Maso L, Montella M, Franceschi S, La Vecchia C. Flavonoids and ovarian cancer risk: a case-control study in Italy. Int J Cancer 123: 895-898 (2008)

Shi JF, Qiao YL, Smith J, Dondog B, Bao YP, Dai M, Clifford G, Franceschi S. Chapter 22: Epidemiology and prevention of human papillomavirus and cervical cancer in China and Mongolia. Vaccine 26(S12): M53-M59 (2008)

Talamini R, Polesel J, Spina M, Chimienti E, Serraino D, Zucchetto A, Zanet E, Franceschi S, Tirelli U. The impact of tobacco smoking and alcohol drinking on survival of patients with non-Hodgkin lymphoma. Int J Cancer 122: 1624-1629 (2008)


Vaccarella S, Herrero R, Snijders PJF, Dai M, Thomas JO, Hieu NT, Ferreccio C, Matos E, Posso H, de Sanjosé S, Shin HR, Sukvirach S, Lazcano-Ponce E, Muñoz N, Meijer CJLM, Franceschi S, and the IARC HPV Prevalence Surveys Study Group. Smoking and human papillomavirus infection: pooled analysis of the International Agency for Research on Cancer HPV prevalence surveys. Int J Epidemiol 37: 536-546 (2008)

Wheeler CM, Franceschi S. EUROGIN 2007 roadmap. Vaccine 265: A28-A31 (2008)

Zawlik I, Kita D, Vaccarella S, Mittelbronn M, Franceschi S, Ohgaki H. Common polymorphisms in the MDM2 and TP53 genes and the relationship between TP53 mutations and patient outcomes in glioblastomas. Brain Pathol 19: 188-194 (2009)

Zawlik I, Vaccarella S, Kita D, Mittelbronn M, Franceschi S, Ohgaki H. Promoter methylation and polymorphisms of the MGMT gene in glioblastomas: A population-based study. Neuroepidemiology 32: 21-29 (2009)

Zucchetto A, Talamini R, Dal Maso L, Negri E, Polesel J, Ramazzotti V, Montella M, Canzonieri V, Serraino D, La Vecchia C, Franceschi S. Reproductive, menstrual, and other hormone-related factors and risk of renal cell cancer. Int J Cancer 123: 2213-2216 (2008)



SECTION OF ENVIRONMENT (ENV)

Section HeadDr Paolo Boffetta

Environment, including lifestyle, encompasses many major causes of human cancer, including tobacco use, alcohol drinking, occupational exposures, environmental pollutants and radiation.

IARC is well placed to address these important questions because of its ability to coordinate large-scale studies, which take advantage of the heterogeneity of cancer and cancer risk factors across human populations. IARC can also integrate epidemiological and biological techniques and contribute to programmes aimed at reviewing and evaluating the evidence of carcinogenicity of specific agents and interventions. Studies of the effects of ionising radiation are important for elucidating mechanisms of carcinogenesis, and can provide the scientific basis for radiation protection of the general public, patients and occupationally-exposed populations. In particular, uncertainties persist with regard to the health consequences of low doses and low dose rates, and host factors that can modify radiation-related cancer risk.

LIFESTYLE AND CANCER GROUP (LCA)

Group Head

Dr Paolo Boffetta (until October 2009)
Dr Kurt Straif (Acting, from November 2009)

Scientists

Dr Eric Duell (until June 2009)
Dr Mia Hashibe (until October 2009)
Dr Mazda Jenab

Dr Maria Leon-Roux

Staff

Mrs Christine Bassier (Group Secretary)
Mr Julien Berthiller (Clerk statistics, until March 2008)
Mrs Rim Boudjema (Clerk, until April 2008)
Mr François Deloche (Equipment Operator)

Mr Gilles Ferro (Assistant, statistics)
Mrs Véronique Luzon (Clerk, statistics)

Ms Sylvia Moutinho (Secretary)

Visiting scientists

Dr Ross Avery (from March 2009 until July 2009) Dr Hongbing Shen (from 1st July 2008 – 28 September 2008)

Postdoctoral fellows

Dr Lehadh Al-Azzawi (March 2009–April 2009)

Dr Silvia Balbo (until February 2008)

Dr Sabiha Bouzbid (until October 2008)

Dr Shu-Chun Chuang (until 30 September 2009)

Dr Elisabeth Couto (until March 2009)

Dr Nazir Ahmad Dar (January 2008-March 2008)

Dr Valeria Edefonti (April 2008–May 2008)

Dr Veronika Fedirko (from October 2009)

Dr Ronja Foraita (September 2009–December 2009)

Dr Fabrizio Giannandrea (until December 2008)

Dr Julia Heck (until December 2008)

Dr Farhad Islami

Dr Yuan-Chin Lee (until December 2008)

Dr Quian Li (from November 2008)

Dr Valerie McCormack (from November 2008)

Dr He Wang (until September 2009)

Dr Janine Wichmann (until January 2008)

Dr Nualnong Wongtongkam (until December 2009)

Students

Michela Agostini (July 2008-September 2008)

Paola Bertuccio (August 2009-September 2009)

Alexander Demarsh (September 2008–December 2008)

Annah Layman (June 2009–July 2009)

Ersilia Lucenteforte (March 2009–May 2009)

Akbar Fazeltabar Malekshah

(December 2008-January 2009)

Ms Manuela Marron

Ms Claire Nicolas (February 2009–July 2009)

Ms Debora Lee Oh (July 2008-October 2008)

Ms Ann Olsson

Ms Sung-Shim Iani Park (July 2008–October 2008)

Ms Lorenza Scotti (May 2008-August 2008)

Ms Ding Wang (August 2009-October 2009)

Research in the Lifestyle and Cancer Group (LCA) complements that in other Sections across IARC by aiming at identifying the environmental causes of human cancer and their interactions with genetic factors (Boffetta et al., 2008a; Boffetta et al., 2009a). It also aims to contribute to the methodological development of the field of molecular and genetic epidemiology, and of cancer prevention research, in particular in the field of tobacco control. The focus is on cancers of the lung, the upper aerodigestive tract, the pancreas and the kidney, and on lymphoma. The programme consists of multicentric international studies carried out in collaborating centres, the coordination of networks of investigators, the use of existing resources such as cancer registry data, and the preparation of the *IARC Handbooks of Tobacco Control*.

Different types of study design are used (case-control, cohort, record linkage), and all field studies include a biological component. During 2008-9 the group completed a series of analyses of risk factors for cancers of the lung, the upper aerodigestive tract (including the oral cavity, pharynx, larynx and esophagus) and the kidney, the colorectum, the breast and of lymphoma, based on large-scale case-control studies coordinated by the former Gene-Environment Epidemiology (GEE) Group and conducted in previous years in Europe and Latin America. Extensive genotyping of samples collected in these studies has been conducted by the GCS and GEP groups.

The full exploitation of this material will take several years; results reported during 2008-2009 include causes of cancer in France (Boffetta et al., 2009b), UV radiation exposure and the risk of malignant lymphoma and multiple myeloma (Boffetta et al., 2008b), various second primary cancers (Chuang et al., 2008a; Chuang et al., 2008b; Maule et al., 2008), and risk factors for hypopharyngeal, laryngeal and breast cancers in India (Chuang et al., 2008a; Chuang et al., 2008b; Heck et al., 2008; Mathew et al., 2008; Mathew et al., 2009; Sapkota et al., 2007; Sapkota et al., 2008). Results of analyses conducted in these studies on the effect of genetic variants on the risk of lung and head and neck cancer are contained in the report from the GEP group.

The work of the Group in the epidemiological studies described above has been extended to the coordination of international consortia, with the following goals: fast and coordinated replication of new findings; pooling of data for analysis for which large populations are needed, typically for gene-environment interactions; and setting standards for future epidemiological research. In

particular, during 2008-2009 the Group played a key role in coordinating consortia of studies of lymphoma (InterLymph), lung cancer (ILCCO) and head and neck cancer (INHANCE); important results were reported on the effect of tobacco and alcohol interactions, marijuana, involuntary smoking, and family history of cancer on head and neck cancer in the INHANCE Consortium (Berthiller et al., 2009; Hashibe et al., 2009; Lee et al., 2008; Negri et al., 2009). In addition, the group continues to be actively involved in a consortia of investigators involved in molecular and genetic epidemiology of pancreatic cancer (PANC4) and squamous cell carcinoma of the esophagus (ESC3). Finally, the group has been collaborating on projects within the Asia Cohort Consortium, comprising ongoing and new prospective studies in Asia and the Pacific region.

Another important area of research for the Group is the field of diet and nutrition and their association with various cancers. The Group was successful in obtaining pilot funding from the World Cancer Research Fund (WCRF) to study the feasibility of establishing a large-scale study on dietary and lifestyle factors and the risk of esophageal cancer in Kashmir, India, a high-risk region lying within the Asian Esophageal Cancer Belt. In addition, the group has been active in the European Prospective Investigation into Cancer and Nutrition (EPIC), a large cohort of over 520 000 subjects with dietary information and biological samples. In this respect, the group has conducted a study of vitamin D receptor polymorphisms (Jenab et al., 2009a) as well as blood vitamin D levels and risk of colorectal cancer, showing a strong inverse risk association (Jenab et al., 2008).

In order to address the conclusions of the 2007 WCRF expert report (World Cancer Research Fund, 2007), which called for further epidemiologic research on the potential association of fruits and vegetables with reduced cancer risk, the Group was involved in studies based on EPIC to examine the association of these important food groups with the risk of colorectal (van Duijnhoven et al., 2009) and pancreatic (Vrieling et al., 2009) cancers. In addition, the Group led a comprehensive analysis for fruit and vegetable intake and the risk of all cancers, showing a small but significant reduction in total cancer risk with higher consumption (Boffetta et al., submitted).

In an effort to identify future horizons for the field of dietary biomarkers, the Group led a comprehensive review of this topic (Jenab *et al.*, 2009b). The review highlighted a need for discovery of new dietary biomarkers, and in view of this the Group led a large collaborative grant application with the objective of identifying metabolomic profiles specific to different foods, dietary patterns and lifestyle habits.

The Group is leading a comprehensive review and meta-analysis of alcohol consumption and cancer risk, focused primarily on the dose effects of lower intake levels and on cancer sites for which previous reports have been inconclusive (Baan *et al.*, 2007; World Cancer Research Fund, 2007). The first publication from this project shows an increased risk of pancreatic cancer for consumption of 3 or more drinks per day (Tramacere *et al.*, submitted).

Another important area of work for the Group was its support to the establishment of prospective studies of cancer in populations in transition. In addition to the cohort study in the Russian Federation described in the GEP



IARC Handbooks on Tobacco Control, Volume 13: **Evaluating the Effectiveness of Smoke-free Policies** 31 March to 5 April 2008, Lyon, France







group, the prospective study established in the Golestan province of Northeastern Iran, an area with very high incidence of esophageal cancer, has been successful. Analyses of risk factors of esophageal cancer and other major

outcomes include socioeconomic status, high temperature beverages, tea drinking habits, tooth loss and oral hygiene, dietary habits, BRCA2 mutations and opium use (Abnet et al., 2008; Akbari et al., 2008; Hakami et al., 2008; Islami et al., 2009a; Islami et al., 2009b; Islami et al., 2009c; Nasrollahzadeh et al., 2008; Pourshams et al., 2009).

In the field of occupational cancer, a case-control study of lung cancer among European asphalt workers, aimed at clarifying whether the increased risk detected in the historical cohort phase of the study is due to exposure to bitumen fumes, exposure to other agents in the asphalt industry, or to confounders such as tobacco smoking and exposures in other industries, has been completed. The results are expected to be published in 2010-11.

For the SYNERGY project, ten casecontrol studies on lung cancer have been pooled to study the joint effects of selected occupational carcinogens (asbestos, PAH, chromium, nickel and crystalline silica) and tobacco smoking. A job-exposure matrix is currently being developed on the basis of measurements provided by major exposure databases of participating countries. The large dataset will also allow the investigation of many open questions in lung carcinogenesis, occupational and regarding exposures. A close collaboration with ILCCO is anticipated, and the first results are expected in 2010.

During 2008-2009, with respect to tobacco prevention, the Group hosted one meeting (31 March-5 April 2008) of international experts to evaluate the evidence on the effectiveness of smokefree legislation on reducing exposure to secondhand smoke, health effects and smoking behaviour, with the summary of the meeting's main conclusions published in Lancet Oncology in July of the same year (Pierce & Leon, 2008). The Group also completed the publication of two

volumes in the IARC series of Handbooks of Cancer Prevention on Tobacco Control; specifically, Volume 12 on Methods for Evaluating Tobacco Control Policies (IARC, 2008) and Volume 13 on The Effectiveness of Smoke-free Policies (IARC, 2009). Requests for partial translations of volume 12 into German and Japanese were received and granted. In addition, the Group coordinated a complete session on the main Handbook's findings on smoke-free policies at the 14th World Conference on Tobacco or Health, held in Mumbai in March of 2009. The Handbooks on Tobacco Control and concomitant dissemination efforts will support the implementation of WHO's Framework Convention on Tobacco Control. At present, planning for Volume 14 in the Handbooks series on The Effectiveness of Tobacco Taxes in Controlling Tobacco Use is proceeding, with the expert meeting scheduled for 17-22 May 2010 and the outline for the volume and corresponding authors already identified; publication of the volume is expected in 2011.

During the biennium, the Group has established preliminary contacts with researchers at the University of Sana'a and at the National Oncology Center in Sana'a, Yemen, and developed a preliminary study protocol to jointly plan and undertake a case-control study of lifestyle factors and aerodigestive tract cancer, with emphasis on the possible etiological role of khat chewing in oral, pharyngeal and esophageal cancers. This study will be the first to document if there is an association between khat use and upper digestive tract cancer in a country with a high incidence of oral cancer.

Financial support from the following bodies is gratefully acknowledged:

European Commission

National Institutes of Health

Agence Française de Sécurité Sanitaire de l'Environnement et du Travail (AFSSET), France

Ligue contre le Cancer, comité du Rhône, France

Région Rhône-Alpes, France

INSERM, France

Institut National du Cancer (INCA)

Brescia University, Italy

DGUV, Deutsche Gesetzliche Unfallversicherung

World Cancer Research Fund, UK

Nutricia Research Foundation, the Netherlands

Conservation of Clean Air and Water in Europe (Concawe)

European Bitumen Association (Eurobitume)

European Asphalt Paving Association (EAPA)

National Asphalt Pavement Association (NAPA), USA

Asphalt Roofing Manufacturers Association (ARMA)

National Roofing Contractors Association (NRCA), USA

The Section of Environment is grateful to the following for their collaboration in its projects:

Christian Abnet, Rockville, USA; Hans-Olov Adami, Stockholm, Sweden; Antonio Agudo, Barcelona, Spain; Wolfgang Ahrens, Bremen, Germany; Jane Allen, Washington, USA; Aage Andersen, Olso, Norway; Nikolaus Becker, Heidelberg, Germany; Thomas Behrens, Bremen, Germany; Vladimir Bencko, Prague, Czech Republic; Simone Benhamou, Villejuif, France; Ingvar Bergdahl, Umea, Sweden; Douglas Bettcher, Geneva, Switzerland; Jillian M. Birch, Manchester, UK; Aaron Blair, Rockville, MD, USA; Stefania Boccia, Rome, Italy; Christine Bouchardy, Geneva, Switzerland; Freddie Bray, Oslo, Norway; David Brewster, Edinburgh, GB; Elizabeth Brown, Rockville, USA; Thomas Brüning, Bochum, Germany; Irene Brüske-Hohlfeld, Neuherberg, Germany; Patricia Buffler, Berkeley, USA; Igor Burstyn, Edmonton, Canada; Cristina Canova, Padova, Italy; Neil Caporaso, Bethesda, USA; Adrian Cassidy, Liverpool, UK; Xavier Castellsague, Barcelona, Spain; Frank Chaloupka; Chicago, USA; Chu Chen, Seattle, USA; Wong-Ho Chow, Bethesda, USA; Luke Clancy, Dublin, Ireland; Pier Luigi Cocco, Cagliari, Italy; Dario Consonni, Milan, Italy; David Christiani, Boston, USA; David Conway, Glasgow, UK; Giovanni Corrao, Milan, Italy; Dirk Dahmann, Bochum, Germany; Luigino Dal Maso, Aviano, Italy; Alexander Daudt, Porto Alegre, Brazil; Sandy Dawsey, Rockville, USA; Carolyn Dresler, Little Rock, USA; José Eluf-Neto, São Paulo, Brazil; Eleonóra Fabiánová, Banská Bystrica, Slovakia; Leticia Fernandez, Havana, Cuba; Esteve Fernandez, Barcelona, Spain; John Field, Liverpool, UK; Leticia Fernandez, Havana, Cuba; Joelle Fevotte, Lyon, France; Tony Fletcher, London, UK; Lenka Foretova, Brno, Czech Republic; Christina Funch Lassen, Copenhagen, Denmark; Silvano Gallus, Milan, Italy; Rainer van Gelder, Sankt Augustin, Germany; Maura Gillison, Baltimore, USA; Anna Gilmore, Bath, UK; Fiona Godfrey, Paris, France; Ellen Gritz, Houston, USA; Isabelle Groß, Bochum, Germany; Per Gustavsson, Stockholm, Sweden; Johnni Hansen, Copenhagen, Denmark; Joe Harford, Bethesda, MD, USA; Richard B. Hayes, Bethesda, USA; Dick Heederik, Utrecht, The Netherlands; Pirjo Heikkilä, Helsinki, Finland; Kari Hemminki, Huddinge, Sweden; Rolando Herrero, San José, Costa Rica; Ivana Holcatova, Prague, Czech Republic; Elisabeth Holly, San Francisco, USA; Mariette Hooiveld, Nijmegen, The Netherlands; Vladimir Janout, Olomouc, Czech Republic; Dhaval Jetly, Ahmedabad, India; Karl-Heinz Jöckel, Essen, Germany; Christoffer Johansen, Copenhagen, Denmark; Jøn G. Jønasson, Reykjavik, Iceland; Timo Kauppinen, Helsinki, Finland; Karl Kelsey, Boston, USA; Kristina Kjaerheim, Oslo, Norway; Sergio Koifman, Rio de Janeiro, Brazil; Pagona Lagiou, Athens, Greece; Maria Teresa Landi, Bethesda, USA; Jerome Lavoue, Lausanne, Switzerland; Hans Kromhout, Utrecht, The Netherlands; Pagona Lagiou, Athens, Greece; Sverre Langard, Oslo, Norway; Philip Lazarus, Hershey, USA; Fabio Levi, Lausanne, Switzerland; José Eduardo Levi, São Paulo, Brazil; David Levy, Calverstone, USA; Donghui Li, Houston, USA; Marja-Liisa Lindbohm, Helsinki, Finland; Jolanta Lissowska, Warsaw, Poland; Ray Lowry, Newcastle, UK; Danièle Luce, Villejuif, France; Gary Macfarlane, Manchester, UK; Manoj Mahimkar, Mumbai, India; Patrick Maisonneuve, Milan, Italy; Reza Malekzadeh, Tehran, Iran; Andrea 't Mannetje, Wellington, New Zealand; Dana Mates, Bucharest, Romania; Aleyamma Mathew, Trivandrum, India; Elena Matos, Buenos Aires, Argentina; Marc Maynadié, Dijon, France; Mary McBride, Vancouver, Canada; Bernard McCartan, Dublin, Ireland; Ana Menezes, Pelotas, Brazil; Sofia D. Merajver, Ann Arbor, USA; Franco Merletti, Turin, Italy; Andres Metspalu, Tartu, Estonia; Dario Mirabelli, Turin, Italy; Anush Moukeria,

Moscow, Russia; Joshua Muscat, Hershey, USA; Alexandra Nieters, Heidelberg, Germany; Hannu Norppa, Helsinki, Finland; Silvia Novello, Turin, Italy; Olof Nyrén, Stockholm, Sweden; Jørgen Olsen, Copenhagen, Denmark; Andrew Olshan, Chapel Hill, USA; Neil Pearce, Wellington, New Zealand; Markku Pekurinen, Helsinki, Finland; Armando Peruga, Geneva, Switzerland; Beate Pesch, Bochum, Germany; Susan Peters, Utrecht, the Netherlands; Gloria Petersen, Rochester, US; Richard Peto, Oxford, UK; John Pierce, San Diego, USA; Iris Pigeot, Bremen, Germany; Nils Plato, Stockholm, Sweden; Hermann Pohlabel, Bremen, Germany; Lützen Portengen, Utrecht, The Netherlands; Akram Pourshams, Tehran, Iran; Eero Pukkala, Helsinki, Finland; Mark Purdue, Bethesda, USA; Lorenzo Richiardi, Turin, Italy; Marjorie Romkes, Pittsburgh, US; Peter Rudnai, Budapest, Hungary; Konrad Rydzynsky, Lodz, Poland; Suleeporn Sangrajrang, Bangkok, Thailand; Silvia de Sanjosé, Barcelona, Spain; Stephen Schwartz, Seattle, US; Chia Kee Seng, Singapore; Jack Siemiatycki, Montreal, Canada; Judith Shaham, Raanana, Israel; K. T. Shenoy, Trivandrum, India; Lorenzo Simonato, Padova, Italy; Elaine Smith, Lowa city, US; Amr Soliman, Ann Arbor, USA; Masoud Sotoudeh, Tehran, Iran; Margaret Spitz, Houston, USA; Anthony Staines, Dublin, Ireland; Eduardo De Stefani, Montevideo, Uruguay; Isabelle Stücker, Villejuif, France; Erich Sturgis, Houston, US; Sunil Surange, Bhopal, India; Ole Svane, Copenhagen, Denmark; Neonila Szeszenia-Dabrowska, Lodz, Poland; Renato Talamini, Aviano, Italy; Jon M. Tonita, Saskatchewan, Canada; Elizabeth Tracey, Kings Cross, Australia; Antonia Trichopoulou, Athens, Greece; Dimitrios Trichopoulos, Athens, Greece; Donna Vallone, Washington, USA; Lars Vatten, Oslo, Norway; Carlo La Vecchia, Milan, Italy; Gajalakshmi Vendhan, Chennai, India; Roel Vermeulen, Utrecht, the Netherlands; Paolo Vineis, Turin, Italy; Frank de Vocht, Manchester, UK; Martine Vornanen, Tampere, Finland; Qinqyi Wei, Houston, US; Elisabete Weiderpass, Oslo, Norway; Denise Whitby, Frederick, USA; Heinz-Erich Wichmann, Neuherberg, Germany; Debbie Winn, Bethesda, USA; Victor Wünsch-Filho, São Paulo, Brazil; Ayda Yurekli, Geneva, Switzerland; David Zaridze, Moscow, Russia; Witold Zatonski, Warsaw, Poland; Zuo-Feng Zhang, Los Angeles, USA; Ariana Znaor, Zagreb, Croatia.

PUBLICATIONS

Abnet CC, Kamangar F, Islami F, Nasrollahzadeh D, Brennan P, Aghcheli K, Merat S, Pourshams A, Marjani HA, Ebadati A, et al. (2008). Tooth loss and lack of regular oral hygiene are associated with higher risk of esophageal squamous cell carcinoma. Cancer Epidemiol.Biomarkers Prev. Nov;17(11):3062-8.

Akbari MR, Malekzadeh R, Nasrollahzadeh D, Amanian D, Islami F, Li S, Zandvakili I, Shakeri R, Sotoudeh M, Aghcheli K, et al. (2008). Germline BRCA2 mutations and the risk of esophageal squamous cell carcinoma. Oncogene Feb 21;27(9):1290-6.

Baan R, Straif K, Grosse Y, Secretan B, El GF, Bouvard V, Altieri A, Cogliano V (2007). Carcinogenicity of alcoholic beverages. Lancet Oncol. Apr;8(4):292-3.

Berthiller J, Lee YC, Boffetta P, Wei Q, Sturgis EM, Greenland S, Morgenstern H, Zhang ZF, Lazarus P, Muscat J, et al. (2009). Marijuana smoking and the risk of head and neck cancer: pooled analysis in the INHANCE consortium. Cancer Epidemiol. Biomarkers Prev. May;18(5):1544-51.

Boffetta P, Couto E, Wichmann J, Ferrari P, Trichopoulos D, Bueno-de-Mesquita HB, van Duijnhoven FJ, Buchner F, Key T, Boeing H, et al. Fruit and Vegetable Intake and Overall Cancer Risk in the EPIC Study. J.Natl.Cancer Inst., in press.

Boffetta P, McLaughlin JK, La VC, Tarone RE, Lipworth L, Blot WJ (2008a). False-positive results in cancer epidemiology: a plea for epistemological modesty. J.Natl.Cancer Inst. Jul 16;100(14):988-95.

Boffetta P, McLaughlin JK, Vecchia CL, Tarone RE, Lipworth L, Blot WJ (2009a). A further plea for adherence to the principles underlying science in general and the epidemiologic enterprise in particular. Int. J. Epidemiol. Jan 15.

Boffetta P, Tubiana M, Hill C, Boniol M, Aurengo A, Masse R, Valleron AJ, Monier R, de TG, Boyle P, et al. (2009b). The causes of cancer in France. Ann. Oncol. Mar;20(3):550-5.

Boffetta P, van der HO, Kricker A, Nieters A, de SS, Maynadie M, Cocco PL, Staines A, Becker N, Font R, et al. (2008b). Exposure to ultraviolet radiation and risk of malignant lymphoma and multiple myeloma--a multicentre European case-control study. Int. J. Epidemiol. Oct; 37(5):1080-94.

Chuang SC, Hashibe M, Scelo G, Brewster DH, Pukkala E, Friis S, Tracey E, Weiderpass E, Hemminki K, Tamaro S, et al. (2008a). Risk of second primary cancer among esophageal cancer patients: a pooled analysis of 13 cancer registries. Cancer Epidemiol.Biomarkers Prev. Jun;17(6):1543-9.

Chuang SC, Scelo G, Tonita JM, Tamaro S, Jonasson JG, Kliewer EV, Hemminki K, Weiderpass E, Pukkala E, Tracey E, et al. (2008b). Risk of second primary cancer among patients with head and neck cancers: A pooled analysis of 13 cancer registries. Int.J.Cancer Nov 15;123(10):2390-6.

Hakami R, Mohtadinia J, Etemadi A, Kamangar F, Nemati M, Pourshams A, Islami F, Nasrollahzadeh D, Saberi-Firoozi M, Birkett N, et al. (2008). Dietary intake of benzo(a)pyrene and risk of esophageal cancer in north of Iran. Nutr.Cancer;60(2):216-21.

Hashibe M, Brennan P, Chuang SC, Boccia S, Castellsague X, Chen C, Curado MP, Dal ML, Daudt AW, Fabianova E, et al. (2009). Interaction between tobacco and alcohol use and the risk of head and neck cancer: pooled analysis in the International Head and Neck Cancer Epidemiology Consortium. Cancer Epidemiol.Biomarkers Prev. Feb;18(2):541-50

Heck JE, Sapkota A, Vendhan G, Roychowdhury S, Dikshit RP, Jetly DH, Brennan P, Boffetta P, Hashibe M (2008). Dietary risk factors for hypopharyngeal cancer in India. Cancer Causes Control Dec;19(10):1329-37.

IARC (2008). IARC Handbook of Cancer Prevention, Tobacco Control, Vol.12: Methods for Evaluating Tobacco Control Policies. Lyon: International Agency for Research on Cancer.

IARC (2009). IARC Handbook of Cancer Prevention, Tobacco Control, Vol. 13: Evaluating the effectiveness of smoke-free policies. Lyon: International Agency for Research on Cancer.

Islami F, Boffetta P, Ren JS, Pedoeim L, Khatib D, Kamangar F (2009a). High-temperature beverages and foods and esophageal cancer risk--a systematic review. Int. J. Cancer Aug 1;125(3):491-524.

Islami F, Kamangar F, Nasrollahzadeh D, Aghcheli K, Sotoudeh M, bedi-Ardekani B, Merat S, Nasseri-Moghaddam S, Semnani S, Sepehr A, et al. (2009b). Socio-economic status and oesophageal cancer: results from a population-based case-control study in a high-risk area. Int.J.Epidemiol. Aug;38(4):978-88.

Islami F, Pourshams A, Nasrollahzadeh D, Kamangar F, Fahimi S, Shakeri R, bedi-Ardekani B, Merat S, Vahedi H, Semnani S, et al. (2009c). Tea drinking habits and oesophageal cancer in a high risk area in northern Iran: population based case-control study. BMJ;338:b929.

Jenab M, McKay J, Bueno-de-Mesquita HB, van Duijnhoven FJ, Ferrari P, Slimani N, Jansen EH, Pischon T, Rinaldi S, Tjonneland A, et al. (2009a). Vitamin D receptor and calcium sensing receptor polymorphisms and the risk of colorectal cancer in European populations. Cancer Epidemiol. Biomarkers Prev. Sep;18(9):2485-91.

Jenab M, McKay J, Slimani N, Rinaldi S, Norat T, Bueno-de-Mesquita HB, van Duijnhoven FJ, Boffetta P, Autier P, Riboli E (2008). Circulating Vitamin D Concentration, Vitamin D Receptor Polymorphisms and the Risk of Colorectal Cancer: Results from the European Prospective Investigation into Cancer and Nutrition (EPIC). IARC-EACR-AACR-ECNIS Symposium, Lyon, France, 2008.

Jenab M, Slimani N, Bictash M, Ferrari P, Bingham SA (2009b). Biomarkers in nutritional epidemiology: applications, needs and new horizons. Hum.Genet. Jun;125(5-6):507-25.

Lee YC, Boffetta P, Sturgis EM, Wei Q, Zhang ZF, Muscat J, Lazarus P, Matos E, Hayes RB, Winn DM, et al. (2008). Involuntary smoking and head and neck cancer risk: pooled analysis in the International Head and Neck Cancer Epidemiology Consortium. Cancer Epidemiol.Biomarkers Prev. Aug;17(8):1974-81.

Mathew A, Gajalakshmi V, Rajan B, Kanimozhi V, Brennan P, Mathew BS, Boffetta P (2008). Anthropometric factors and breast cancer risk among urban and rural women in South India: a multicentric case-control study. Br.J.Cancer Jul 8;99(1):207-13.

Mathew A, Gajalakshmi V, Rajan B, Kanimozhi VC, Brennan P, Binukumar BP, Boffetta P (2009). Physical activity levels among urban and rural women in south India and the risk of breast cancer: a case-control study. Eur.J.Cancer Prev. Sep;18(5):368-76.

Maule M, Scelo G, Pastore G, Brennan P, Hemminki K, Pukkala E, Weiderpass E, Olsen JH, Tracey E, McBride ML, et al. (2008). Risk of second malignant neoplasms after childhood central nervous system malignant tumours: an international study. Eur. J.Cancer Apr;44(6):830-9.

Nasrollahzadeh D, Kamangar F, Aghcheli K, Sotoudeh M, Islami F, Abnet CC, Shakeri R, Pourshams A, Marjani HA, Nouraie M, et al. (2008). Opium, tobacco, and alcohol use in relation to oesophageal squamous cell carcinoma in a highrisk area of Iran. Br.J.Cancer Jun 3;98(11):1857-63.

Negri E, Boffetta P, Berthiller J, Castellsague X, Curado MP, Dal ML, Daudt AW, Fabianova E, Fernandez L, Wunsch-Filho V, et al. (2009). Family history of cancer: pooled analysis in the International Head and Neck Cancer Epidemiology Consortium. Int.J.Cancer Jan 15;124(2):394-401.

Pierce JP, Leon M (2008). Effectiveness of smoke-free policies. Lancet Oncol Jul;9(7):614-5.

Pourshams A, Khademi H, Malekshah AF, Islami F, Nouraei M, Sadjadi AR, Jafari E, Rakhshani N, Salahi R, Semnani S, et al. (2009). Cohort Profile: The Golestan Cohort Study--a prospective study of oesophageal cancer in northern Iran. Int. J.Epidemiol. Mar 30.

Sapkota A, Gajalakshmi V, Jetly DH, Roychowdhury S, Dikshit RP, Brennan P, Hashibe M, Boffetta P (2007). Smokeless tobacco and increased risk of hypopharyngeal and laryngeal cancers: a multicentric case-control study from India. Int. J.Cancer Oct 15;121(8):1793-8.

Sapkota A, Gajalakshmi V, Jetly DH, Roychowdhury S, Dikshit RP, Brennan P, Hashibe M, Boffetta P (2008). Indoor air pollution from solid fuels and risk of hypopharyngeal/laryngeal and lung cancers: a multicentric case-control study from India. Int. J.Epidemiol. Apr;37(2):321-8.

Tramacere I, Scotti L, Bagnardi V, Jenab M, Bellocco R, Rota M, Corrao G, Bravi F, Boffetta P, La Vecchia C. Alcohol drinking and pancreatic cancer risk: a meta-analysis of the dose-risk relation. Int.J.Cancer, in press.

van Duijnhoven FJ, Bueno-de-Mesquita HB, Ferrari P, Jenab M, Boshuizen HC, Ros MM, Casagrande C, Tjonneland A, Olsen A, Overvad K, et al. (2009) Fruit, vegetables, and colorectal cancer risk: the European Prospective Investigation into Cancer and Nutrition. Am.J.Clin.Nutr May;89(5):1441-52.

Vrieling A, Verhage BA, van Duijnhoven FJ, Jenab M, Overvad K, Tjonneland A, Olsen A, Clavel-Chapelon F, Boutron-Ruault MC, Kaaks R, et al. (2009). Fruit and vegetable consumption and pancreatic cancer risk in the European Prospective Investigation into Cancer and Nutrition. Int. J. Cancer Apr 15;124(8):1926-34.

World Cancer Research Fund (2007). Food, Nutrition, Physical Activity and the Prevention of Cancer: A Global Perspective. Washington, D.C.: World Cancer Research Fund; American Institute for Cancer Research;.

RADIATION GROUP (RAD)

Head

Dr Ausrele Kesminiene Dr Elisabeth Cardis (until March 2008)

Scientists

Dr Evgenya Ostroumova Dr Isabelle Thierry-Chef Dr Martine Vrijheid (until January 2008)

Technical assistants

Mrs Monika Moissonnier Ms Marie Sanchez (until May 2008) Ms Hélène Tardy (until June 2008) Ms Vanessa Tenet (until August 2009)

Secretary

Mrs Catherine Chassin

Visiting scientists and postdoctoral fellows
Dr Anne-Sophie Evrard

(until January 2009)
Dr Andrei Karotki

The scope of the work in the Radiation Group encompasses both ionising and non-ionising radiation.

The main objective of the research on ionising radiation is to provide answers to some of the outstanding questions in radiation protection and radiation carcinogenesis, specifically the shape of the dose–response relationship at low doses, the effects of different types of radiation, and individual variability in cancer risk and genetic susceptibility to cancer.

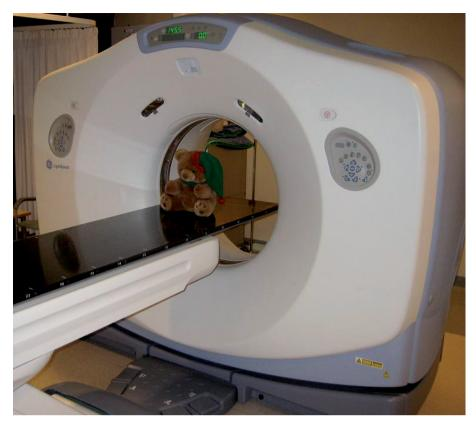
An unprecedented increase in the use of sources of non-ionising electromagnetic fields in occupational and environmental settings has brought public concerns about possible health risks associated with their use. At IARC, work has mainly focused on exposure to the radio frequency (RF) radiation emitted by mobile telephones.

IONISING RADIATION

Case-control studies of haematological malignancies and thyroid cancer among Chernobyl liquidators from Belarus, Estonia, Latvia, Lithuania and Russia have been finalised. The two studies included 107 cases of thyroid cancer and 117 cases of malignancies of lymphoid and hematopoietic tissue, and 904 controls. For all haematological malignancies combined, the Excess Relative Risk (ERR) per 100 mGy was 0.60 (90% confidence interval (CI): -0.02–2.35) (Kesminiene et al., 2008). The corresponding estimates for leukaemia

excluding chronic lymphoid leukaemia (CLL), and for CLL were 0.50 (90% CI 0.38–5.7) and 0.47 (90% CI n.d.–7.6), respectively. A significantly elevated risk was observed for thyroid cancer, similar to that obtained in the recent studies of thyroid cancer following exposure to iodine-131 in childhood; the ERR per 100 mGy was 0.38 (95% CI 0.10–1.09) (Kesminiene et al., submitted).

The **GENE-RAD-RISK** project was established to formally evaluate whether pathogenic alleles in DNA repair and damage recognition genes have an increased risk of breast cancer following exposure to ionising radiation, even at low doses. A multi-national study (France, Italy, the Netherlands and the UK) of pre-menopausal breast cancer risk is underway in populations chosen on the basis of their high prevalence of radiation exposure (childhood cancer and Hodgkin lymphoma survivors) and/ or high prevalence of known mutations in susceptibility genes (BRCA1 and BRCA2 mutation carriers). More than 600 cases of breast cancer have been identified to date in the cancer survivor and Hodgkin lymphoma cohorts, and nearly 1500 cases in the mutation carrier cohorts. Data collection and dose reconstruction have been completed, and analyses are expected to be completed in early 2010.



Courtesy of J. Seppala, Turku University Hospital, Finland

Diagnostic radiation represents an indispensable, sometimes life-saving, tool in modern medicine. However, the growing use of diagnostic X-rays and of relatively high-dose techniques (CT scans, interventional procedures) is a topic of concern in radiological protection, especially in children and adolescents. The increasing use of paediatric diagnostic exposures therefore a unique opportunity to address the possible health effects of low doses of radiation in an a priori particularly sensitive population. The Child-Med-Rad project is aiming to assess the feasibility of establishing trans-national cohorts suitable for long-term follow-up and to make recommendations concerning future research needs. The countries included in this project at the outset are: Denmark, Finland, France, Germany, the Netherlands, Spain, Sweden and the UK. Scientists from Australia, Canada, Israel, Japan, Korea, and the USA and from the WHO (Geneva) are also involved as experts to ensure that planned studies are fully harmonised with other existing or planned activities around the world.

Despite numerous studies, the exact consequences of the Chernobyl accident remain a matter of debate, and the future

direction of health research has been subject to wide differences of opinion. The Agenda for Research on Chernobyl Health (ARCH) project is conducting a 'scoping study' of all relevant research to determine where research efforts are most needed and to advise on the potential value of proposed studies to public-health decision making. The main output of ARCH will be a strategic research agenda (SRA) for short-, medium- and long-term research on the health consequences of the accident. The development of a sound SRA necessitates the coordinated efforts of a critical mass of experts with knowledge of the accident's impact on human health. Project partners are dispersed throughout Europe, including the three most affected countries, Belarus, the Russian Federation and Ukraine.

Non-ionising radiation

The INTERPHONE Study, a series of multinational case—control studies established to determine whether mobile telephone use increases the risk of cancer and, specifically, whether the radiofrequency radiation emitted by mobile telephones is carcinogenic, has now been completed. Separate studies have

been carried out for acoustic neurinoma, glioma, meningioma and tumours of the parotid gland. These studies used a common core protocol and were carried out in Australia, Canada, Denmark, Finland, France, Germany, Israel, Italy, Japan, New Zealand, Norway, Sweden and the UK. Details of the study protocol and procedures have been published (Cardis *et al.*, 2007). A manuscript presenting the results of the international analyses of the relation between mobile phone use and risk of glioma and meningioma has been submitted for publication.

PUBLICATIONS

Cardis E, Deltour I, Mann S, Moissonnier M, Taki M, Varsier N, Wake K and Wiart J (2008). Distribution of RF energy emitted by mobile phones in anatomical structures of the brain. Phys Med Biol. 53(11):2771-83

Kesminiene A, Evrard AS, Ivanov VK, Malakhova IV, Kurtinaitis J, Stengrevics A, Tekkel M, Anspaugh LR, Bouville A, Chekin S, Chumak VV, Drozdovitch V, Gapanovich V, Golovanov I, Hubert P, Illichev SV, Khait SE, Krjuchkov VP, Maceika E, Maksyoutov M, Mirkhaidarov AK, Polyakov S, Shchukina N, Tenet V, Tserakhovich TI, Tsykalo A, Tukov AR, Cardis E (2008). Risk of hematological malignancies among Chernobyl liquidators. Radiat Res. 170(6):721-35.

Kryuchkov V, Chumak V, Maceika E, Anspaugh LR, Cardis E, Bakhanova E, Golovanov I, Drozdovitch V, Luckyanov N, Kesminiene A, Voillequé P, Bouville A (2009). RADRUE method for reconstruction of external photon doses for Chernobyl liquidators in epidemiological studies. Health Phys. 97(4):275-98.

Thierry-Chef I, Simon SL, Land CE and Miller DL (2008). Radiation Dose to the Brain and Subsequent Risk of Developing Brain Tumors in Pediatric Patients Undergoing Interventional Neuroradiology Procedures. Radiat Res. 170(5):553-65.

Thierry-Chef I (2008). Podcast related to the article entitled "Radiation Dose to the Brain and Subsequent Risk of Developing Brain Tumors in Pediatric Patients Undergoing Interventional Neuroradiology Procedures". Radiat Res. 170(5):553-65.

(http://www.radres.org/podcast/)

Vrijheid M, Cardis E, Ashmore P, Auvinen A, Gilbert E, Habib RR, Howe G, Malker H, Muirhead CR, Richardson DB, Rogel A, Schubauer-Berigan M, Tardy H, Telle-Lamberton M, for the 15-Country Study Group (2008). Ionising radiation and risk of chronic lymphocytic leukaemia in the 15-country study of nuclear industry workers. Radiat Res. 170(5):661-665.

Vrijheid M, Armstrong BK, Bédard D, Brown J, Deltour I, Iavarone I, Krewski D, Lagorio S, Moore S, Richardson L, Giles GG, McBride M, Parent M-E, Siemiatycki J, Cardis E (2009). Recall bias in the assessment of exposure to mobile phones. J Expo Sci Environ Epidemiol. 19(4):369-81.

Vrijheid M, Richardson L, Armstrong BK, Auvinen A, Berg G, Carroll M, Chetrit A, Deltour I, Feychting M, Giles GG, Hours M, Iavarone I, Lagorio S, Lönn S, McBride M, Parent ME, Sadetzki S, Salminen T, Sanchez M, Schlehofer B, Schüz J, Siemiatycki J, Tynes T, Woodward A, Yamaguchi N, Cardis E (2009). Quantifying the impact of selection bias caused by non-participation in a case-control study of mobile phone use. Ann Epidemiol. 19(1):33-41.

SUBMITTED 2009:

Korobova E, Anoshko Y, Kesminiene A, Kouvyline A, Romanov S, Tenet V, Suonio E and Cardis E. Evaluation of stable iodine status of the areas affected by the Chernobyl accident in an epidemiological study in Belarus and the Russian Federation. Journal of Geochemical Exploration. (Submitted February 2009).

Drozdovitch V, Khrouch V, Maceika E, Zvonova I, Vlasov O, Bratilova A, Gavrilin Y, Goulko G, Hoshi M, Kesminiene A, Shinkarev S, Tenet V, Cardis E, Bouville A. Reconstruction of radiation doses in a case-control study of thyroid cancer following the Chernobyl accident. Health Phys. (Submitted September 2009).



SECTION OF NUTRITION AND METABOLISM (NME)

Head

Dr Silvia Franceschi

Poor nutrition is an important cancer risk factor in the developed world, although the role of specific nutritional factors and their mechanisms of action remain ill-understood. Overweight and obesity represent a global epidemic contributing to a number of common chronic diseases, including cancer. At the same time, lack of physical activity and energy balance are increasingly recognised as being important determinants of cancer risk. In low- and middle-income countries the role of diet is far less studied, and future research should include under-nutrition as well as over-nutrition.

In the recent re-organisation of the IARC scientific structure, a new Section of Nutrition and Metabolism was created. Its main objectives are to investigate the causes and prevention of cancer in association with diet (including biomarkers of diet), obesity, physical inactivity and endogenous hormones, through different existing (e.g. the EPIC study) and new epidemiological and clinical studies in developed and middleand low-income countries. The NME section is also charged with investigating the role of nutrition and metabolism in cancer etiology using internal laboratory facilities and complementary expertise from internal and external support and collaborations.

Selection of a new section head is underway, and therefore new research activities for the next biennium are under discussion. As such, only activities related to the Dietary Exposure Assessment (DEX) Group (formerly the Nutrition and Hormone [NTR] Team) are reported here.

DIETARY EXPOSURE ASSESSMENT GROUP (DEX)

Head

Dr Nadia Slimani (since 04/09)

Scientists

Dr Sabina Rinaldi Dr Véronique Chajès (Visiting scientist, from March 2008)

Post-doctoral fellows

Dr Heinz Freisling (from March 2009) Dr Inge Huybrechts (from April 2008) Dr Aurelie Moskal (from February 2009) Dr Kimberley Bouckaert (February 2008 to February 2009)

Secretariat

Myriam Adjal (until February 2009) Nicole Suty (until October 2008)

Technical Assistants

David Achaintre
Carine Biessy
Corinne Casagrande
Geneviève Deharveng
Bertrand Hemon
Carole Manigand
(until September 2008)
Jérôme Vignat

DIET IS CONSIDERED AN IMPORTANT ENVIRONMENTAL FACTOR IN THE ETIOLOGY OF SEVERAL MAJOR CANCERS. HOWEVER, THERE ARE STILL INCONSISTENT RESULTS ON THE RELATIONSHIPS BETWEEN DIET AND CANCER, LEADING TO A CRITICAL EVALUATION OF THE TRADITIONAL STUDY DESIGNS AND METHODOLOGICAL APPROACHES USED SO FAR. THE MAIN OBJECTIVES OF THE DEX GROUP ARE TO IMPROVE THE ACCURACY, UNDERSTANDING AND INTERPRETATION OF DIETARY EXPOSURE AND TO STRENGTHEN THE LIKELIHOOD OF DETECTING ASSOCIATIONS BETWEEN DIET AND CANCER AND OTHER INTERMEDIATE DISEASES IN INTERNATIONAL STUDY CONTEXTS. OVER THE LAST TWO YEARS, DEX HAD FIVE MAJOR AXES OF ACTIVITIES, DETAILED BELOW:

1. Advanced research on dietary methodologies and laboratory activities for international studies

A focal point of the DEX Group is to develop methods for the standardisation dietary data collection, processing and statistical analyses in large international multi-centre studies. This involves the development of a standardised computerised 24-hour dietary recall programme (EPIC-Soft") and the enrichment and maintenance of a large international standardised nutrient database (ENDB) and its related database management system program (EnMan). Over the last two years, the EPIC-Soft programme initially developed for EPIC in the early 1990s has been substantially restructured and extended so that it may be used as a standardised method and reference in future international studies. Furthermore, a comprehensive platform to be hosted on the IARC website is under development to facilitate the use and dissemination of the whole EPIC-Soft methodology. Discussions at the international level (the European Food

Safety Authority, the Directorate General for Health and Consumer Affairs [DG-SANCO], WHO, the European Food Information Resource [EuroFIR] Network) are ongoing to establish a network of future possible users of the platform and plan new inter-disciplinary projects on cancer research and prevention.

More recently, a new international methodological project has been initiated to compare different multivariate approaches (e.g. principal component analysis, cluster analysis) relevant to analyses of diet-disease associations in international study context. In this project the DEX group, in collaboration with the IARC Biostatistics Group (BST), is specifically in charge of the nutrient and biological pattern analyses, with already-planned applications to cancer and diabetes.

Another important activity of DEX is its laboratory-based support to hormone analyses in large epidemiological studies. Over the last two years, the laboratory activities have focused on the validation studies of cytokine and steroid measurements. Measurement inflammatory factors and sex hormones by using immunoassays has also been undertaken in largescale epidemiological studies within the EPIC cohort (endometrium and cervical cancers). In addition to these more routine analyses, a reference method for the measurements of Bisphenol A (BPA, a xenoestrogen and food contaminant) in serum using gas chromatography/mass spectrometry has been established.

2. Cross-sectional studies on diet and biomarkers of diet

Following the completion standardised nutrient database for use in the international context of the EPIC study (*Slimani et al., 2007), a special issue of the European Journal of Clinical Nutrition entitled Nutrient Intakes and Patterns in EPIC has been prepared under DEX supervision (*Slimani & Margetts eds, in press). In addition, a series of crosssectional analyses using standardised biomarker dietary and exposure measurements (e.g. blood fatty acid

concentrations, acrylamide hemoglobin adducts) have been published or are ongoing. These analyses enable, for example, a better understanding of two new plasma phospholipid fatty acid isomers (cis C18:n-9 Oleic acid and *trans* C18:n-9 Elaidic acid) with suspected opposite effects on risk cancer, as biomarkers of olive oil and margarine respectively (Figure 1) (*Saadatian-Elahi *et al.*, 2009).

3. DIET AND CANCER AND OTHER (INTERMEDIATE) CHRONIC DISEASES

A specific topic of interest for the DEX group is the study of the role of diet and biomarkers of diet in relation to cancer (EPIC) and other chronic diseases such as obesity and diabetes (PANACEA, INTERACT projects), with a particular recent focus on industrial foods (industrial trans fatty acids, acrylamide, energy and glycaemic index/glycaemic load dense foods, BPA). Within the EPIC-PANACEA project on obesity and lifestyle factors, DEX has produced papers on the relationship between diets rich in foods with high glycaemic index/glycaemic load and trans fatty acid concentrations and obesity [REFs], as well as a methodological paper on underreporting amongst obese subjects, using both dietary and biomarker data [REF].

4. Hormones and Cancer

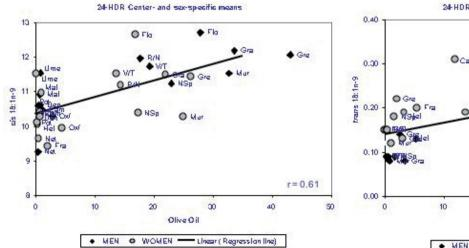
Over the last biennium, research has focused on colorectal, cervical, endometrial and thyroid cancers. Results from nested case—control studies within EPIC on colorectal cancer have shown a mild implication of hyperglycemia (Figure 2), and a modest association with serum insulin-like growth factors (*Rinaldi et al., 2008; *Rinaldi et al., in press). DEX has also coordinated the working group on thyroid cancer within the EPIC cohort, and studies on obesity, thyroid hormones, reproductive factors and thyroid cancer risk are ongoing.

5. Support the coordination and management of the EPIC study

Over the last two years, the DEX Group has ensured technical support and preparation of a series of common and project-specific databases for a large network of 33 different EPIC working groups and related projects, including a new release of the EPIC dietary and endpoint data. In addition, the group has provided computing support and has managed a complex Laboratory Information Management System (LIMS) to access biological sample retrieval and to collect related laboratory results.

Oleic acid (cis 18:1n-9) vs. olive oil

Elaidic acid (trans 18:1 n-9) vs. margarine



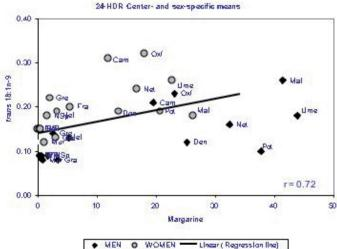


Figure 1. Two mono-unsaturated plasma fatty acid isomers as markers of dietary sources with opposite suggested cancer effects Saadatian-Elahi et al., Am. J. Clin., 2009

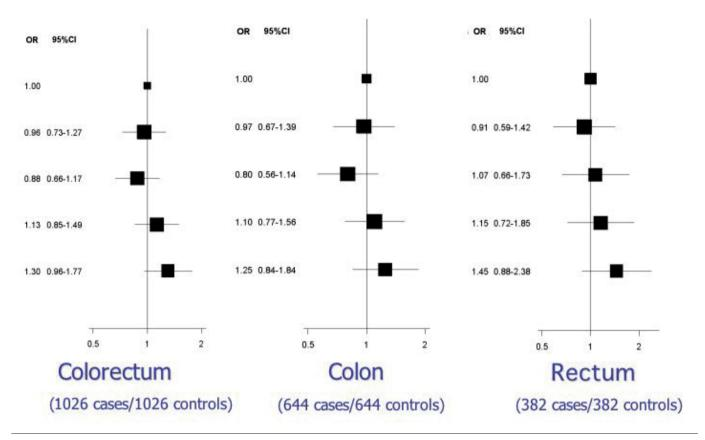


Figure 2. Glycated hemoglobin and risk of colorectal cancer: EPIC. Rinaldi et al., Cancer Epidemiol Biomarkers Prev. 2008

REFERENCES

Slimani N, Deharveng G, Unwin I, Southgate DA, Vignat J, Skeie G, Salvini S, Parpinel M, Møller A, Ireland J, Becker W, Farran A, Westenbrink S, Vasilopoulou E, Unwin J, Borgejordet A, Rohrmann S, Church S, Gnagnarella P, Casagrande C, van Bakel M, Niravong M, Boutron-Ruault MC, Stripp C, Tjønneland A, Trichopoulou A, Georga K, Nilsson S, Mattisson I, Ray J, Boeing H, Ocké M, Peeters PH, Jakszyn P, Amiano P, Engeset D, Lund E, de Magistris MS, Sacerdote C, Welch A, Bingham S, Subar AF, Riboli E (2007). The EPIC nutrient database project (ENDB): a first attempt to standardize nutrient databases across the 10 European countries participating in the EPIC study. Eur J Clin Nutr. Sep;61(9):1037-56

Slimani N & Margetts B (2009). Co-editors in a special issue (14 papers) on "Nutrient Intakes and Patterns in the EPIC cohorts from ten European countries" (SNIPE). Eur J Clin Nutr, Nov;63, S1-S274:

Saadatian-Elahi M, Slimani N, Chajès V, Jenab M, Goudable J, Biessy C, Ferrari P, Byrnes G, Autier P, Peeters PH, Ocké M, Bueno de Mesquita B, Johansson I, Hallmans G, Manjer J, Wirfält E, González CA, Navarro C, Martinez C, Amiano P, Suárez LR, Ardanaz E, Tjønneland A, Halkjaer J, Overvad K, Jakobsen MU, Berrino F, Pala V, Palli D, Tumino R, Vineis P, de Magistris MS, Spencer EA, Crowe FL, Bingham S, Khaw KT, Linseisen J, Rohrmann S, Boeing H, Noethlings U, Olsen KS, Skeie G, Lund E, Trichopoulou A, Oustoglou E, Clavel-Chapelon F, Riboli E (2008). Plasma phospholipid fatty acid profiles and their association with food intakes: results from a cross-sectional study within the European Prospective Investigation into Cancer and Nutrition. Am J Clin Nutr, Dec 3 (89):331-346.

Rinaldi S, Rohrmann S, Jenab M, Biessy C, Sieri S, Palli D, Tumino R, Mattiello A, Vineis P, Nieters A, Linseisen J, Pischon T, Boeing H, Hallmans G, Palmqvist R, Manjer J, Wirfält E, Crowe FL, Khaw KT, Bingham S, Tjønneland A, Olsen A, Overvad K, Lund E, Skeie G, Clavel-Chapelon F, Boutron-Ruault MC, de Lauzon-Guillain B, Ardanaz E, Jakszyn P, Ramon Quiros J, Chirlaque MD, Sanchez MJ, Dorronsoro M, Trichopoulou A, Lagiou P, Trichopoulos D, Bueno-de-Mesquita HB, van Duijnhoven FJ, Peeters PH, Slimani N, Ferrari P, Byrnes GB, Riboli E, Kaaks R (2008). Glycosylated hemoglobin and risk of colorectal cancer in men and women, the European prospective investigation into cancer and nutrition, Cancer Epidemiol Biomarkers Prev. Nov;17(11):3108-15.

Rinaldi S, Cleveland R, Norat T, Biessy C, Rohrmann S, Linseisen J, Boeing H, Pischon T, Panico S, Agnoli C, Palli D, Tumino R, Vineis P, Peeters PHM, van Gills C, Bueno-de-Mesquita BH, Vrieling A, Allen NE, Roddam A, Bingham S, Khaw KT, Manjer J, Borgquist S, Dumeaux V, Gram IT, Lund E, Trichopoulou A, Makrygiannis G, Benetou V,

Molina E, Suárez ID, Barricarte Gurrea A, Gonzalez CA, Tormo MJ, Altzibar JM, Olsen A, Tjonneland A, Grønbæk H, Overvad K, Clavel-Chapelon F, Boutron-Ruault MC, Morois S, Slimani N, Boffetta P, Jenab M, Riboli E, Kaaks R (2009). Serum levels of IGF-I, IGFBP-3 and colorectal cancer risk: results from the EPIC cohort, plus a meta-analysis of prospective studies. Int J Cancer. Oct 6.

PUBLICATIONS

Allen NE, Appleby PN, Roddam AW, Tjønneland A, Johnsen NF, Overvad K, Boeing H, Weikert S, Kaaks R, Linseisen J, Trichopoulou A, Misirli G, Trichopoulos D, Sacerdote C, Grioni S, Palli D, Tumino R, Bueno-de-Mesquita HB, Kiemeney LA, Barricarte A, Larrañaga N, Sánchez MJ, Agudo A, Tormo MJ, Rodriguez L, Stattin P, Hallmans G, Bingham S, Khaw KT, Slimani N, Rinaldi S, Boffetta P, Riboli E, Key TJ. Plasma selenium concentration and prostate cancer risk: results from the European Prospective Investigation into Cancer and Nutrition (EPIC). Am J Clin Nutr. 2008 Dec;88(6):1567-75.

Allen NE, Key TJ, Appleby PN, Travis RC, Roddam AW, Tjønneland A, Johnsen NF, Overvad K, Linseisen J, Rohrmann S, Boeing H, Pischon T, Bueno-de-Mesquita HB, Kiemeney L, Tagliabue G, Palli D, Vineis P, Tumino R, Trichopoulou A, Kassapa C, Trichopoulos D, Ardanaz E, Larrañaga N, Tormo MJ, González CA, Quirós JR, Sánchez MJ, Bingham S, Khaw KT, Manjer J, Berglund G, Stattin P, Hallmans G, Slimani N, Ferrari P, Rinaldi S, Riboli E. Animal foods, protein, calcium and prostate cancer risk: the European Prospective Investigation into Cancer and Nutrition. Br J Cancer. 2008 May 6;98(9):1574-81.

Allen NE, Key TJ, Dossus L, Rinaldi S, Cust A, Lukanova A, Peeters PH, Onland-Moret NC, Lahmann PH, Berrino F, Panico S, Larrañaga N, Pera G, Tormo MJ, Sánchez MJ, Ramón Quirós J, Ardanaz E, Tjønneland A, Olsen A, Chang-Claude J, Linseisen J, Schulz M, Boeing H, Lundin E, Palli D, Overvad K, Clavel-Chapelon F, Boutron-Ruault MC, Bingham S, Khaw KT, Bas Bueno-de-Mesquita H, Trichopoulou A, Trichopoulos D, Naska A, Tumino R, Riboli E, Kaaks R. Endogenous sex hormones and endometrial cancer risk in women in the European Prospective Investigation into Cancer and Nutrition (EPIC). Endocr Relat Cancer. 2008 Jun;15(2):485-497.

Besson H, Ekelund U, Luan J, May AM, Sharp S, Travier N, Agudo A, Slimani N, Rinaldi S, Jenab M, Norat T, Mouw T, Rohrmann S, Kaaks R, Bergmann M, Boeing H, Clavel-Chapelon F, Boutron-Ruault MC, Overvad K, Andreasen EL, Johnsen NF, Halkjaer J, Gonzalez C, Rodriguez L, Sanchez MJ, Arriola L, Barricarte A, Navarro C, Key TJ, Spencer EA, Orfanos P, Naska A, Trichopoulou A, Manjer J, Wirfält E, Lund E, Palli D, Agnoli C, Vineis P, Panico S, Tumino R, Bueno-de-Mesquita HB, van den Berg SW, Odysseos AD, Riboli E, Wareham NJ, Peeters PH. A cross-sectional analysis of physical activity and obesity indicators in European participants of

the EPIC-PANACEA study. Int J Obes (Lond). 2009 Apr;33(4):497-506.

Campa D, McKay J, Sinilnikova O, Hüsing A, Vogel U, Hansen RD, Overvad K, Witt PM, Clavel-Chapelon F, Boutron-Ruault MC, Chajes V, Rohrmann S, Chang-Claude J, Boeing H, Fisher E, Trichopoulou A, Trichopoulos D, Palli D, Villarini A, Sacerdote C, Mattiello A, Tumino R, Peeters PH, van Gils CH, Bas Bueno-de-Mesquita H, Lund E, Chirlaque MD, Sala N, Suarez LR, Barricarte A, Dorronsoro M, Sánchez MJ, Lenner P, Hallmans G, Tsilidis K, Bingham S, Khaw KT, Gallo V, Norat T, Riboli E, Rinaldi S, Lenoir G, Tavtigian SV, Canzian F, Kaaks R. Genetic variation in genes of the fatty acid synthesis pathway and breast cancer risk. Breast Cancer Res Treat. 2009 Dec;118(3):565-74.

Crowe FL, Allen NE, Appleby PN, Overvad K, Aardestrup IV, Johnsen NF, Tjønneland A, Linseisen J, Kaaks R, Boeing H, Kröger J, Trichopoulou A, Zavitsanou A, Trichopoulos D, Sacerdote C, Palli D, Tumino R, Agnoli C, Kiemeney LA, Bueno-de-Mesquita HB, Chirlaque MD, Ardanaz E, Larrañaga N, Quirós JR, Sánchez MJ, González CA, Stattin P, Hallmans G, Bingham S, Khaw KT, Rinaldi S, Slimani N, Jenab M, Riboli E, Key TJ. Fatty acid composition of plasma phospholipids and risk of prostate cancer in a case-control analysis nested within the European Prospective Investigation into Cancer and Nutrition. Am J Clin Nutr. 2008 Nov;88(5):1353-63.

Crowe FL, Key TJ, Allen NE, Appleby PN, Roddam A, Overvad K, Grønbaek H, Tjønneland A, Halkjaer J, Dossus L, Boeing H, Kröger J, Trichopoulou A, Dilis V, Trichopoulos D, Boutron-Ruault MC, De Lauzon B, Clavel-Chapelon F, Palli D, Berrino F, Panico S, Tumino R, Sacerdote C, Bueno-de-Mesquita HB, Vrieling A, van Gils CH, Peeters PH, Gram IT, Skeie G, Lund E, Rodríguez L, Jakszyn P, Molina-Montes E, Tormo MJ, Barricarte A, Larrañaga N, Khaw KT, Bingham S, Rinaldi S, Slimani N, Norat T, Gallo V, Riboli E, Kaaks R. The association between diet and serum concentrations of IGF-I, IGFBP-1, IGFBP-2, and IGFBP-3 in the European Prospective Investigation into Cancer and Nutrition. Cancer Epidemiol Biomarkers Prev. 2009 May;18(5):1333-

Crowe FL, Key TJ, Appleby PN, Travis RC, Overvad K, Jakobsen MU, Johnsen NF, Tjønneland A, Linseisen J, Rohrmann S, Boeing H, Pischon T, Trichopoulou A, Lagiou P, Trichopoulos D, Sacerdote C, Palli D, Tumino R, Krogh V, Bueno-de-Mesquita HB, Kiemeney LA, Chirlaque MD, Ardanaz E, Sánchez MJ, Larrañaga N, González CA, Quirós JR, Manjer J, Wirfält E, Stattin P, Hallmans G, Khaw KT, Bingham S, Ferrari P, Slimani N, Jenab M, Riboli E. Dietary fat intake and risk of prostate cancer in the European Prospective Investigation into Cancer and Nutrition. Am J Clin Nutr. 2008 May;87(5):1405-13.

Crusius JB, Canzian F, Capellá G, Peña AS, Pera G, Sala N, Agudo A, Rico F, Del Giudice G, Palli

D, Plebani M, Boeing H, Bueno-de-Mesquita HB, Carneiro F, Pala V, Save VE, Vineis P, Tumino R, Panico S, Berglund G, Manjer J, Stenling R, Hallmans G, Martínez C, Dorronsoro M, Barricarte A, Navarro C, Quirós JR, Allen N, Key TJ, Binghan S, Caldas C, Linseisen J, Kaaks R, Overvad K, Tjønneland A, Büchner FC, Peeters PH, Numans ME, Clavel-Chapelon F, Trichopoulou A, Lund E, Jenab M, Rinaldi S, Ferrari P, Riboli E, González CA. Cytokine gene polymorphisms and the risk of adenocarcinoma of the stomach in the European prospective investigation into cancer and nutrition (EPIC-EURGAST). Ann Oncol. 2008 Nov:19(11):1894-902.

Cust AE, Skilton MR, van Bakel MM, Halkjaer J, Olsen A, Agnoli C, Psaltopoulou T, Buurma E, Sonestedt E, Chirlaque MD, Rinaldi S, Tjønneland A, Jensen MK, Clavel-Chapelon F, Boutron-Ruault MC, Kaaks R, Nöthlings U, Chloptsios Y, Zylis D, Mattiello A, Caini S, Ocké MC, van der Schouw YT, Skeie G, Parr CL, Molina-Montes E, Manjer J, Johansson I, McTaggart A, Key TJ, Bingham S, Riboli E, Slimani N. Total dietary carbohydrate, sugar, starch and fibre intakes in the European Prospective Investigation into Cancer and Nutrition. Eur J Clin Nutr. 2009 Nov;63 Suppl 4:S37-60.

Dossus L, Becker S, Achaintre D, Kaaks R, Rinaldi S. Validity of multiplex-based assays for cytokine measurements in serum and plasma from «non-diseased» subjects: comparison with ELISA. J Immunol Methods. 2009 Oct 31;350(1-2):125-32.

Dossus L, McKay JD, Canzian F, Wilkening S, Rinaldi S. Biessy C. Olsen A. Tiønneland A. Jakobsen MU. Overvad K, Clavel-Chapelon F, Boutrom-Ruault MC, Fournier A, Linseisen J, Lukanova A, Boeing H, Fisher E, Trichopoulou A, Georgila C, Trichopoulos D, Palli D, Krogh V, Tumino R, Vineis P, Quirós JR, Sala N, Martínez-García C, Dorronsoro M, Chirlaque MD, Barricarte A, van Duijnhoven FJ, Bueno-de-Mesquita H, van Gils CH, Peeters PH, Hallmans G, Lenner P, Bingham S, Khaw KT, Key TJ, Travis RC, Ferrari P, Jenab M, Riboli E, Kaaks R. Polymorphisms of genes coding for ghrelin and its receptor in relation to anthropometry, circulating levels of IGF-I and IGFBP-3, and breast cancer risk: a case-control study nested within the European Prospective Investigation into Cancer and Nutrition (EPIC). Carcinogenesis. 2008 Jul;29(7):1360-6.

Ferrari P, Day NE, Boshuizen HC, Roddam A, Hoffmann K, Thiébaut A, Pera G, Overvad K, Lund E, Trichopoulou A, Tumino R, Gullberg B, Norat T, Slimani N, Kaaks R, Riboli E. The evaluation of the diet/disease relation in the EPIC study: considerations for the calibration and the disease models. Int J Epidemiol. 2008 Apr;37(2):368-78.

Ferrari P, Roddam A, Fahey MT, Jenab M, Bamia C, Ocké M, Amiano P, Hjartåker A, Biessy C, Rinaldi S, Huybrechts I, Tjønneland A, Dethlefsen C, Niravong M, Clavel-Chapelon F, Linseisen J, Boeing H, Oikonomou E, Orfanos P, Palli D, Santucci de Magistris M, Bueno-de-Mesquita HB, Peeters

PH, Parr CL, Braaten T, Dorronsoro M, Berenguer T, Gullberg B, Johansson I, Welch AA, Riboli E, Bingham S, Slimani N. A bivariate measurement error model for nitrogen and potassium intakes to evaluate the performance of regression calibration in the European Prospective Investigation into Cancer and Nutrition study. Eur J Clin Nutr. (2009) Nov;63 Suppl 4:S179-87.

Halkjaer J, Olsen A, Bjerregaard LJ, Deharveng G, Tjønneland A, Welch AA, Crowe FL, Wirfält E, Hellstrom V, Niravong M, Touvier M, Linseisen J, Steffen A, Ocké MC, Peeters PH, Chirlaque MD, Larrañaga N, Ferrari P, Contiero P, Frasca G, Engeset D, Lund E, Misirli G, Kosti M, Riboli E, Slimani N, Bingham S. Intake of total, animal and plant proteins, and their food sources in 10 countries in the European Prospective Investigation into Cancer and Nutrition. Eur J Clin Nutr. 2009 Nov;63 Suppl 4:S16-36

Hermann S, Rohrmann S, Linseisen J, Nieters A, Khan A, Gallo V, Overvad K, Tjønneland A, Raaschou-Nielsen O, Bergmann MM, Boeing H, Becker N, Kaaks R, Bas Bueno-de-Mesquita H, May AM, Vermeulen RC, Bingham S, Khaw KT, Key TJ, Travis RC, Trichopoulou A, Georgila C, Triantafylou D, Celentano E, Krogh V, Masala G, Tumino R, Agudo A, Altzibar JM, Ardanaz E, Martínez-García C, Suárez MV, Tormo MJ, Braaten T, Lund E, Manjer J, Zackrisson S, Hallmans G, Malmer B, Boffetta P, Brennan P, Slimani N, Vineis P, Riboli E. Level of education and the risk of lymphoma in the European prospective investigation into cancer and nutrition. J Cancer Res Clin Oncol. 2009 Jul 7 (in press).

Jenab M, McKay J, Bueno-de-Mesquita HB, van Duijnhoven FJ, Ferrari P, Slimani N, Jansen EH, Pischon T, Rinaldi S, Tjønneland A, Olsen A, Overvad K, Boutron-Ruault MC, Clavel-Chapelon F, Engel P, Kaaks R, Linseisen J, Boeing H, Fisher E, Trichopoulou A, Dilis V, Oustoglou E, Berrino F, Vineis P, Mattiello A, Masala G, Tumino R, Vrieling A, van Gils CH, Peeters PH, Brustad M, Lund E, Chirlaque MD, Barricarte A, Suárez LR, Molina E, Dorronsoro M, Sala N, Hallmans G, Palmqvist R, Roddam A, Key TJ, Khaw KT, Bingham S, Boffetta P, Autier P, Byrnes G, Norat T, Riboli E. Vitamin D Receptor and Calcium Sensing Receptor Polymorphisms and the Risk of Colorectal Cancer in European Populations. Cancer Epidemiol Biomarkers Prev. 2009 Sep;18(9):2485-91.

Jenab M, McKay JD, Ferrari P, Biessy C, Laing S, Munar GM, Sala N, Peña S, Crusius JB, Overvad K, Jensen MK, Olsen A, Tjonneland A, Clavel-Chapelon F, Boutron-Ruault MC, Kaaks R, Linseisen J, Boeing H, Bergmann MM, Trichopoulou A, Georgila C, Psaltopoulou T, Mattiello A, Vineis P, Pala V, Palli D, Tumino R, Numans ME, Peeters PH, Bueno-de-Mesquita HB, Lund E, Ardanaz E, Sánchez MJ, Dorronsoro M, Sanchez CN, Quirós JR, Hallmans G, Stenling R, Manjer J, Régner S, Key T, Bingham S, Khaw KT, Slimani N, Rinaldi S, Boffetta P, Carneiro F, Riboli E, Gonzalez C. CDH1 gene polymorphisms, smoking, Helicobacter

pylori infection and the risk of gastric cancer in the European Prospective Investigation into Cancer and Nutrition (EPIC-EURGAST). Eur J Cancer. 2008 Apr;44(6):774-80.

Jenab M, Salvini S, van Gils CH, Brustad M, Shakya-Shrestha S, Buijsse B, Verhagen H, Touvier M, Biessy C, Wallström P, Bouckaert K, Lund E, Waaseth M, Roswall N, Joensen AM, Linseisen J, Boeing H, Vasilopoulou E, Dilis V, Sieri S, Sacerdote C, Ferrari P, Manjer J, Nilsson S, Welch AA, Travis R, Boutron-Ruault MC, Niravong M, Bueno-de-Mesquita HB, van der Schouw YT, Tormo MJ, Barricarte A, Riboli E, Bingham S, Slimani N. Dietary intakes of retinol, beta-carotene, vitamin D and vitamin E in the European Prospective Investigation into Cancer and Nutrition cohort. Eur J Clin Nutr. 2009 Nov;63 Suppl 4:S150-78

Jenab M, Slimani N, Bictash M, Ferrari P, Bingham SA. Biomarkers in nutritional epidemiology: applications, needs and new horizons. Hum Genet. 2009 Jun;125(5-6):507-25

Johansson M, Appleby PN, Allen NE, Travis RC, Roddam AW, Egevad L, Jenab M, Rinaldi S, Kiemeney LA, Bueno-de-Mesquita HB, Vollset SE, Ueland PM, Sánchez MJ, Quirós JR, González CA, Larrañaga N, Chirlaque MD, Ardanaz E, Sieri S, Palli D, Vineis P, Tumino R, Linseisen J, Kaaks R, Boeing H, Pischon T, Psaltopoulou T, Trichopoulou A, Trichopoulos D, Khaw KT, Bingham S, Hallmans G, Riboli E, Stattin P, Key TJ. Circulating concentrations of folate and vitamin B12 in relation to prostate cancer risk: results from the European prospective investigation into cancer and nutrition study. Cancer Epidemiol Biomarkers Prev. 2008 Feb;17(2):279-85.

Johansson M, McKay JD, Rinaldi S, Wiklund F, Adami HO, Grönberg H, Kaaks R, Stattin P. Genetic and plasma variation of insulin-like growth factor binding proteins in relation to prostate cancer incidence and survival. Prostate. 2009 Sep 1;69(12):1281-91.

Johansson M, McKay JD, Wiklund F, Rinaldi S, Hallmans G, Bälter K, Adami HO, Grönberg H, Stattin P, Kaaks R. Genetic variation in the SST gene and its receptors in relation to circulating levels of insulin-like growth factor-I, IGFBP3, and prostate cancer risk. Cancer Epidemiol Biomarkers Prev. 2009 May;18(5):1644-50.

Johnsen NF, Tjønneland A, Thomsen BL, Christensen J, Loft S, Friedenreich C, Key TJ, Allen NE, Lahmann PH, Mejlvig L, Overvad K, Kaaks R, Rohrmann S, Boing H, Misirli G, Trichopoulou A, Zylis D, Tumino R, Pala V, Bueno-de-Mesquita HB, Kiemeney LA, Suárez LR, Gonzalez CA, Sánchez MJ, Huerta JM, Gurrea AB, Manjer J, Wirfält E, Khaw KT, Wareham N, Boffetta P, Egevad L, Rinaldi S, Riboli E. Physical activity and risk of prostate cancer in the European Prospective Investigation into Cancer and Nutrition (EPIC) cohort. Int J Cancer. 2009 Aug 15;125(4):902-8.

Khan AE, Gallo V, Linseisen J, Kaaks R, Rohrmann S, Raaschou-Nielsen O, Tjønneland A, Johnsen HE, Overvad K, Bergmann MM, Boeing H, Benetou V, Psaltopoulou T, Trichopoulou A, Masala G, Mattiello A, Grioni S, Tumino R, Vermeulen RC, Peeters PH, Bueno-de-Mesquita HB, Ros MM, Lund E, Ardanaz E, Chirlaque MD, Jakszyn P, Larrañaga N, Losada A, Becker N, Nieters A, Martínez-García C, Agren A, Hallmans G, Berglund G, Manjer J, Allen NE, Key TJ, Bingham S, Khaw KT, Slimani N, Ferrari P, Boffetta P, Norat T, Vineis P, Riboli E; EPIC Group.0. Diabetes and the risk of non-Hodgkin's lymphoma and multiple myeloma in the European Prospective Investigation into Cancer and Nutrition. Haematologica. 2008 Jun;93(6):842-50.

Kröger J, Ferrari P, Jenab M, Bamia C, Touvier M, Bueno-de-Mesquita HB, Fahey MT, Benetou V, Schulz M, Wirfält E, Boeing H, Hoffmann K, Schulze MB, Orfanos P, Oikonomou E, Huybrechts I, Rohrmann S, Pischon T, Manjer J, Agren A, Navarro C, Jakszyn P, Boutron-Ruault MC, Niravong M, Khaw KT, Crowe F, Ocké MC, van der Schouw YT, Mattiello A, Bellegotti M, Engeset D, Hjartåker A, Egeberg R, Overvad K, Riboli E, Bingham S, Slimani N. Specific food group combinations explaining the variation in intakes of nutrients and other important food components in the European Prospective Investigation into Cancer and Nutrition: an application of the reduced rank regression method. Eur J Clin Nutr. (2009) Nov;63 Suppl 4:S263-74.

Lahmann PH, Cust AE, Friedenreich CM, Schulz M, Lukanova A, Kaaks R, Lundin E, Tjønneland A, Halkjær J, Severinsen MT, Overvad K, Fournier A, Chabbert-Buffet N, Clavel-Chapelon F, Dossus L, Pischon T, Boeing H, Trichopoulou A, Lagiou P, Naska A, Palli D, Grioni S, Mattiello A, Tumino R, Sacerdote C, Redondo ML, Jakszyn P, Sánchez MJ, Tormo MJ, Ardanaz E, Arriola L, Manjer J, Jirström K, Bueno-de-Mesquita HB, May AM, Peeters PH, Onland-Moret NC, Bingham S, Khaw KT, Allen NE, Spencer E, Rinaldi S, Slimani N, Chajes V, Michaud D, Norat T, Riboli E. Anthropometric measures and epithelial ovarian cancer risk in the european prospective investigation into cancer and nutrition. Int J Cancer. 2009 Oct 9 (in press).

Lahmann PH, Friedenreich C, Schulz M, Cust AE, Lukanova A, Kaaks R, Tjønneland A, Johnsen NF, Overvad K, Fournier A, Boutron-Ruault MC, Clavel Chapelon F, Boeing H, Linseisen J, Rohrmann S, Trichopoulou A, Lagiou P, Trichopoulous D, Palli D, Mattiello A, Sacerdote C, Agnoli C, Tumino R, Quirós JR, Larrañaga N, Agudo AT, Sánchez MJ, Berglund G, Manjer J, Monninkhof EM, Peeters PH, Bueno-de-Mesquita HB, May AM, Allen N, Khaw KT, Bingham S, Rinaldi S, Ferrari P, Riboli E. Physical activity and ovarian cancer risk: the European prospective investigation into cancer and nutrition. Cancer Epidemiol Biomarkers Prev. 2009 Jan;18(1):351-4.

Linseisen J, Welch AA, Ocké M, Amiano P, Agnoli C, Ferrari P, Sonestedt E, Chajès V, Bueno-de-Mesquita HB, Kaaks R, Weikert C, Dorronsoro M,

Rodríguez L, Ermini I, Mattiello A, van der Schouw YT, Manjer J, Nilsson S, Jenab M, Lund E, Brustad M, Halkjaer J, Jakobsen MU, Khaw KT, Crowe F, Georgila C, Misirli G, Niravong M, Touvier M, Bingham S, Riboli E, Slimani N. Dietary fat intake in the European Prospective Investigation into Cancer and Nutrition: results from the 24-h dietary recalls. Eur J Clin Nutr. 2009 Nov;63 Suppl 4:S61-80.

McSorley MA, Alberg AJ, Allen DS, Allen NE, Brinton LA, Dorgan JF, Kaaks R, Rinaldi S, Helzlsouer KJ. Prediagnostic circulating follicle stimulating hormone concentrations and ovarian cancer risk. Int J Cancer. 2009 Aug 1;125(3):674-9.

Menvielle G, Boshuizen H, Kunst AE, Dalton SO, Vineis P, Bergmann MM, Hermann S, Ferrari P, Raaschou-Nielsen O, Tjønneland A, Kaaks R, Linseisen J, Kosti M, Trichopoulou A, Dilis V, Palli D, Krogh V, Panico S, Tumino R, Büchner FL, van Gils CH, Peeters PH, Braaten T, Gram IT, Lund E, Rodriguez L, Agudo A, Sánchez MJ, Tormo MJ, Ardanaz E, Manjer J, Wirfält E, Hallmans G, Rasmuson T, Bingham S, Khaw KT, Allen N, Key T, Boffetta P, Duell EJ, Slimani N, Gallo V, Riboli E, Bueno-de-Mesquita HB. The role of smoking and diet in explaining educational inequalities in lung cancer incidence. J Natl Cancer Inst. 2009 Mar 4:101(5):321-30.

Nagel G, Linseisen J, van Gils CH, Peeters PH, Boutron-Ruault MC, Clavel-Chapelon F, Romieu I, Tjønneland A, Olsen A, Roswall N, Witt PM, Overvad K, Rohrmann S, Kaaks R, Drogan D, Boeing H, Trichopoulou A, Stratigakou V, Zylis D, Engeset D, Lund E, Skeie G, Berrino F, Grioni S, Mattiello A, Masala G, Tumino R, Zanetti R, Ros MM, Bueno-de-Mesquita HB, Ardanaz E, Sánchez MJ, Huerta JM, Amiano P, Rodríguez L, Manjer J, Wirfält E, Lenner P, Hallmans G, Spencer EA, Key TJ, Bingham S, Khaw KT, Rinaldi S, Slimani N, Boffetta P, Gallo V, Norat T, Riboli E. Dietary betacarotene, vitamin C and E intake and breast cancer risk in the European Prospective Investigation into Cancer and Nutrition (EPIC). Breast Cancer Res Treat. 2009 Jun 30 (in press).

Ocké MC, Larrañaga N, Grioni S, van den Berg SW, Ferrari P, Salvini S, Benetou V, Linseisen J, Wirfält E, Rinaldi S, Jenab M, Halkjaer J, Jakobsen MU, Niravong M, Clavel-Chapelon F, Kaaks R, Bergmann M, Moutsiou E, Trichopoulou A, Lauria C, Sacerdote C, Bueno-de-Mesquita HB, Peeters PH, Hjartåker A, Parr CL, Tormo MJ, Sanchez MJ, Manjer J, Hellstrom V, Mulligan A, Spencer EA, Riboli E, Bingham S, Slimani N. Energy intake and sources of energy intake in the European Prospective Investigation into Cancer and Nutrition. Eur J Clin Nutr. 2009 Nov;63 Suppl 4:S3-15.

Olsen A, Halkjaer J, van Gils CH, Buijsse B, Verhagen H, Jenab M, Boutron-Ruault MC, Ericson U, Ocké MC, Peeters PH, Touvier M, Niravong M, Waaseth M, Skeie G, Khaw KT, Travis R, Ferrari P, Sanchez MJ, Agudo A, Overvad K, Linseisen J, Weikert C, Sacerdote C, Evangelista A, Zylis D,

Tsiotas K, Manjer J, van Guelpen B, Riboli E, Slimani N, Bingham S. Dietary intake of the water-soluble vitamins B1, B2, B6, B12 and C in 10 countries in the European Prospective Investigation into Cancer and Nutrition. Eur J Clin Nutr. 2009 Nov;63 Suppl 4: S122-49.

Orfanos P, Naska A, Trichopoulou A, Grioni S, Boer JM, van Bakel MM, Ericson U, Rohrmann S, Boeing H, Rodríguez L, Ardanaz E, Sacerdote C, Giurdanella MC, Niekerk EM, Peeters PH, Manjer J, van Guelpen B, Deharveng G, Skeie G, Engeset D, Halkjaer J, Jensen AM, McTaggart A, Crowe F, Stratigakou V, Oikonomou E, Touvier M, Niravong M, Riboli E, Bingham S, Slimani N. Eating out of home: energy, macro- and micronutrient intakes in 10 European countries. The European Prospective Investigation into Cancer and Nutrition. Eur J Clin Nutr. 2009 Nov;63 Suppl 4:S239-62.

Pala V, Krogh V, Berrino F, Sieri S, Grioni S, Tjønneland A, Olsen A, Jakobsen MU, Overvad K, Clavel-Chapelon F, Boutron-Ruault MC, Romieu I, Linseisen J, Rohrmann S, Boeing H, Steffen A, Trichopoulou A, Benetou V, Naska A, Vineis P, Tumino R, Panico S, Masala G, Agnoli C, Engeset D, Skeie G, Lund E, Ardanaz E, Navarro C, Sánchez MJ, Amiano P, Svatetz CA, Rodriguez L, Wirfält E, Manier J. Lenner P. Hallmans G. Peeters PH. van Gils CH. Bueno-de-Mesquita HB. van Duijnhoven FJ, Key TJ, Spencer E, Bingham S, Khaw KT, Ferrari P, Byrnes G, Rinaldi S, Norat T, Michaud DS, Riboli E. Meat, eggs, dairy products, and risk of breast cancer in the European Prospective Investigation into Cancer and Nutrition (EPIC) cohort. Am J Clin Nutr. 2009 Sep;90(3):602-12.

Pischon T, Boeing H, Weikert S, Allen N, Key T, Johnsen NF, Tjønneland A, Severinsen MT, Overvad K, Rohrmann S, Kaaks R, Trichopoulou A, Zoi G, Trichopoulos D, Pala V, Palli D, Tumino R, Sacerdote C, Bueno-de-Mesquita HB, May A, Manjer J, Wallström P, Stattin P, Hallmans G, Buckland G, Larrañaga N, Chirlaque MD, Martínez C, Redondo Cornejo ML, Ardanaz E, Bingham S, Khaw KT, Rinaldi S, Slimani N, Jenab M, Riboli E. Body size and risk of prostate cancer in the European prospective investigation into cancer and nutrition. Cancer Epidemiol Biomarkers Prev. 2008 Nov;17(11):3252-61.

Rinaldi S, Cleveland R, Norat T, Biessy C, Rohrmann S, Linseisen J, Boeing H, Pischon T, Panico S, Agnoli C, Palli D, Tumino R, Vineis P, Peeters PHM, van Gills C, Bueno-de-Mesquita BH, Vrieling A, Allen NE, Roddam A, Bingham S, Khaw KT, Manjer J, Borgquist S, Dumeaux V, Gram IT, Lund E, Trichopoulou A, Makrygiannis G, Benetou V, Molina E, Suárez ID, Barricarte Gurrea A, Gonzalez CA, Tormo MJ, Altzibar JM, Olsen A, Tjonneland A, Grønbæk H, Overvad K, Clavel-Chapelon F, Boutron-Ruault MC, Morois S, Slimani N, Boffetta P, Jenab M, Riboli E, Kaaks R. Serum levels of IGF-I, IGFBP-3 and colorectal cancer risk: results from the EPIC cohort, plus a meta-analysis of prospective studies. Int J Cancer. 2009 Oct 6.

Rinaldi S, Rohrmann S, Jenab M, Biessy C, Sieri S, Palli D, Tumino R, Mattiello A, Vineis P, Nieters A, Linseisen J, Pischon T, Boeing H, Hallmans G, Palmqvist R, Manjer J, Wirfält E, Crowe FL, Khaw KT, Bingham S, Tjønneland A, Olsen A, Overvad K, Lund E, Skeie G, Clavel-Chapelon F, Boutron-Ruault MC, de Lauzon-Guillain B, Ardanaz E, Jakszyn P, Ramon Quiros J, Chirlaque MD, Sanchez MJ, Dorronsoro M, Trichopoulou A, Lagiou P, Trichopoulos D, Bueno-de-Mesquita HB, van Duijnhoven FJ, Peeters PH, Slimani N, Ferrari P, Byrnes GB, Riboli E, Kaaks R. Glycosylated hemoglobin and risk of colorectal cancer in men and women, the European prospective investigation into cancer and nutrition, Cancer Epidemiol Biomarkers Prev. 2008 Nov;17(11):3108-15.

Roddam AW, Allen NE, Appleby P, Key TJ, Ferrucci L, Carter HB, Metter EJ, Chen C, Weiss NS, Fitzpatrick A, Hsing AW, Lacey JV Jr, Helzlsouer K, Rinaldi S, Riboli E, Kaaks R, Janssen JA, Wildhagen MF, Schröder FH, Platz EA, Pollak M, Giovannucci E, Schaefer C, Quesenberry CP Jr, Vogelman JH, Severi G, English DR, Giles GG, Stattin P, Hallmans G, Johansson M, Chan JM, Gann P, Oliver SE, Holly JM, Donovan J, Meyer F, Bairati I, Galan P. Insulinlike growth factors, their binding proteins, and prostate cancer risk: analysis of individual patient data from 12 prospective studies. Ann Intern Med. 2008 Oct 7:149(7):461-71, W83-8.

Rohrmann S, Linseisen J, Vrieling A, Boffetta P, Stolzenberg-Solomon RZ, Lowenfels AB, Jensen MK, Overvad K, Olsen A, Tjonneland A, Boutron-Ruault MC, Clavel-Chapelon F, Fagherazzi G, Misirli G, Lagiou P, Trichopoulou A, Kaaks R, Bergmann MM, Boeing H, Bingham S, Khaw KT, Allen N, Roddam A, Palli D, Pala V, Panico S, Tumino R, Vineis P, Peeters PH, Hjartåker A, Lund E, Redondo Cornejo ML, Agudo A, Arriola L, Sánchez MJ, Tormo MJ, Barricarte Gurrea A, Lindkvist B, Manjer J, Johansson I, Ye W, Slimani N, Duell EJ, Jenab M, Michaud DS, Mouw T, Riboli E, Bueno-de-Mesquita HB. Ethanol intake and the risk of pancreatic cancer in the European Prospective Investigation into Cancer and Nutrition (EPIC). Cancer Causes Control. 2009 Jul;20(5):785-94.

Romaguera D, Norat T, Mouw T, May AM, Bamia C, Slimani N, Travier N, Besson H, Luan J, Wareham N, Rinaldi S, Couto E, Clavel-Chapelon F, Boutron-Ruault MC, Cottet V, Palli D, Agnoli C, Panico S, Tumino R, Vineis P, Agudo A, Rodriguez L, Sanchez MJ, Amiano P, Barricarte A, Huerta JM, Key TJ, Spencer EA, Bueno-de-Mesquita HB, Büchner FL, Orfanos P, Naska A, Trichopoulou A, Rohrmann S, Kaaks R, Bergmann M, Boeing H, Johansson I, Hellstrom V, Manjer J, Wirfält E, Uhre Jacobsen M, Overvad K, Tjonneland A, Halkjaer J, Lund E, Braaten T, Engeset D, Odysseos A, Riboli E, Peeters PH. Adherence to the mediterranean diet is associated with lower abdominal adiposity in European men and women. J Nutr. 2009 Sep;139(9):1728-37.

Saadatian-Elahi M, Slimani N, Chajès V, Jenab M, Goudable J, Biessy C, Ferrari P, Byrnes G, Autier

P, Peeters PH, Ocké M, Bueno de Mesquita B, Johansson I, Hallmans G, Manjer J, Wirfält E, González CA, Navarro C, Martinez C, Amiano P, Suárez LR, Ardanaz E, Tjønneland A, Halkjaer J, Overvad K, Jakobsen MU, Berrino F, Pala V, Palli D, Tumino R, Vineis P, Santucci de Magistris M, Spencer EA, Crowe FL, Bingham S, Khaw KT, Linseisen J, Rohrmann S, Boeing H, Noethlings U, Olsen KS, Skeie G, Lund E, Trichopoulou A, Oustoglou E, Clavel-Chapelon F, Riboli E. Plasma phospholipid fatty acid profiles and their association with food intakes: results from a cross-sectional study within the European Prospective Investigation into Cancer and Nutrition. Am J Clin Nutr 2009 Jan;89(1):331-46.

Saadatian-Elahi M, Slimani N, Chajès V, Jenab M, Goudable J, Biessy C, Ferrari P, Byrnes G, Autier P, Peeters PH, Ocké M, Bueno de Mesquita B, Johansson I, Hallmans G, Manjer J, Wirfält E, González CA, Navarro C, Martinez C, Amiano P, Suárez LR, Ardanaz E, Tjønneland A, Halkjaer J, Overvad K, Jakobsen MU, Berrino F, Pala V, Palli D, Tumino R, Vineis P, de Magistris MS, Spencer EA, Crowe FL, Bingham S, Khaw KT, Linseisen J, Rohrmann S, Boeing H, Noethlings U, Olsen KS, Skeie G, Lund E, Trichopoulou A, Oustoglou E, Clavel-Chapelon F, Riboli E. Plasma phospholipid fatty acid profiles and their association with food intakes: results from a cross-sectional study within the European Prospective Investigation into Cancer and Nutrition. Am J Clin Nutr 2008 Dec 3 (89):331-

Sieri S, Krogh V, Ferrari P, Berrino F, Pala V, Thiébaut AC, Tjønneland A, Olsen A, Overvad K, Jakobsen MU, Clavel-Chapelon F, Chajes V, Boutron-Ruault MC, Kaaks R, Linseisen J, Boeing H, Nöthlings U, Trichopoulou A, Naska A, Lagiou P, Panico S, Palli D, Vineis P, Tumino R, Lund E, Kumle M, Skeie G, González CA, Ardanaz E, Amiano P, Tormo MJ, Martínez-García C, Quirós JR, Berglund G, Gullberg B, Hallmans G, Lenner P, Bueno-de-Mesquita HB, van Duijnhoven FJ, Peeters PH, van Gils CH, Key TJ, Crowe FL, Bingham S, Khaw KT, Rinaldi S, Slimani N, Jenab M, Norat T, Riboli E. Dietary fat and breast cancer risk in the European Prospective Investigation into Cancer and Nutrition. Am J Clin Nutr. 2008 Nov;88(5):1304-12.

Sieri S, Krogh V, Saieva C, Grobbee DE, Bergmann M, Rohrmann S, Tjønneland A, Ferrari P, Chloptsios Y, Dilis V, Jenab M, Linseisen J, Wallström P, Johansson I, Chirlaque MD, Sanchez MJ, Niravong M, Clavel-Chapelon F, Welch AA, Allen NE, Bueno-de-Mesquita HB, van der Schouw YT, Sacerdote C, Panico S, Parr CL, Braaten T, Olsen A, Jensen MK, Bingham S, Riboli E, Slimani N. Alcohol consumption patterns, diet and body weight in 10 European countries. Eur J Clin Nutr. (2009) Nov;63 Suppl 4:S81-100.

Skeie G, Braaten T, Hjartåker A, Lentjes M, Amiano P, Jakszyn P, Pala V, Palanca A, Niekerk EM, Verhagen H, Avloniti K, Psaltopoulou T, Niravong M, Touvier M, Nimptsch K, Haubrock J, Walker

L, Spencer EA, Roswall N, Olsen A, Wallström P, Nilsson S, Casagrande C, Deharveng G, Hellström V, Boutron-Ruault MC, Tjønneland A, Joensen AM, Clavel-Chapelon F, Trichopoulou A, Martinez C, Rodríguez L, Frasca G, Sacerdote C, Peeters PH, Linseisen J, Schienkiewitz A, Welch AA, Manjer J, Ferrari P, Riboli E, Bingham S, Engeset D, Lund E, Slimani N. Use of dietary supplements in the European Prospective Investigation into Cancer and Nutrition calibration study. Eur J Clin Nutr. 2009 Nov;63 Suppl 4:S226-38

Slimani N & Margetts B. Co-editors in a special issue (14 papers) on "Nutrient Intakes and Patterns in the EPIC cohorts from ten European countries" (SNIPE). Eur J Clin Nutr 2009, Nov;63, S1-S274.

Slimani N, Deharveng G, Southgate DA, Biessy C, Chajès V, van Bakel MM, Boutron-Ruault MC, McTaggart A, Grioni S, Verkaik-Kloosterman J, Huybrechts I, Amiano P, Jenab M, Vignat J, Bouckaert K, Casagrande C, Ferrari P, Zourna P, Trichopoulou A, Wirfält E, Johansson G, Rohrmann S, Illner AK, Barricarte A, Rodríguez L, Touvier M, Niravong M, Mulligan A, Crowe F, Ocké MC, van der Schouw YT, Bendinelli B, Lauria C, Brustad M, Hjartåker A, Tjønneland A, Jensen AM, Riboli E, Bingham S. Contribution of highly industrially processed foods to the nutrient intakes and patterns of middle-aged populations in the European Prospective Investigation into Cancer and Nutrition study. Eur J Clin Nutr. 2009 Nov;63 Suppl 4:S206-25

Spencer EA, Key TJ, Appleby PN, van Gils CH, Olsen A, Tjønneland A, Clavel-Chapelon F, Boutron-Ruault MC, Touillaud M, Sánchez MJ, Bingham S, Khaw KT, Slimani N, Kaaks R, Riboli E. Prospective study of the association between grapefruit intake and risk of breast cancer in the European Prospective Investigation into Cancer and Nutrition (EPIC). Cancer Causes Control. 2009 Aug;20(6):803-9.

Suzuki R, Allen NE, Appleby PN, Key TJ, Dossus L, Tjønneland A, Føns Johnsen N, Overvad K, Sacerdote C, Palli D, Krogh V, Tumino R, Rohrmann S, Linseisen J, Boeing H, Trichopoulou A, Makrygiannis G, Misirli G, Bueno-de-Mesquita HB, May AM, Díaz MJ, Sánchez MJ, Barricarte Gurrea A, Rodríguez Suárez L, Buckland G, Larrañaga N, Bingham S, Khaw KT, Rinaldi S, Slimani N, Jenab M, Riboli E, Kaaks R. Lifestyle factors and serum androgens among 636 middle aged men from seven countries in the European Prospective Investigation into Cancer and Nutrition (EPIC). Cancer Causes Control. 2009 Aug;20(6):811-21.

Travier N, Agudo A, May AM, Gonzalez C, Luan J, Besson H, Wareham NJ, Slimani N, Rinaldi S, Clavel-Chapelon F, Boutron-Ruault MC, Palli D, Agnoli C, Mattiello A, Tumino R, Vineis P, Rodriguez L, Sanchez MJ, Dorronsoro M, Barricarte A, Tormo MJ, Norat T, Mouw T, Key TJ, Spencer EA, Bueno-de-Mesquita HB, Vrieling A, Orfanos P, Naska A, Trichopoulou A, Rohrmann S, Kaaks R,

M Bergmann M, Boeing H, Hallmans G, Johansson I, Manjer J, Lindkvist B, Jakobsen MU, Overvad K, Tjonneland A, Halkjaer J, Lund E, Braaten T, Odysseos A, Riboli E, Peeters PH. Smoking and body fatness measurements: A cross-sectional analysis in the EPIC-PANACEA study. Prev Med. 2009 Nov;49(5):365-73.

Travis RC, Crowe FL, Allen NE, Appleby PN, Roddam AW, Tjønneland A, Olsen A, Linseisen J, Kaaks R, Boeing H, Kröger J, Trichopoulou A, Dilis V, Trichopoulos D, Vineis P, Palli D, Tumino R, Sieri S, Bueno-de-Mesquita HB, van Duijnhoven FJ, Chirlaque MD, Barricarte A, Larrañaga N, González CA, Argüelles MV, Sánchez MJ, Stattin P, Hallmans G, Khaw KT, Bingham S, Rinaldi S, Slimani N, Jenab M, Riboli E, Key TJ. Serum vitamin D and risk of prostate cancer in a case-control analysis nested within the European Prospective Investigation into Cancer and Nutrition (EPIC). Am J Epidemiol. 2009 May 15;169(10):1223-32.

Travis RC, Spencer EA, Allen NE, Appleby PN, Roddam AW, Overvad K, Johnsen NF, Olsen A, Kaaks R, Linseisen J, Boeing H, Nöthlings U, Bueno-de-Mesquita HB, Ros MM, Sacerdote C, Palli D, Tumino R, Berrino F, Trichopoulou A, Dilis V, Trichopoulos D, Chirlaque MD, Ardanaz E, Larranaga N, Gonzalez C, Suárez LR, Sánchez MJ, Bingham S, Khaw KT, Hallmans G, Stattin P, Rinaldi S, Slimani N, Jenab M, Riboli E, Key TJ. Plasma phyto-oestrogens and prostate cancer in the European Prospective Investigation into Cancer and Nutrition. Br J Cancer. 2009 Jun 2;100(11):1817-23.

Travis RC, Spencer EA, Allen NE, Appleby PN, Roddam AW, Overvad K, Johnsen NF, Olsen A, Kaaks R, Linseisen J, Boeing H, Nöthlings U, Bueno-de-Mesquita HB, Ros MM, Sacerdote C, Palli D, Tumino R, Berrino F, Trichopoulou A, Dilis V, Trichopoulos D, Chirlaque MD, Ardanaz E, Larranaga N, Gonzalez C, Suárez LR, Sánchez MJ, Bingham S, Khaw KT, Hallmans G, Stattin P, Rinaldi S, Slimani N, Jenab M, Riboli E, Key TJ. Plasma phyto-oestrogens and prostate cancer in the European Prospective Investigation into Cancer and Nutrition. Br J Cancer. 2009 Jun 2;100(11):1817-23.

van Bakel MM, Kaaks R, Feskens EJ, Rohrmann S, Welch AA, Pala V, Avloniti K, van der Schouw YT, van der A DL, Du H, Halkjaer J, Tormo MJ, Cust AE, Brighenti F, Beulens JW, Ferrari P, Biessy C, Lentjes M, Spencer EA, Panico S, Masala G, Bueno-de-Mesquita HB, Peeters PH, Trichopoulou A, Psaltopoulou T, Clavel-Chapelon F, Touvier M, Skeie G, Rinaldi S, Sonestedt E, Johansson I, Schulze M, Ardanaz E, Buckland G, Tjønneland A, Overvad K, Bingham S, Riboli E, Slimani N. Dietary glycaemic index and glycaemic load in the European Prospective Investigation into Cancer and Nutrition. Eur J Clin Nutr. (2009) Nov;63 Suppl 4:S188-205.

 $\label{eq:continuous} \mbox{Van Bakel MM}, \mbox{Slimani N}, \mbox{Feskens EJ}, \mbox{Du H}, \mbox{Beulens} \mbox{JW}, \mbox{van der Schouw YT}, \mbox{Brighenti F}, \mbox{Halkjaer J}, \mbox{Cust} \mbox{Uust} \mbox{Supplementation} \mbox{Supplementati$

AE, Ferrari P, Brand-Miller J, Bueno-de-Mesquita HB, Peeters P, Ardanaz E, Dorronsoro M, Crowe FL, Bingham S, Rohrmann S, Boeing H, Johansson I, Manjer J, Tjonneland A, Overvad K, Lund E, Skeie G, Mattiello A, Salvini S, Clavel-Chapelon F, Kaaks R. Methodological challenges in the application of the glycemic index in epidemiological studies using data from the European Prospective Investigation into Cancer and Nutrition. J Nutr. 2009 Mar;139(3):568-75.

van Duijnhoven FJ, Bueno-De-Mesquita HB, Ferrari P. Jenab M. Boshuizen HC. Ros MM. Casagrande C, Tjønneland A, Olsen A, Overvad K, Thorlacius-Ussing O, Clavel-Chapelon F, Boutron-Ruault MC, Morois S, Kaaks R, Linseisen J, Boeing H, Nöthlings U, Trichopoulou A, Trichopoulos D, Misirli G, Palli D, Sieri S, Panico S, Tumino R, Vineis P, Peeters PH, van Gils CH, Ocké MC, Lund E, Engeset D, Skeie G, Suárez LR, González CA, Sánchez MJ, Dorronsoro M, Navarro C, Barricarte A, Berglund G, Manjer J, Hallmans G, Palmqvist R, Bingham SA, Khaw KT, Key TJ, Allen NE, Boffetta P, Slimani N, Rinaldi S, Gallo V, Norat T, Riboli E. Fruit, vegetables, and colorectal cancer risk: the European Prospective Investigation into Cancer and Nutrition. Am J Clin Nutr. 2009 May;89(5):1441-52.

Vesper HW, Slimani N, Hallmans G, Tjønneland A, Agudo A, Benetou V, Bingham S, Boeing H, Boutron-Ruault MC, Bueno-de-Mesquita HB, Chirlaque D, Clavel-Chapelon F, Crowe F, Drogan D, Ferrari P, Johansson I, Kaaks R, Linseisen J, Lund E, Manjer J, Mattiello A, Palli D, Peeters PH, Rinaldi S, Skeie G, Trichopoulou A, Vineis P, Wirfält E, Overvad K, Strömberg U. Cross-sectional study on acrylamide hemoglobin adducts in subpopulations from the European Prospective Investigation into Cancer and Nutrition (EPIC) Study. J Agric Food Chem. 2008 Aug 13;56(15):6046-53.

Weikert C, Dietrich T, Boeing H, Bergmann MM, Boutron-Ruault MC, Clavel-Chapelon F, Allen N, Key T, Lund E, Olsen A, Tjønneland A, Overvad K, Rohrmann S, Linseisen J, Pischon T, Trichopoulou A, Weinehall L, Johansson I, Sánchez MJ, Agudo A, Barricarte A, Amiano P, Chirlaque MD, Quirós JR, Wirfalt E, Peeters PH, Bueno-de-Mesquita HB, Vrieling A, Pala V, Palli D, Vineis P, Tumino R, Panico S, Bingham S, Khaw KT, Norat T, Jenab M, Ferrari P, Slimani N, Riboli E. Lifetime and baseline alcohol intake and risk of cancer of the upper aero-digestive tract in the European Prospective Investigation into Cancer and Nutrition (EPIC) study. Int J Cancer. 2009 Jul 15;125(2):406-12.

Weiss JM, Huang WY, Rinaldi S, Fears TR, Chatterjee N, Hsing AW, Crawford ED, Andriole GL, Kaaks R, Hayes RB. Endogenous sex hormones and the risk of prostate cancer: A prospective study. Int J Cancer. 2008 May 15;122(10):2345-50.

Welch AA, Fransen H, Jenab M, Boutron-Ruault MC, Tumino R, Agnoli C, Ericson U, Johansson I, Ferrari P, Engeset D, Lund E, Lentjes M, Key T, Touvier M, Niravong M, Larrañaga N, Rodríguez L,

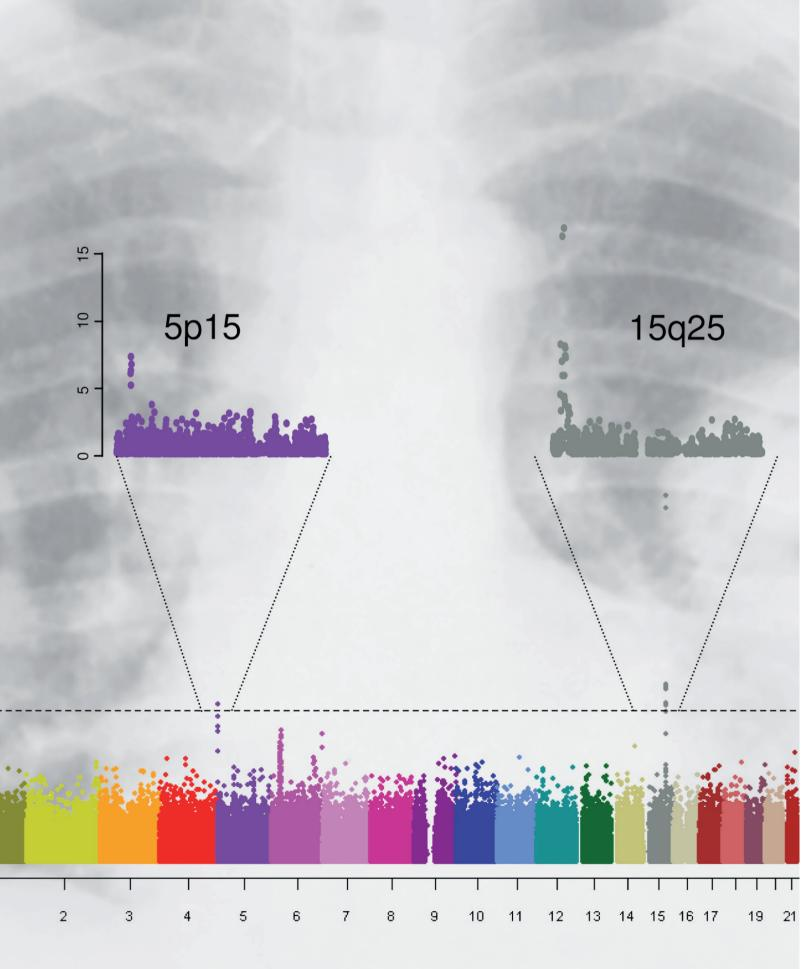
Ocké MC, Peeters PH, Tjønneland A, Bjerregaard L, Vasilopoulou E, Dilis V, Linseisen J, Nöthlings U, Riboli E, Slimani N, Bingham S. Variation in intakes of calcium, phosphorus, magnesium, iron and potassium in 10 countries in the European Prospective Investigation into Cancer and Nutrition study. Eur J Clin Nutr. 2009 Nov;63 Suppl 4:S101-21.

SECTION OF GENETICS (GEN)

Section HeadDr Paul Brennan

Identifying specific genes and gene variants that contribute to the development of cancer is important for a number of reasons. These include understanding in greater depth the biological pathways that are involved in cancer, elucidating how environmental factors may exert their effects in combination with genes, and identifying individuals who are at high enough risk that they are likely to benefit from existing risk reduction strategies.

The Genetics Section comprises two Groups with the overall mission of identifying genes involved in cancer, characterising the spectrum of pathogenic sequence variants that they harbour, and understanding how they interact with non-genetic factors. These are the Genetic Epidemiology Group (GEP) and the Genetic Cancer Susceptibility Group (GCS). GEP is mainly involved in coordinating large population-based epidemiological studies and analysis of multiple common genetic variants in order to identify new susceptibility loci. Cancers of primary interest include those of the lung and upper aerodigestive tract (including the nasopharynx) as well as kidney cancer and rarer childhood cancers. GCS is mainly involved in identification of rare variants or mutations in known or strong candidate cancer loci that result in a substantial cancer risk. The main focus is on breast cancer, in particular basal-type breast tumours. with a growing interest in melanoma. Findings from the GCS Group may have direct prevention implications by resulting in more accurate analysis of clinical mutation screening data from high-risk susceptibility genes such as BRCA1, BRCA2, MLH1 and MSH2. GCS also provides a genotyping platform service for both Groups.



GENETIC EPIDEMIOLOGY GROUP (GEP)

Group Head

Dr Paul Brennan

Scientists

Dr James McKay Dr Ghislaine Scelo

Staff

Ms Amelie Chabrier Ms Valerie Gaborieau Ms Yvette Granjard Ms Helene Renard

Visiting scientists

Dr A. Boroda (May 2009-June 2009)

Postdoctoral fellows

Dr D. Anantharaman (from January 2009)

Dr K. Braga Ribeiro (from October 2007)

Dr D. Chen

Dr J. Fachiroh

Dr M. Johansson (from September 2008)

Dr E. Lips (February 2008–January 2009)

Dr K. Szymanska (until April 2008)

Dr M. Timofeeva (from July 2009)

Dr T. Truong (from December 2007)

Dr K. Urayama

Students

M. Delahaye

Mr S. Oh (July 2008-October 2008)

J. Matyjasik (February 2008–July 2008)

M. Lener (February 2008-July 2008)

GENETIC AND MOLECULAR EPIDEMIOLOGY OF ALCOHOL- AND TOBACCO-RELATED CANCERS

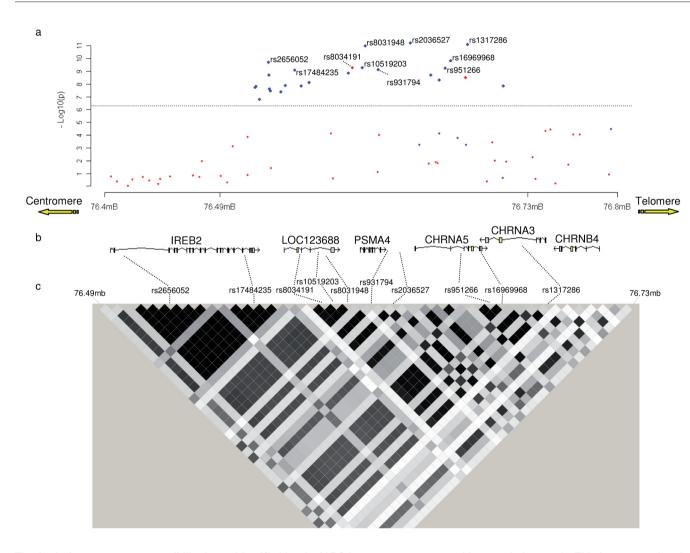
GEP is currently undertaking large multipartner genetic epidemiology studies of cancers strongly related to tobacco and alcohol-principally lung and aerodigestive cancers, but also kidney cancers. These include candidate gene studies, and increasingly genomewide association studies.

A series of large multicentre case-control studies of lung, upper aerodigestive and kidney cancers has been completed in Europe and Latin America, comprising over 15 000 subjects. Genomewide association studies are currently underway in collaboration with the Centre National de Genotypage (Evry, France) to help identify new genes for these cancers, and the first results for lung cancer have been published (Hung et al., Nature 2008; Mc Kay et al., Nature Genetics, 2008).

The Group is also working with the International Lung Cancer Consortium (ILCCO) and the International Head and Neck Cancer Epidemiology (INHANCE) Consortium, with the aim of pooling

information and results from all large studies of lung and aero-digestive cancers.

A large genome-wide study of kidney cancer is also underway in collaboration with the Centre National de Genotypage and the US National Cancer Institute. Complete results are expected before the end of 2009. Plans have also been developed in collaboration with the Centre International de Genotypage for a large-scale tumour sequencing project of kidney tumours (the CAGEKID project).



The 15q25 Lung cancer susceptibility locus identified by the IARC lung cancer genome-wide association study. This locus contains three nictonic acetylcholine receptor genes, *CHRNA5*, *CHRNA3* and *CHRNB4*. (a) P-values for SNPs genotyped in the 15q25 region (76.4-76.8mB). The blue line indicates the threshold of p<5X10-7 at which results were considered genome-wide significant. Points labeled with rs numbers have a p<1X10-9. Points in red are genotyped in the 317K Illumina panel; points in blue indicate additional genotyped SNPs (Taqman). (b),(c) The high LD genomic region approximately delineated by rs4887053 (76.49 mB) and rs12594247 (76.73 mB) containing the SNPs strongly associated with lung cancer risk. (b) The positions of the 6 known genes. (c)The pairwise r2 estimates for the 46 common SNPs from 76.49mB and 76.73mB in controls of the central Europe IARC study, with increasing shades of grey indicating higher degree of r2 values. The majority of pairwise D' estimates for these SNPs exceed 0.8.

Russian Cohort Study

We are coordinating a large cohort study in Russia, along with colleagues in the Cancer Research Centre of Moscow and the Clinical Trials Service Unit of the University of Oxford. Over 200 000 adults have already been recruited from 3 cities in Western Siberia (Barnaul, Biysk and Tomsk) with collection of extensive questionnaire information and DNA. Follow-up is underway to identify cancer and other chronic disease outcomes, and future analyses will focus on understanding the causes of the extremely high mortality rates among adults in middle age in this region. Initial analysis of over 50 000 people from these regions who died of various causes has provided strong evidence that alcohol is the cause of more than half of all Russian deaths at ages 15-54, and accounts for most of the recent large fluctuations in Russian mortality (Zaridze et al., Lancet 2009).

NASOPHARYNGEAL CARCINOMA

Nasopharyngeal carcinoma (NPC) is a malignancy with a wide range of incidence rates across the world. In most areas, it is rare (e.g. 0.5 cases per 100 000 per year in the UK), but in certain regions it occurs in an endemic form with an incidence 10- to 40-fold higher. Endemic regions include the southern parts of China, other parts of Southeast Asia, and the Maghreb (Morocco, Algeria and Tunisia). Along with partners in Malaysia and Thailand, we are conducting studies on the role of genes and environmental factors in the etiology of NPC in Southeast Asia. This study aims to be one of the world's largest studies of NPC with at least 1000 case-control pairs as well as multi-case families. Currently the study sites consist of nationwide efforts in Thailand coordinated by the National Cancer Institute in Bangkok, and in the Sarawak region of Malaysia coordinated by the Kuching General Hospital. Upon completion of recruitment, we aim to conduct genome-wide studies of NPC to investigate genes associated with onset and survival.

CANCER IN CHILDREN AND YOUNG ADULTS

We are helping to initiate pilot studies of non-central nervous system embryonal cancers that occur in childhood and young adulthood. Apart from most common cancers at these ages (leukemia and central nervous system tumours), there is a lack of large-scale etiological studies in all types of childhood cancers, and data on causes and mechanisms are very limited. With a large international study, we aim to investigate the role of exposure to suspected risk factors at different key periods (preconceptional, prenatal, and postnatal), genetic susceptibility factors and gene-environment interactions, as well as novel molecular markers (e.g. DNA methylation and repair capacity). The study will include retinoblastoma, Wilms' tumour, rhabdomyosarcoma, neuroblastoma, and hepatoblastoma.

PUBLICATIONS

Abnet CC, Kamangar F, Islami F, et al. Tooth loss and lack of regular oral hygiene are associated with higher risk of esophageal squamous cell carcinoma. Cancer Epidemiol Biomarkers Prev 17(11):3062-8, 2008

Balbo S, Hashibe M, Gundy S, et al. N2-ethyldeoxyguanosine as a potential biomarker for assessing effects of alcohol consumption on DNA. Cancer Epidemiol Biomarkers Prev 17(11):3026-32, 2008.

Becker N, Fortuny J, Alvaro T, et al. Medical history and risk of lymphoma: results of a European case-control study (EPILYMPH). J Cancer Res Clin Oncol 135(8):1099-107, 2009.

Berthiller J, Lee YC, Boffetta P, et al. Marijuana smoking and the risk of head and neck cancer: pooled analysis in the INHANCE consortium. Cancer Epidemiol Biomarkers Prev 18(5):1544-51, 2009

Boccia S, Boffetta P, Brennan P, et al. Meta-analyses of the methylenetetrahydrofolate reductase C677T and A1298C polymorphisms and risk of head and neck and lung cancer. Cancer Lett 273(1):55-61, 2009.

Boffetta P, Hel OV, Kricker A, et al. Exposure to ultraviolet radiation and risk of malignant lymphoma and multiple myeloma--a multicentre European case-control study. Int J Epidemiol 37(5): 1080-94, 2008.

Brennan P, McKay J, Moore L, et al. Obesity and cancer: Mendelian randomization approach utilizing the FTO genotype. Int J Epidemiol 38(4)971-5, 2009.

Brennan P, van der Hel O, Moore LE, et al. Tobacco smoking, body mass index, hypertension, and kidney cancer risk in central and eastern Europe. Br J Cancer 99(11):1912-5, 2008.

Campa D, McKay J, Sinilnikova O, et al. Genetic variation in genes of the fatty acid synthesis pathway and breast cancer risk. Breast Cancer Res Treat 2009 [Epub ahead of print].

Canova C, Hashibe M, Simonato L, et al. Genetic associations of 115 polymorphisms with cancers of the upper aerodigestive tract across 10 European countries: the ARCAGE project. Cancer Res 69(7):2956-65, 2009.

Chuang SC, Hashibe M, Scelo G, et al. Risk of Second Primary Cancer among Esophageal Cancer Patients: a Pooled Analysis of 13 Cancer Registries. Cancer Epidemiol Biomarkers Prev 17(6):1543-9, 2008.

Chuang SC, Scelo G, Tonita JM, et al. Risk of second primary cancer among patients with head and neck cancers: A pooled analysis of 13 cancer registries. Int J Cancer 15;123(10):2390-6, 2008.

Cocco P, Brennan P, Ibba A, et al. Plasma polychlorobiphenyl and organochlorine pesticide level and risk of major lymphoma subtypes. Occup Environ Med 65(2)132-140, 2008.

de Sanjose S, Benavente Y, Vajdic CM, et al. Hepatitis C and non-Hodgkin lymphoma among 4784 cases and 6269 controls from the International Lymphoma Epidemiology Consortium. Clin Gastroenterol Hepatol 6(4):451-8, 2008.

De Stefani E, Boffetta P, Deneo-Pellegrini H, et al. Meat intake, meat mutagens and risk of lung cancer in Uruguayan men. Cancer Causes Control 2009 Aug 14. [Epub ahead of print].

Dossus L, McKay JD, Canzian F, et al. Polymorphisms of genes coding for ghrelin and its receptor in relation to anthropometry, circulating levels of IGF-I and IGFBP-3, and breast cancer risk: a case-control study nested within the European Prospective Investigation into Cancer and Nutrition (EPIC). Carcinogenesis 29(7):1360-6, 2008.

Ekström Smedby K, Vajdic CM, et al. Autoimmune disorders and risk of non-Hodgkin lymphoma subtypes: a pooled analysis within the InterLymph Consortium. Blood 111(8):4029-38, 2008.

Gajalakshmi V, Mathew A, Brennan P, et al. Breastfeeding and breast cancer risk in India: a multicenter case-control study. Int J Cancer 125(3):662-5, 2009.

Garcia-Closas M, Hall P, Nevanlinna H, et al. Heterogeneity of breast cancer associations with five susceptibility Loci by clinical and pathological characteristics. PLoS Genet 4(4):e1000054, 2008.

Hashibe M, Brennan P, Chuang SC, et al. Interaction between tobacco and alcohol use and the risk of head and neck cancer: pooled analysis in the International Head and Neck Cancer Epidemiology Consortium. Cancer Epidemiol Biomarkers Prev 18(2):541-50, 2009.

Hashibe M, McKay JD, Curado MP, et al. Multiple ADH genes are associated with upper aerodigestive cancers. Nat Genet 40(6):707-9, 2008.

Heath SC, Gut IG, Brennan P, et al. Investigation of the fine structure of European populations with applications to disease association studies. Eur J Hum Genet 16(12):1413-1429, 2008.

Heck JE, Charbotel B, Moore LE, et al. Occupation and renal cell cancer in Central and Eastern Europe. Occup Environ Med 2009 Sep 7. [Epub ahead of print].

Heck JE, Sapkota A, Vendhan G, et al. Dietary risk factors for hypopharyngeal cancer in India. Cancer Causes Control 19(10):1329-37, 2008.

Hermann S, Rohrmann S, Linseisen J, et al. Level of education and the risk of lymphoma in the European prospective investigation into cancer and nutrition. J Cancer Res Clin Oncol July 2009 (Epub ahead of print).

Hung RJ*, McKay JD* (*equally contributing authors), Gaborieau V, et al. A genome-wide association study identifies a susceptibility locus for lung cancer encompassing nicotinic acetylcholine receptor subunit genes on 15q25. Nature 2008 452(7187):633-7.

Hung RJ, Christiani DC, Risch A, et al. International lung cancer consortium: pooled analysis of sequence variants in DNA repair and cell cycle pathways. Cancer Epidemiol Biomarkers Prev 17(11):3081-9, 2008

Jenab M, McKay J, Bueno-de-Mesquita HB, et al. Vitamin D receptor and calcium sensing receptor polymorphisms and the risk of colorectal cancer in European populations. Cancer Epidemiol Biomarkers Prev 18(9):2485-91, 2009.

Jenab M, McKay JD, Ferrari P, et al. CDH1 gene polymorphisms, smoking, Helicobacter pylori infection and the risk of gastric cancer in the European Prospective Investigation into Cancer and Nutrition (EPIC-EURGAST). Eur J Cancer 2008;44:774-80.

Johansson M, McKay JD, Rinaldi S, et al. Genetic and plasma variation of insulin-like growth factor binding proteins in relation to prostate cancer incidence and survival. Prostate 69(12):1281-91, 2009.

Johansson M, McKay JD, Wiklund F, et al. Genetic variation in the SST gene and its receptors in relation to circulating levels of insulin-like growth factor-I, IGFBP3, and prostate cancer risk. Cancer Epidemiol Biomarkers Prev 18(5):1644-50, 2009.

Johansson M, Van Guelpen B, Vollset SE, et al. One-carbon metabolism and prostate cancer risk: prospective investigation of seven circulating B vitamins and metabolites. Cancer Epidemiol Biomarkers Prev 18(5):1538-43, 2009.

Szymanska K, Levi JE, Menezes A, et al. TP53 and EGFR mutations in combination with lifestyle risk factors in tumors of the upper aerodigestive tract from South America. Carcinogenesis (in press).

Karami S, Boffetta P, Rothman N, et al. Renal cell carcinoma, occupational pesticide exposure, and modification by glutathione S-transferase polymorphisms. Carcinogenesis. 29(8):1567-71, 2008.

Karami S, Brennan P, Hung RJ, et al. Vitamin D receptor polymorphisms and renal cancer risk in Central and Eastern Europe. J Toxicol Environ Health 71(6):367-72, 2008.

Karami S, Brennan P, Rosenberg PS, et al. Analysis of SNPs and haplotypes in vitamin D pathway genes and renal cancer risk. PLoS One. 2009 Sep 15;4(9): e7013

Lagiou P, Georgila C, Minaki P, et al. Alcohol-related cancers and genetic susceptibility in Europe: the ARCAGE project: study samples and data collection. Eur J Cancer Prev 18(1):76-84, 2009.

Lagiou P, Talamini R, Samoli E, et al. Diet and upperaerodigestive tract cancer in Europe: The ARCAGE study. Int J Cancer 124(11):2671-6, 2009.

Lee YC, Boffetta P, Sturgis EM, et al. Involuntary smoking and head and neck cancer risk: pooled analysis in the international head and neck cancer epidemiology consortium. Cancer Epidemiol Biomarkers Prev 17(8):1974-81, 2008.

Lips E, Gaborieau V, McKay JD, et al. Association between a 15q25 gene variant, smoking intensity, and tobacco related cancers among 17,000 individuals. International Journal of Epidemiology (in press).

Lubin JH, Purdue M, Kelsey K, et al. Total Exposure and Exposure Rate Effects for Alcohol and Smoking and Risk of Head and Neck Cancer: A Pooled Analysis of Case-Control Studies. Am J Epidemiol. 2009 Sep 10. [Epub ahead of print].

Mathew A, Gajalakshmi V, Rajan B, Kanimozhi V, Brennan P, Mathew BS, Boffetta P. Anthropometric factors and breast cancer risk among urban and rural women in South India: a multicentric case-control study. Br J Cancer. 2008 Jul 8;99(1):207-13.

Mathew A, Gajalakshmi V, Rajan B, Kanimozhi VC, Brennan P, Binukumar BP, Boffetta P. Physical activity levels among urban and rural women in south India and the risk of breast cancer: a case-control study. Eur J Cancer Prev 18(5):368-76, 2009.

Maule M, Scélo G, Pastore G, et al. Risk of second malignant neoplasms after childhood central nervous system malignant tumours: An international study. Eur J Cancer 44(6):830-9, 2008.

McKay JD, Hashibe M, Hung RJ, et al. Sequence Variants of NAT1 and NAT2 and Other Xenometabolic Genes and Risk of Lung and Aerodigestive Tract Cancers in Central Europe. Cancer Epidemiol Biomarkers Prev 17(1):141-7, 2008.

McKay JD, Hung RJ, Gaborieau V, et al. Lung cancer susceptibility locus at 5p15.33. Nat Genet. 40(12):1404-6, 2008.

McKay JD, McCullough ML, Ziegler RG, et al. Vitamin d receptor polymorphisms and breast cancer risk: results from the national cancer institute breast and prostate cancer cohort consortium. Cancer Epidemiol Biomarkers Prev 18(1):297-305, 2009.

Moore LE, Hung R, Karami S, et al. Folate metabolism genes, vegetable intake and renal cancer risk in central Europe. Int J Cancer 122(8)1710-5, 2008.

Negri E, Boffetta P, Berthiller J, et al. Family history of cancer: Pooled analysis in the International Head and Neck Cancer Epidemiology Consortium. Int J Cancer 2008 124(2):394-401.

Nickerson ML, Jaeger E, Shi Y, et al. Improved identification of von Hippel-Lindau gene alterations in clear cell renal tumors. Clin Cancer Res 14(15):4726-34 (2008).

Nieters A, Rohrmann S, Becker N, et al. Smoking and lymphoma risk in the European prospective investigation into cancer and nutrition. Am J Epidemiol 167(9):1081-9, 2008.

Olsson AC, Fevotte J, Fletcher T, et al. Occupational Exposure to Polycyclic Aromatic Hydrocarbons and Lung Cancer Risk: a Multicenter Study in Europe. Occup Environ Med. 2009 Sep 22. [Epub ahead of print].

Purdue MP, Hashibe M, Berthiller J, et al. Type of alcoholic beverage and risk of head and neck cancer—a pooled analysis within the INHANCE Consortium. Am J Epidemiol 169(2):132-42, 2009.

Sangrajrang S, Sato Y, Sakamoto H, et al. Genetic polymorphisms of estrogen metabolizing enzyme and breast cancer risk in Thai women. Int J Cancer 125(4):837-43, 2009.

Sapkota A, Gajalakshmi V, Jetly DH, et al. Indoor air pollution from solid fuels and risk of hypopharyngeal/laryngeal and lung cancers: a multicentric case-control study from India. Int J Epidemiol 37(2):321-8, 2008.

Sapkota A, Hsu CC, Zaridze D, et al. Dietary risk factors for squamous cell carcinoma of the upper aerodigestive tract in central and eastern Europe. Cancer Causes Control 19(10):1161-70, 2008.

Udler MS, Meyer KB, Pooley KA, et al. FGFR2 variants and breast cancer risk: fine-scale mapping using African American studies and analysis of chromatin conformation. Hum Mol Genet. 18(9):1692-703, 2009.

Vaissière T, Hung RJ, Zaridze D, et al. Quantitative analysis of DNA methylation profiles in lung cancer identifies aberrant DNA methylation of specific genes and its association with gender and cancer risk factors. Cancer Res. 69(1):243-52, 2009.

Vajdic CM, Falster MO, de Sanjose S, et al. Atopic disease and risk of non-Hodgkin lymphoma: an InterLymph pooled analysis. Cancer Res. 2009 Aug 15;69(16):6482-9. Epub 2009 Aug 4.

Vineis P, Brennan P, Canzian F, et al. Expectations and challenges stemming from genome-wide association studies. Mutagenesis 23(6):439-44, 2008

Zaridze D, Brennan P, Boreham J, et al. Alcohol and cause-specific mortality in Russia: a retrospective case-control study of 48,557 adult deaths. Lancet 373(9682), 2201-14, 2009.

Zhang Y, Sanjose SD, Bracci PM, et al. Personal Use of Hair Dye and the Risk of Certain Subtypes of Non-Hodgkin Lymphoma. Am J Epidemiol 167(11):1321-31, 2008.

MEETINGS HOSTED BY THE GENETIC EPIDEMIOLOGY GROUP

Central Europe studies on Pancreatic and Kidney Cancer Study Group Meeting – Prague, Czech Republic - 8 April 2008

Central Europe studies on Pancreatic and Kidney Cancer Study Group Meeting – Prague, Czech Republic - 3-4 March 2009

6th Annual ILCCO (International Lung Cancer Consortium) meeting – Paris, France - 23-24 March 2009

Kidney Cancer Genomics Meeting – Lyon, France - 19 October 2009

GENETIC CANCER SUSCEPTIBILITY (GCS)

Group Head

Dr Fabienne Lesueur (acting) Dr Sean Tavtigian (until October 2009)

Secretary

Ms Antoinette Trochard

Scientist

Dr Florence Le Calvez-Kelm

Staff

Mr Geoffroy Durand Ms Nathalie Forey Ms Sandrine McKay-Chopin Ms Jocelyne Michelon Ms Nivonirina Robinot Ms Catherine Voegele

Visiting Scientists

Prof. A. Thomas (May 2009-June 2009)

Postdoctoral fellows

Dr J. Ahmad Dr F. Damiola (from November 2008) Dr S. Garritano (until August 2008)

Students

Ms A. Herkert (October 2008-November 2008) Ms B.T.T. Nguyen Ms C. Tessereau (February 2009-May 2009) Ms R. Tricarico (September 2009-October 2009) Mr M. Vallée During the 2008 and 2009, the GCS Group has been active in four areas: analysis of unclassified variants in high-risk cancer susceptibility genes, case-control mutation screening of intermediate-risk breast cancer susceptibility genes, the genetics of melanoma susceptibility, and development of an array services platform to support multi-Group collaborative projects.

Analysis of unclassified variants.

In North America, Europe, Australia and Japan, genetic testing of high-risk cancer susceptibility genes is becoming an increasingly important component of the clinical management of at-risk patients and their close relatives. The vast majority of genetic testing of cancer susceptibility genes is directed towards the established high-risk breast cancer and colon cancer susceptibility genes, especially BRCA1, BRCA2, MLH1 and MSH2. De novo testing of an at-risk patient usually involves a mutation screen of the coding exons and proximal splice junction regions of the underlying susceptibility gene(s), often augmented with a screen for duplications or deletions of individual exons (*Tavtigian and Le Calvez-Kelm, 2007); consequently, the tests are technologically demanding and relatively expensive.

In addition to insertion-deletion mutations and other protein truncating sequence variants that are highly likely to damage protein function and are consequently generally classified as pathogenic a priori, mutation screening often reveals the presence of single nucleotide substitutions and other variants whose effects on gene function and disease risk are not immediately predictable. As a group, these are often referred to as

unclassified variants (UVs). Over the last several years, we have contributed to a consortium focusing on the analysis of UVs in BRCA1 and BRCA2. Three notable achievements of our consortium have been: (1) to create a Bayesian method for assessing UVs that combines data across several independent data types in order to calculate an integrated posterior probability that a sequence variant is pathogenic (*Goldgar et al., 2004, *Easton et al., 2007; *Goldgar et al. 2008; *Tavtigian et al., 2008); (2) to convene in February 2008 an IARC Working Group on Unclassified Genetic Variants that resulted in clinically applicable guidelines for UV classification (*Plon et al., 2008) (Tables 1 and 2) and began the diffusion of our Bayesian integrated evaluation beyond the breast cancer genetics community; and (3) to convene in February 2009 an IARC Working Group on Unclassified Genetic Variants in the mismatch repair genes, with the specific intent of adapting the Bayesian integrated evaluation to the colon cancer susceptibility genes.

Table 1. Proposed Classification System for Sequence Variants Identified by Genetic Testing

Class	Description	Probability of being pathogenic
5	Definitely pathogenic >0.99	
4	Likely pathogenic	0.95-0.99
3	Uncertain	0.05-0.949
2	Likely not pathogenic or of little clinical significance	0.001-0.049
1	Not pathogenic or of no clinical significance	<0.001

Table 2. Testing Recommendations Associated with Each Class of Variant

Class	Clinical Testing	Surveillance recommendations if at-risk relative is positive	Research testing of family members
5	Test at-risk relatives for variant	Full high-risk surveillance guidelines	Not indicated
4	Test at-risk relatives for variant ^a	Full high-risk surveillance guidelines	May be helpful to further classify variant
3	Do not use for predictive testing in at-risk relatives ^a	Based on family history (and other risk factors)	May be helpful to further classify variant
2	Do not use for predictive testing in at-risk relatives ^a	Treat as "no mutation detected" for this disorder"	May be helpful to further classify variant
1	Do not use for predictive testing in at-risk relatives ^a	Treat as "no mutation detected" for this disorder"	Not indicated

^aRecommend continuing to test proband for any additional testing modalities available for the disorder in question: e.g., rearrangement testing.

CASE-CONTROL MUTATION SCREENING OF INTERMEDIATE-RISK BREAST CANCER SUSCEPTIBILITY GENES. The known highrisk breast cancer susceptibility genes explain about 25% of the familial relative risk of breast cancer, and the common risk-SNPs detected by recent GWAS studies are not responsible for more than about 10% of the familial relative risk. Thus in breast cancer (as well as colon and prostate cancer) genetics, there is an emerging problem of «missing heritability» (Maher, 2008; Easton and Eeles, 2008). One strong possibility is that uncommonto-rare variants in intermediate-risk susceptibility genes, typified by ATM and CHEK2, are responsible for an important component of the missing heritability.

We are just finishing Year 2 of a 5-year NIH-funded project to examine this hypothesis. The main approach of the project is full open reading frame mutation screening of carefully selected candidate genes from a series of 1250 breast cancer cases and a similar number of ethnicallymatched controls. The candidate genes

are selected each year by an advisory committee, and the majority of the cases and controls are from the population centers of the NIH sponsored Breast Cancer Family Registries. Preliminary results have been encouraging. We have published a laboratory methods paper (*Nguyen et al., 2009) and an analysis of the intermediate risk susceptibility gene ATM (*Tavtigian et al., 2009). In the latter work we demonstrate the effectiveness of our bioinformatic approach to analysis of rare missense substitutions while also demonstrating the importance of rare missense substitutions in ATM to breast cancer susceptibility. Over the next three and a half years, we will be able to analyse a considerable number of candidate genes via this approach, and look forward to further elucidating the genetic basis of breast cancer susceptibility.

GENETICS OF MELANOMA SUSCEPTIBILITY. Mutations in two genes encoding cell cycle regulatory proteins have been shown to cause familial cutaneous malignant melanoma (CMM). About 20%

of melanoma-prone families bear a point mutation in the CDKN2A locus at 9p21, which encodes two unrelated proteins, p16 (INK4a) and p14 (ARF). Rare mutations in CDK4 have also been linked to the disease. Although the CDKN2A gene has been shown to be the major melanoma predisposing gene, there remains a significant proportion of melanoma kindreds linked to 9p21 in which germline mutations of CDKN2A have not been identified through direct exon sequencing. To assess the contribution of large rearrangements in CDKN2A to the disease, we performed multiplex ligation-dependent probe amplification (MLPA) in the French melanoma-prone families set. Overall, we showed that genomic deletions represent 2.1% of total mutations in this series (*Lesueur et al.,

In melanoma-prone families, the effect of CDKN2A is modified by subject-related phenotypes such as skin type, nevus count and sun sensitivity, as well as genetic variants in the highly polymorphic

pigmentation gene MC1R. We have investigated the effect of the GST genes, which are involved in detoxification of metabolites after UV exposure, on melanoma risk in multigenerational melanoma-prone families with CDKN2A mutations. We found that the GSTT1 null allele modifies the risk of developing melanoma in carriers of a high-risk CDKN2A mutation, even after adjustment for MC1R gneotype and host factors. Thus it is becoming clear that multiple genetic modifiers influence melanoma risk (*Chaudru et al., 2009).

Following a strategy similar to one we have developed to identify and analyse intermediate-risk genes for breast cancer, our next goal is to investigate strong candidate genes of the pigmentation pathway through a case—control mutation screening using subjects from the EPIC cohort.

Array services. The GCS Group took delivery of an Illumina BeadArray reader/ Goldengate platform in April 2008. Workflows for SNP genotyping, methylation profiling and gene expression profiling have been validated, and GCS staff have been trained accordingly. Several projects have been executed on the Illumina platform. In support of a GCS breast cancer genetics project, we have created and validated a custom 384-SNP worldwide ancestry informative marker panel. In support of an EGE project, we used the Illumina Cancer Panel I methylation kit to profile the promoter methylation of 807 cancer-related genes in a series of hepatocelular, breast and esophageal carcinomas and surrounding tissues. Manuscripts related to the methylation studies are in preparation, and larger sample series will likely be analysed in the near future. In support of a MOC project, the Illumina Platform was used to perform gene expression profiling on a series of breast cancer cell lines to assess how p53 status affects the transcriptional response of these cells to estradiol or to the selective estrogen receptor modulator tamoxifen. Analyses are ongoing and a manuscript should follow.

REFERENCES

Chaudru V, Lo MT, Lesueur F, Marian C, Mohamdi H, Laud K, Barrois M, Chompret A, Avril MF, Demenais F, Paillerets BB (2009). Protective effect of copy number polymorphism of glutathione S-transferase T1 gene on melanoma risk in presence of CDKN2A mutations, MC1R variants and host-related phenotypes. Fam Cancer. May 31.

Easton DF, Eeles RA (2008). Genome-wide association studies in cancer. Hum Mol Genet 17(R2):R109-R115. PMID: 18852198

Lesueur F, de Lichy M, Barrois M, Durand G, Bombled J, Avril MF, Chompret A, Boitier F, Lenoir GM; French Familial Melanoma Study Group, Bressac-de Paillerets B (2008). The contribution of large genomic deletions at the CDKN2A locus to the burden of familial melanoma. Br J Cancer. Jul 22;99(2):364-70.

Maher B. Personal genomes: The case of the missing heritability. Nature 456:18-21, 2008. PMID: 18987709

PUBLICATIONS

Arnold S, Buchanan DD, Barker M, et al. (2009). Classifying MLH1 and MSH2 variants using bioinformatic prediction, splicing assays, segregation, and tumor characteristics. Hum Mutat [Epub ahead of print] PMID: 19267393.

Campa D, McKay J, Sinilnikova O, et al. (2009). Genetic variation in genes of the fatty acid synthesis pathway and breast cancer risk. Breast Cancer Res Treat. [Epub ahead of print] PMID: 19252981.

Cotton RGH, Auerbach AD, Axton M, et al. (2008). The human variome project – the collection of variation affecting human health. Science 322(5903):861-862.

Couch FJ, Rasmussen LJ, Hofstra R, Monteiro ANA, Greenblatt MS, de Wind N for the IARC unclassified genetic variants working group (2008). Assessment of functional effects of unclassified variants. Hum Mutat 29(11):1314-1326.

Distelman Menachem T, Shapira T, et al. (2009). Analysis of BRCA1-BRCA2 genes' contribution to breast cancer susceptibility in high risk Jewish Ashkenazi women. Familial Cancer 8:127-133.

Farrugia D, Agarwal M, Deffenbaugh AM, et al. (2008). Cancer risk assessment of BRCA2 missense variants of unknown clinical significance by functional and genetic analysis. Cancer Res 68(9):3523-31.

Garritano S, Gemignani F, Palmero EI, et al. High frequency of the cancer-predisposing TP53 mutation p.R337H in the population of Southern Brazil: evidence for a founder effect Hum Mutat (in press).

Garritano S, Gemignani F, Voegele C, et al. (2009). Determining the effectiveness of high resolution melting analysis for SNP genotyping and mutation scanning at the TP53 locus. BMC Genetics 10:5.

Goldgar DE, Easton DF, Byrnes GB, Spurdle AB, Iversen ES, Greenblatt MS, for the IARC Unclassified Genetic Variants Working Group (2008). Genetic evidence and integration of various data sources for classifying uncertain variants into a single model. Hum Mutat 29(11):1265-1272.

Greenblatt MS, Brody LC, Foulkes WD, et al., for the IARC Working Group on Classifying Genetic Variants (2008). Locus-specific databases and recommendations to strengthen their contribution to the Classification of Variants in Cancer Susceptibility Genes. Hum Mutat 29(11):1273-1281.

Hammet F, George J, Tesoriero AA, et al. (2008). Is BRCA2 c.9079 G>A a predisposing variant for early onset breast cancer. Breast Cancer Res Trea, 109(1):177-9.

Hofstra RMW, Spurdle AB, Eccles D, et al., for the IARC unclassified genetic variants working group (2008). Tumor characteristics as an analytic tool for classifying genetic variants of uncertain clinical significance. Hum Mutat 29(11):1292-1303.

Jordheim LP, Nguyen-Dumont T, Thomas X, Dumontet C, Tavtigian SV (2008). Differential allelic expression in leucoblast from patients with acute myeloid leukemia suggests genetic regulation of CDA, DCK, NT5C2, NT5C3 and TP53. Drug Metab Dispos 36(12):2419-2423.

Kaput J, Cotton RG, Hardman L, et al., on behalf of contributors to the Human Variome Project Planning Meeting (2009). Planning the Human Variome Project: The Spain report. Hum Mutat 30(4):496-510.

Nguyen-Dumont T, Le Calvez-Kelm F, Forey N, et al. (2009). Description and validation of high-throughput simultaneous genotyping and mutation scanning by high-resolution melting curve analysis. Hum Mutat 30(6):884-90.

Plon SE, Eccles DM, Easton D, et al., for the IARC Unclassified Genetic Variants Working Group (2008). Sequence variant classification and reporting: recommendations for improving the interpretation of cancer susceptibility genetic test results. Hum Mutat 29(11):1282-1291.

Spurdle AB, Couch FJ, Hogervorst FBL, Radice P, Silninikova OM, for the IARC Unclassified Genetic Variants Working Group (2008). Prediction and assessement of splicing alterations: implications for clinical testing. Hum Mutat 29(11):1304-1313.

Spurdle AB, Lakhani SR, Healey S, et al., for the kConFab Investigators (2008). Clinical classification of BRCA1 and BRCA2 sequence variants: the value of cytokeratin profiles and evolutionary analysis – A report from the kConFab Investigators. J Clin Oncol 26(10):1657-63.

Tavtigian SV, Byrnes GB, Goldgar DE, Thomas A (2008). Classification of rare missense substitutions, using risk surfaces, with genetic- and molecular-epidemiology applications. Hum Mutat 29(11):1342-1354.

Tavtigian SV, Greenblatt MS, Goldgar DE, Boffetta P, for the IARC Unclassified Genetic Variants Working Group (2008). Assessing pathogenicity: overview of results from the IARC Unclassified Genetic Variants Working Group. Hum Mutat 29(11):1261-1264.

Tavtigian SV, Greenblatt MS, Lesueur F, Byrnes GB, for the IARC Unclassified Genetic Variants Working Group (2008). In silico analysis of missense substitutions using sequence-alignment based methods. Hum Mutat 29(11):1327-1336.

Tavtigian SV, Oefner PJ, Hartmann A, et al. Rare evolutionarily unlikely missense substitutions in ATM confer increased risk of breast cancer. Am J Hum Genet (in press).

Tischkowitz M, Hamel N, Carvalho MA, et al. (2008). Pathogenicity of a BRCA1 missense variant M1775K is determined by the disruption of the BRCT phosphopeptide-binding pocket: a multi-modal approach. Eur J Hum Genet 16(7), 820-32.

Tischkowitz MD, Yilmaz A, Chen LQ, et al. (2008). Identification and characterization of novel SNPs in CHEK2 in Ashkenazi Jewish men with prostate cancer. Cancer Lett 270(1):173-180.

MEETINGS HOSTED BY THE GENETIC CANCER SUSCEPTIBILITY GROUP

Unclassified Variants Clinical Interpretation Workshop – Lyon, France - 4-5 February 2008

Unclassified Variants in Mismatch Repair Genes Working Group – Lyon, France - 19-20 February 2009

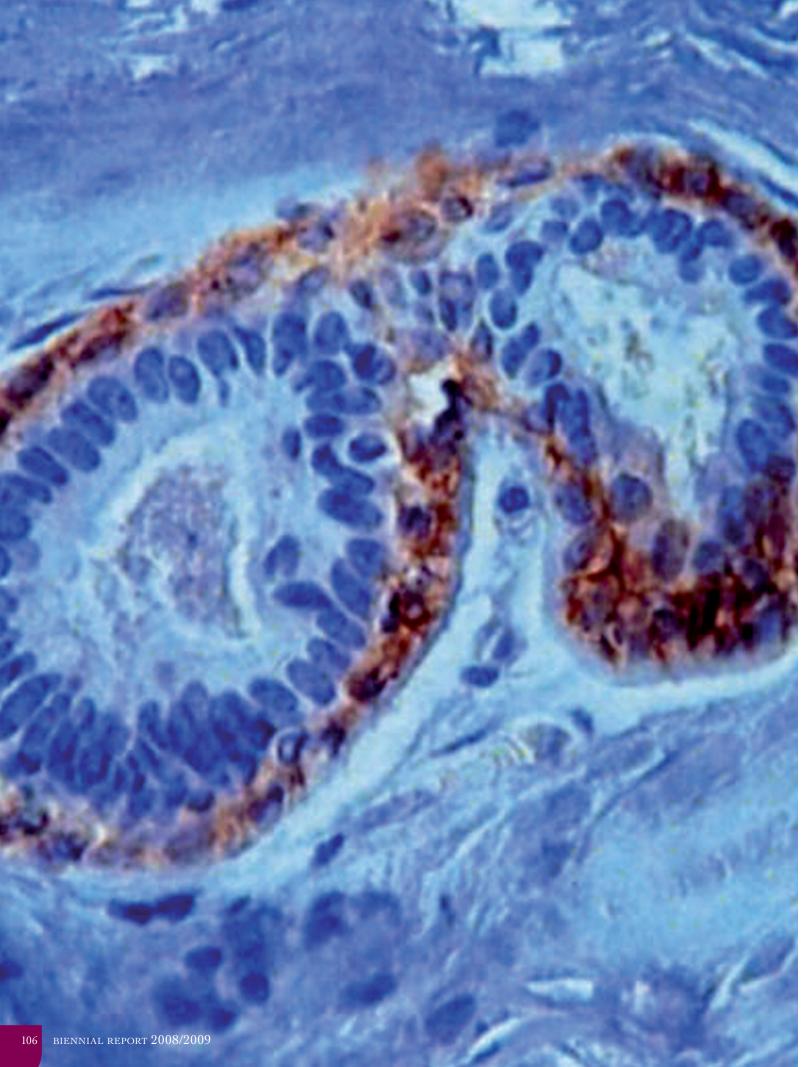
SECTION OF EARLY DETECTION & PREVENTION (EDP)

Section Head

Dr Rengaswamy Sankaranarayanan

THE SECTION OF EARLY DETECTION AND PREVENTION COMPRISES THREE GROUPS: THE PREVENTION GROUP (PRE), THE QUALITY ASSURANCE GROUP (QAS) AND THE SCREENING GROUP (SCR).

The Section seeks to provide evidence as to which primary and secondary prevention interventions are appropriate, effective and cost-effective in lowering the global burden of breast, cervical, oral, colorectal, skin and prostate cancers. This approach includes studying the means to implement integrated and quality-assured interventions in routine settings in different parts of the world. These research topics are in tune with the overall mission of the Agency in that they aim to reduce cancer burden by prevention.



Prevention Group (PRE)

Group Head

Dr Philippe Autier

Scientists

Dr Mathieu Boniol

Dr Graham Byrnes (until April 2009-moved to CIN/BST)

Secretariat

Ms Asiedua Asante

Ms Anne Sophie Hameau (until March 2008)

Ms Laurence Marnat (February 2008-May 2008)

Visiting scientists

Prof Brian Cox (from June 2008 to December 2008)

Dr Jean-Francois Dore

Dr Jan Alvar Lindencrona (until March 2008)

Ms Carolyn Nickson (March 2009-May 2009)

Prof Peter Selby (July 2009-December 2009)

Ms Mary Jane Sneyd (June 2009-December 2009)

Clerks

Ms Murielle Colombet (until December 2008)

Myriam Adjal (until February 2009)

Students

Lorraine Bernard (February 2008-August 2008)

Maria Bota (July 2008-August 2008)

Anne Elie Carsin (January 2008-April 2008)

Gwendoline Chaize (May 2008-August 2008)

Clementine Joubert (March 2008-August 2008)

Alice Koechlin (May 2009-August 2009)

Anthony Montella (June 2008-August2008)

PhD students:

Clarisse Hery (from June 2008)

Isabelle Chaillol (from October 2008)

Exposure to ultraviolet radiation (UV) and skin cancer

The Prevention Group has international expertise on skin cancer and ultraviolet radiation, and regularly publishes on these topics. PRE staff are active members of international societies on skin cancer such as Euroskin and the EORTC Melanoma Group.

The main project in this domain in 2008-2009 is the Quantification of Sun Exposure in Europe and its Effects on Health (the Eurosun Project), a three-year project designed to monitor ultraviolet exposure in the European union and its effects on the incidence of skin cancers and cataracts. Meteorological satellite data will be used to calculate exposure to various UV wavelengths for European populations; these data will be used to produce an atlas of UV exposure in Europe, which will contain maps similar to the one displayed in Figure 1. These data will also serve to predict the global EU burden of UV-related diseases in the future. Concurrent with this project is a similar one, limited to France, funded by AFSSET (Agence Française de Sécurité Sanitaire de l'Environnement et du Travail, Paris).

The Prevention Group has a broad agenda on indoor tanning issues, and participated in the 2009 IARC Monographs Volume 100-D meeting on radiation that classified this exposure as a Group I carcinogen. Ongoing collaborations with the WHO aim to translate into public health terms the most recent scientific evidence on the deleterious effects of exposure to artificial UV radiation.

VITAMIN D AND CANCER

An international IARC Working Group was established in 2007–2008 to investigate the current status of knowledge about the potential cause-effect relationship between an individual's vitamin D status and cancer and to determine if any anti-cancer benefit may be gained from increasing vitamin D status. Systematic reviews were undertaken, with meta-

analyses, and the results are available in a downloadable report:

http://www.iarc.fr/en/content/download/10701/74064/file/Report_VitD.pdf

In brief, increasing vitamin D status was associated with a reduced risk of colorectal cancer, and not of breast or prostate cancer. Other studies show no evidence for an association with ovarian or pancreatic cancer. Randomised trials testing vitamin D supplements did not show a protective effect against colorectal cancer, but our meta-analysis published in 2007 showed a reduction in all-cause mortality associated with taking these supplements (*Autier and Gandini, 2007). The key issue now is to sort out whether vitamin D status is simply a marker or is causally associated with cancer and other chronic diseases.

EUROCADET PROJECT

(www.eurocadet.org)

The objective of this project is to estimate the effect of the successful implementation of prevention strategies on the incidence of cancer. Data were gathered in 30 European countries on key exogenous determinants of cancer: smoking, alcohol consumption, overweight and obesity, physical activity, use of post-menopause hormonal treatment, and fruit and vegetable consumption. The future burden of cancer incidence in Europe was also calculated. These exposure data and incidence prediction will serve as a basis for developing scenarios of public health interventions and their likely impact on the cancer burden in Europe.

EVALUATION OF IMPACT OF SCREENING ACTIVITIES ON CANCER MORTALITY

In mid-2007 the Prevention Group began conducting evaluations of the impact of screening activities on the incidence of advanced cancer at diagnosis. Normally, if screening works and is widespread, the incidence of advanced cancer should

decrease. Such a decrease is independent of the effects of treatments and can provide information on the contribution of screening to changes in mortality. If this concept is largely accepted by the scientific community so far, it has only been correctly ascertained for cervical cancer screening. The Group hopes to have finished its evaluation of breast cancer screening by the end of 2009, and the first articles are already published or in press (*Autier et al., 2009). This first article shows that in randomised trials on mammography screening, the decreases in breast cancer mortality were preceded by similar decreases in the incidence of advanced breast cancer. The next cancer we will examine is colorectal cancer.

Tyrol study on prostate cancer

Prostate cancer screening activities have existed for the past 20 years in Tyrol, Austria. A large database has been put together by the Department for Urology at Innsbruck Medical University (Innsbruck, Austria) collecting the full pre-clinical and clinical history of men who were tested for prostate cancer. Analysis of this data will provide invaluable information on the natural course of this cancer.

METHODOLOGICAL ISSUES

The Prevention Group has developed methodological expertise in the area of meta-analysis, mainly for observational studies, for which little guidance is available in the specialised literature. This has allowed us to produce original meta-analytic work for vitamin D and cancer and for mobile phones and cancer. These studies will be published as articles or reports in late 2009 and in 2010.

The Group is also involved in the methodological issues inherent in what exactly is meant by "cancer incidence" when a cancer can be screen-detected. The first result of this work was an article on the limitations of using cancer survival data in public health (*Autier et al., 2007).

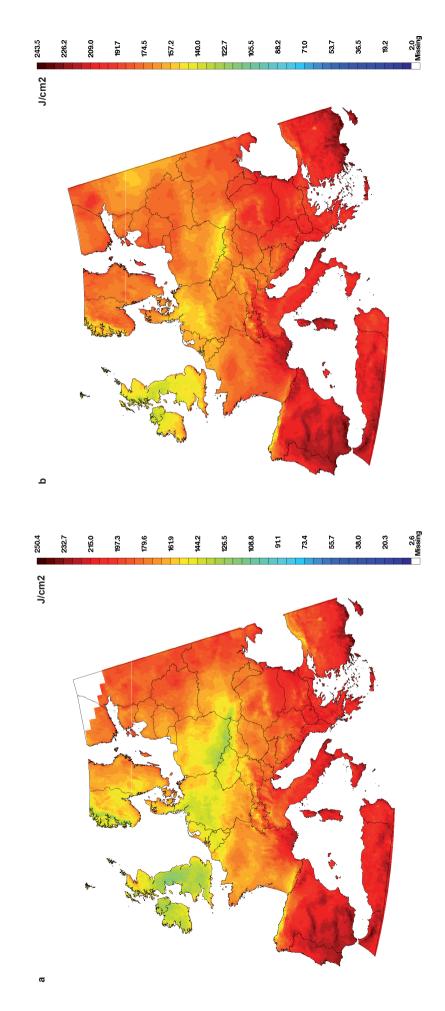


Figure 1. Daily mean of total UV irradiation averaged over 5-year periods in Europe during the month of June for the period 1998–2002 (a) and for the period 2003–2007 (b)

EUROPEAN CANCER OBSERVATORY (ECO)

The ECO is an IARC-hosted website designed to present the number of cases and deaths by cancer in European countries in a user-friendly manner (http://eu-cancer.iarc.fr). The ECO site, launched on 5 May 2009, was developed by Philippe Autier (PRE group) and Jacques Ferlay (DEP group). Data presented on the site are those made publicly available by cancer registries and by national statistics agencies. The data on cancer cases are derived from data used for volumes I to VIII of the IARC Cancer Incidence in Five Continents Series. Data on mortality by cancer are derived from World Health Organization (WHO) data.



Figure 2. European Cancer Observatory website. http://eu-cancer.iarc.fr

The Prevention Group is grateful to the following for their collaboration in its projects:

Belgian Cancer Registry, Brussels, Belgium

The Epidemiology and Biostatistics Division of the European Institute of Oncology, Milan, Italy

Icelandic Cancer Society, Reykjavik, Iceland

Northern Ireland Cancer Registry, Belfast, UK

The University of Innsbruck, Austria

West Midlands Cancer Intelligence Unit, The University of Birmingham, Birmingham, UK

FUNDING BODIES

We are grateful for the funding received from DG SANCO and AFSSET.

PUBLICATIONS

Autier P (2009). Sunscreen abuse for intentional sun exposure. Br J Dermatol;161(Suppl. 3):28-33 [Early online publication].

Autier P. Two views of science and the real world. RE: Observational Research, Randomised Trials, and Two Views of Medical Science by Vandenbroucke JP PLoS Medicine Vol. 5, No. 3, e67 doi:10.1371/journal.pmed.0050067.

Autier P, Ait Ouakrim D (2008). Numbers of mammography equipments in thirty countries where significant mammography screening exists. Br J Cancer;99:1185-90.

Autier P. Boyle P (2008). Artificial ultraviolet sources and skin cancers: rationale for restricting access to sunbed use before 18 years of age. Nat Clin Pract Oncol;5(4):178-179.

*Autier P, *Boniol M, Héry C, Masuyer E, Ferlay J (2007). Cancer survival statistics should be viewed with caution. Lancet Oncol;8:1050-2.

*Autier P, *Héry C, Haukka J, *Boniol B, Byrnes G (2009). Advanced breast cancer and breast cancer mortality in randomized controlled trials on mammography screening. J clin Oncol (in press).

Bartsch G, Horninger W, Klocker H, Pelzer A, Bektic J, Oberaigner W, Schennach H, Schäfer G, Frauscher F, Boniol M, Severi G, Robertson C, Boyle P; Tyrol Prostate Cancer Screening Group (2008). Tyrol Prostate Cancer Demonstration Project: early detection, treatment, outcome, incidence and mortality. BJU Int;101(7):809-16.

Berthiller J, Straif K, Boniol M, Voirin N, Benhaïm-Luzon V, Ayoub WB, Dari I, Laouamri S, Hamdi-Cherif M, Bartal M, Ayed FB, Sasco AJ (2008). Cannabis smoking and risk of lung cancer in men: a pooled analysis of three studies in Maghreb. J Thorac Oncol;3(12):1398-403.

Boffetta P, Tubiana M, Hill C, Boniol M, Aurengo A, Masse R, Valleron AJ, Monier R, de Thé G, Boyle P, Autier P (2008). The causes of cancer in France. Ann Oncol:20:550-5.

Boniol M, Chignol MC, Doré JF (2008). Sun protection among skin cancer-treated patients. J Eur Acad Dermatol Venereol;22(5):646-7

Boniol M, Dore JF, Autier P (2008). Changing the labelling of Sunscreen, Will We Transform Sun Avoiders into Sunscreen Users? J Invest Dermatol;128(2):481-482.

Boniol M, Verriest JP, Pedeux R, Doré JF (2008). Proportion of skin surface area of children and young adults from 2 to 18 years old. J Invest Dermatol;128(2):461-4

Boyle P, Boffetta P, Autier P (2008). Diet, nutrition and cancer: public, media and scientific confusion. Ann Oncol;19(10):1665-7.

Braeckman J, Autier P, Garbar C, Marichal MP, Soviany C, Nir R, Nir D, Michielsen D, Bleiberg H, Egevad L, Emberton M (2008). The accuracy of transrectal ultrasonography supplemented with computer-aided ultrasonography for detecting small prostate cancers. Br J Urology Int;101(3):293-8.

Caini S, Gandini S, Sera F, Raimondi S, Fargnoli MC, Boniol M, Armstrong BK (2009). Meta-analysis of risk factors for cutaneous melanoma according to anatomical site and clinico-pathological variant. Eur J Cancer [Early online publication].

Cantwell MM, Murray LJ, Catney D, Donnelly D, Autier P, Boniol M, Fox C, Middleton RJ, Dolan OM, Gavin AT (2009). Second primary cancers in patients with skin cancer: A population-based study in Northern Ireland. Br J Cancer:45(13):2360-6.

Coordination and report writing of the report on Vitamin D and Cancer, IARC Working Group Report No. 5, International Agency for Research on Cancer, Lyon, 2008 (available at www.iarc.fr, search for "vitamin D").

Degrave E, Meeusen B, Grivegnée AR, Boniol M, Autier P (2009).Causes of death among Belgian professional military radar operators: a 37-year retrospective cohort study. Int J Cancer;124(4):945-51

Gandini S, Botteri E, Iodice S, Boniol M, Lowenfels AB, Maisonneuve P, Boyle P (2008). Tobacco smoking and cancer: a meta-analysis. Int J Cancer;122(1):155-64.

Gibson LJ, Héry C, Mitton N, Gines-Bautista A, Parkin DM, Ngelangel C, Pisani P (2009). Risk factors for breast cancer among Filipino women in Manila. Int J Cancer [Early online publication]

Hery C, Ferlay J, Boniol M, Autier P (2008). Quantification of changes in breast cancer incidence and mortality since 1990 in 35 countries with Caucasian-majority populations. Annals of Oncology;19:1187-94.

Hery C, Ferlay J, Boniol M, Autier P (2008). Changes in breast cancer incidence and mortality in middle-aged and elderly women in 28 countries with Caucasian majority populations. Annals of Oncology;19:1009-18.

Montella A, Gavin A, Middleton R, Autier P, Boniol M (2009). Cutaneous melanoma mortality starting to change: A study of trends in Northern Ireland. Eur J Cancer (in press).

SCREENING GROUP (SCR)

Group Head

Dr R. Sankaranarayanan

Secretariat

Ms Odile Bouvy Ms Mary Renaud

Scientist

Dr Catherine Sauvaget

Visiting Scientists

Dr René Lambert Dr K Ramadas (until July 2008) Dr M.A. Siddiqi (until 15/3/08) Dr R. Swaminathan (December 2008–December 2009)

Students

Mr Jonathan Copin
(May 2008–June 2008)
Mr Jean Marie Fayette
(until March 2009)
Mr Christopher Lacoulonche
(May 2008–June 2008)
Ms Laure Mallet ((April–June 2009
(SCR); July 2009–September 2009
(SCR+ QAS))
Ms Anne Manchanda
(April 2008–June 2008)
Mr Richard Muwonge
(until June 2008)

Programme Assistant

Ms Evelyn Bayle

Technical Officers

Mr Jean-Marie Fayette (from April 2009) Ms Krittika Guinot Mr Eric Lucas Dr Richard Muwonge (from July 2009) The objective of Screening Group projects is to guide the development of evidence-based public health policies in implementing cancer screening and early diagnosis in a range of healthcare settings, particularly in low- and medium-resource countries, leading to rational utilisation of healthcare resources and to improving quality of life. To meet this requirement, our studies address the accuracy, reproducibility, efficacy, benefits, harmful effects and cost-effectiveness of different screening interventions for breast, cervical, oral and other cancers, and development of quality assurance standards for screening in different settings, in collaboration with national institutions in different countries.

1. CERVICAL CANCER SCREENING

Cluster-randomised controlled trial on the effectiveness of a single round of HPV testing, cytology testing or visual inspection with acetic acid in Osmanabad

The efficacy and cost-effectiveness of a single round of screening using HPV testing or cervical cytology or visual inspection with acetic acid (VIA) in preventing cervical cancer cases and deaths as compared to a control group receiving routine care plus health education on cervical cancer prevention is being assessed in a cluster randomized trial in the Osmanabad district, India (*Sankaranarayanan, Nene et al., 2009). Screen-positive women had colposcopy and directed biopsies. Women with CIN were treated with cryotherapy by nurses. or loop excision by doctors. About 79% of the eligible women in the different groups were screened. About 60% of the patients in the HPV and cytology groups and 42% in the VIA group were diagnosed in stage I, as compared to 28% in the control group. There was a significant 53% reduction in the incidence rate of stage II or worse stages of invasive cervical cancer, and a significant 48% reduction in cervical cancer mortality in the HPV group as compared to the control group (Table 1). The significant reduction in the incidence of advanced cancers and cervical cancer

deaths associated with HPV testing is quite likely to be due to the fact that HPV testing detects more precancerous lesions, with a high potential for malignant transformation, as compared to VIA or cytology, and that HPV testing is more sensitive than the other two tests for true premalignant lesions, resulting in fewer subsequent cancers diagnosed among the HPV-negative women.

Cryotherapy and loop electrosurgical excision procedure for treatment of cervical precancerous lesions

The effectiveness, safety and acceptability of treatment of cervical intraepithelial neoplasia (CIN) using cryotherapy provided by midwives and using loop electrosurgical excision procedure (LEEP) by new trained physicians were assessed in three studies in rural India (Table 2) (*Nene et al., 2008; *Rema et al., 2008; *Sankaranarayanan, Keshkar et al., 2009). We reported 94% cure rates for CIN by cryotherapy and 87%-94% rates for LEEP. Similar results are observed in developed countries. Minor side effects and complications were reported in less than 10% of women; these treatments are judged to be effective, safe and acceptable to women.

Table 1. Incidence rates of stage II or worse and mortality rate in the cervical cancer screening trial in Osmanabad District, India

Variable	HPV testing	Cytology	VIA	Control
Incidence of stage II or worse cervical cancer (N)	39	58	86	82
Rate per 100 000 person-years	14.9	23.8	21.7	34.6
Hazard ratio (95% CI)	0.49 (0.33–0.72)	0.78 (0.52–1.17)	1.09 (0.76–1.58)	1.00
Deaths from cervical cancer (N)	34	54	56	64
Rate per 100 000 person-years	13.0	22.1	21.7	27.0
Hazard ratio (95% CI)	0.53 (0.33-0.86)	0.91 (0.63–1.30)	0.90 (0.63–1.28)	1.00

HPV: Human papilomavirus; VIA: visual inspection with acetic acid; CI: confidence interval

Table 2. Follow-up details of histologically-proven CIN treated with cryotherapy of LEEP in 3 different studies in India

	Study author (treatment offered)			
	Nene et al., 2008 (Cryotherapy)	Rema et al., 2008 (LEEP)	Sankaranarayanan, Keshkar et al., 2009	
Number treated	728	311	634	
Number followed up (%)	574 (78.8)	283 (91.0)	489 (77.1)	
Number disease-free (%)	538 (93.7)	248 (87.6)	459 (93.9)	
Number with minor side effects and complications (%)	40 (5.5)	39 (12.5)	39 (6.2)	

The Screening Technologies to Advance Rapid Testing (START) project for cervical cancer prevention

The START project for cervical cancer prevention aims to develop, evaluate and make available affordable and accurate biochemical tests for the early detection of CIN in public health and clinical practice in developing countries. This project is in collaboration with the Nargis Dutt Memorial Cancer Hospital (NDMCH), Barshi and the Tata Memorial Centre (TMC), Mumbai, contributing to the development, validation and future commercial availability of the new test formats. From September 2005 to August 2007 we screened 10 593 women and collected 35 900 cervical and vaginal samples for test development

and validation. A total of 407 biopsy specimens pertaining to all CIN cases and invasive cancer, as well as a sample of normal cases, were brought to Lyon for HPV genotyping and p16 immunostaining. We are currently analysing the data and investigating why the performance of fast HPV test in the Indian START component was inconsistent with that in China. In addition, results from HPV genotyping and p16 immunostaining will be used to reinforce the validity of histology diagnosis of CIN in our study.

Multicentre HPV vaccine project

This is a major randomised clinical trial in collaboration with 8 centres in India (Tata Memorial Centre, Mumbai; Nargis Dutt Memorial Cancer Hospital, Barshi;

Jehangir Clinical Development Centre, Pune: Christian Fellowship Community Health Centre, Ambillikai; Gujarat Cancer Research Institute, Ahmedabad; All India Institute of Medical Sciences, New Delhi; MNJ Cancer Institute, Hyderabad and Cancer Foundation of India, Kolkata) to generate scientific evidence on the clinical efficacy of two-dose HPV vaccination as compared the current standard threedose to prevent persistent HPV infection and cervical neoplasia in order to guide public health policies for planning and implementing wide-scale, sustained HPV vaccination delivery to pre- and early adolescent girls. This study will involve around 20 000 girls aged 10-18 years, and is funded by the Bill & Melinda Gates Foundation. The study protocol received clearance from the Ethics committees

of IARC and our Indian collaborative centres, and from the Ministry of Health and the Drugs Controller General of India, and the vaccination process is underway.

Training

The Group conducted six training courses in cervical cancer screening and prevention (1 in China, 2 in India, 1 in Tanzania, 1 in Gabon, and 1 in Morocco), training around 100 doctors and nurses from Asian and African countries. The group also published digital training manuals for cervical screening and treatment of CIN. Our collaborative cervical cancer prevention training schools in India, Angola, Guinea, Tanzania, Brazil and Peru are active in training human resources in their respective regions.

2. Oral cancer screening

Following a 34% reduction in oral cancer mortality among tobacco and/or alcohol users observed in a randomised controlled screening trial involving 200 000 subjects in Trivandrum district, Kerala, India, we have now completed a single round of oral screening for the 100 000 control subjects, as part of our ethical obligation (*Sankaranarayanan et al., 2005). A similar trend in reduction of cancer burden is still being observed after 13 years of follow-up. Figure 1 shows similar cumulative cancer incidence during follow-up between the intervention and the control groups. However, the difference between the two groups increased with increasing cancer stage and with mortality. A study of the costeffectiveness of oral cancer screening reported that the most cost-effective

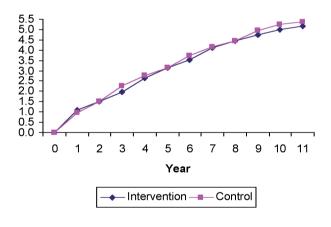
approach was to focus on tobacco and/ or alcohol users (*Subramanian *et al.*, 2009). A clinical reference chart and web-based atlas to help in the detection of oral precancerous lesions and early diagnosis of oral cancer has been developed and will be validated.

3. Breast cancer screening

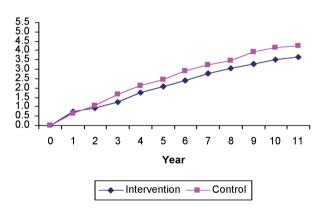
A cluster-randomised controlled trial was initiated in Kerala, India in collaboration with the Regional Cancer Centre (RCC), Trivandrum, India, to evaluate the effectiveness of a comprehensive intervention consisting of health education, opportunities for clinical early diagnosis and the provision of readily accessible diagnosis and treatment services in the clinical early detection and improved outcome of breast cancer. Around 56 000 women have been

Figure 1. Cumulative incidence and mortality rate curves of oral cancer in the Trivandrum Oral Cancer Study

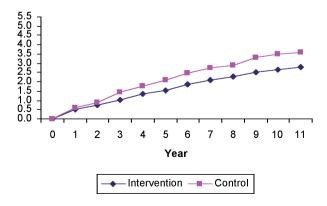
Cumulative incidence for oral cancer



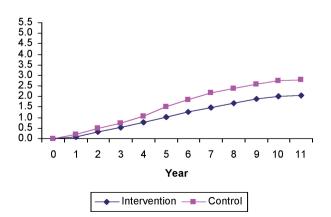
Cumulative incidence for oral cancers of stage II or worse



Cumulative incidence for oral cancers of stage III or worse



Cumulative mortality from oral cancer



recruited in the intervention arm to receive health education and clinical breast examination (CBE) by trained health workers, and 59 000 in the control arm to receive the currently existing health care in the region and health education on early detection and prevention of cervical cancer. Among the eligible women in the intervention arm, 90% received CBEs, of whom 6% were found to have abnormal breast symptoms and were referred for further investigations by physicians. Half of these women complied with the referral. During the first round, 74 breast cancer cases have been diagnosed in the intervention group (15% at stage I) and 61 in the control group (8% at stage I).

Financial support from the following bodies is gratefully acknowledged:

The Bill & Melinda Gates Foundation, Seattle, USA
Program for Appropriate Technology in Health, Seattle, USA
Association for International Cancer Research, St. Andrews, UK
International Network for Cancer Treatment & Research, Brussels, Belgium
African Regional Office of the World Health Organization, Brazzaville, Congo

The SCR Group is grateful to the following for their collaboration in its projects:

Dr Adelaide de Carvalho, National Director of Public Health, Luanda, Angola

Dr Miraldina da Ganda Manuel, Maternidade Lucrecia Paim, Luanda, Angola

Dr Silvio Tatti, Faculty of Medicine, Buenos Aires, Argentina

Dr Silvina Arrossi, CEDES, Buenos Aires, Argentina

Dr Marc Arbyn, Scientific Institute of Public Health, Brussels, Belgium

Dr Ian Magrath, International Network for Cancer Treatment & Research, Brussels, Belgium

Dr Paulo Naud, Dr Jean Matos, Instituto de Prevencao du Cancer de Colo do Utero, Porte Alegre, Brazil

Dr L. Santini, INCA, Rio de Janeiro, Brazil

Dr Boblewende Sakande, Dr Marius Nacoulma, Centre Hospitalier National Yalgado Ouédraogo, Ouagadougou, Burkina Faso

Dr Youlin Qiao, Cancer Institute of the Chinese Academy of Medical Sciences, Beijing, China

Dr Yong-Bing Xiang, Shanghai Cancer Institute, Shanghai, China

Dr Jiang-Guo Chen, Qidong Liver Cancer Institute, Qidong, China

Dr Chen Kexin, Tianjin Cancer Registry, Tianjin, China

Dr Chun-Key Law, Mr. Oscar Mang, Hong Kong Cancer Registry

Dr Raul Murillo, Dr Carlos Vicente Rada Escobar,

Dr Joaquin G. Luna Rios, Instituto Nacional de Cancerología, Bogota, Colombia

Professeur Charles Gombe Mbalawa, Dr Judith Malanda-Mfinga Université Marien Ngouabi, Brazzaville

Dr Joseph Kokolo, Brazzaville Cancer Registry, Brazzaville

Dr Rolando Herrero, Dr Adolfo Ortiz, Ministry of Health, San Jose, Costa Rica

Dr Leticia Fernandez Garrote, Dr Yaima Galan Alvarez, National Institute of Oncology and Radiobiology, Havana, Cuba

Dr Lucien Frappart, Hopital Edourard Herriot, Lyon, France

Dr Bernard Fontanière, Centre Leon Berard, Lyon, France

Dr Thuy Tien Couty, Hospices Civils de Lyon, Lyon, France

Dr Ebrima Bah, Gambia Cancer Registry, Banjul, The Gambia

Dr. Michael Pawlita, Deutsches Krebsforschungszentrum (DKFZ), Heidelberg, Germany

Dr Moussa Koulibaly, Dr Namory Keita, CHU Donka, Conakry, Guinea

Dr Ketayun Dinshaw, Dr Rajendra Badwe, Dr Surendra Shastri, Dr Roshan Chinoy, Dr Kedhar Deodhar, Dr Rohini Kelkar,

Dr Rajesh Dikshit, Dr Sharmila Pimple, Dr Gauravi Mishra Dr. C. Patil, Dr. P. Uplap, Dr. N. Jambhekar, Dr. B. Rekhi, Dr. R.

Mulherkar, Dr. S. Chiplunkar, Tata Memorial Centre, Mumbai, India

Dr Bhagwan M. Nene, Mrs Kasturi Jayant, Mr M.K. Chauhan, Mr. Sanjay Hingmire, Mrs. Ruta Deshpande, Mrs. Aruna Chiwate,

Dr Sylla G. Malvi, Nargis Dutt Memorial Cancer Hospital, Barshi, India.

Dr Balakrishnan Rajan, Dr Kunnambathu Ramadas, Dr Paul Sebastian, Dr Ramani Wesley, Dr Thara Somanathan, Regional Cancer Centre, Trivandrum, India.

Professor M. Radhakrishna Pillai, Mr Rajan Panicker IAA, Rajiv Gandhi Centre for Biotechnology, Trivandrum, India.

Dr V. Shanta, Dr R. Swaminathan, Cancer Institute (WIA), Chennai, India

Dr Neerja Bhatla, Dr Arti Gulati, Dr Shachi Vashist, Professor RC Deka, Professor P.P.Kotwal, Dr Alka Kriplani, Dr Sandeep Mathur, All India Institute of Medical Sciences, New Delhi, India

- Dr Rameshwar Sharma, Dr Nisha Naruka, Bhagwan Mahaveer Cancer Hospital & Research Centre, Jaipur, India.
- Dr Partha Basu, Dr Ranajit Mandal, Chittaranjan National Cancer Institute, Kolkata, India
- Dr Magsood Siddigi, Ms Sutapa Biswas, Cancer Foundation of India, Kolkata, India
- Dr Eric Zomawia, Civil Hospital, Aizawl, Mizoram, India
- Dr Yogesh Verma, STNM Hospital, Gangtok Sikkim, India
- Dr Srabani Mittal, Mr Samiran Das, Saktipada Das Memorial Foundation, Kolkata, India
- Dr Arun Kurkure, Dr Balakrishna Yeole, Indian Cancer Society, Mumbai, India
- Dr Mary Cherian, Dr Pulikatil Okkaru Esmy, Mr Anil Kumar, Christian Fellowship Community Health Centre, Ambillikai, India
- Dr S. Ramalingam, Dr Thomas Chacko, PSG Institute of Medical Sciences & Research, Coimbatore, India
- Dr B.V. Bhat, Mr Krishnanandha Pai, Malabar Cancer Care Society, Kannur, India
- Dr Bela Shah, Dr Kishore Chaudhry, Indian Council of Medical Research, New Delhi, India
- Dr Abraham Peedicayil, Christian Medical College, Vellore, India
- Dr P. Usha Rani Reddy, Dr T Mandapal, MNJ Cancer Institute, Hyderabad, India
- Dr Shalini Rajaram, University College of Medical Sciences, New Delhi, India
- Dr Smita Joshi, Dr Uma Divate and Dr Soma Das, Jehangir Clinical Development Centre (JCDC) Pvt. Ltd. Jehangir Hospital Premises, Pune, India.
- Dr Shilin N. Shukla, Dr Pankaj M. Shah, Dr Kalpana S. Dave, Dr Parimal J. Jivarajani, Dr.Rohini Patel, Gujarat Cancer & Research Institute (GCRI), M.P. Shah Cancer Hospital, Ahmedabad India.
- Dr Walter Prendiville, Coombe Women's Hospital, Dublin
- Dr Alongkone Phengsavanh, Dr Phouthone Sithideth, Faculty of Medical Sciences, Vientiane, People's Democratic Republic of Laos
- Professeur Siné Bayo, Professeur Amadou Dolo, Hôpital Gabriel Touré, Bamako, Mali
- Dr Aarati Shah, Dr D. Raj Karnikar, Bhakthapur Cancer Care Centre, Bhakthapur, Nepal
- Dr Murari Man Shrestha, Dr Balman Singh Karki, BP Koirala Memorial Cancer Hospital, Bharathpur, Nepal
- Dr Surendra Shrestha, Nepal Network of Cancer Treatment & Research, Banepa, Nepal
- Dr Hassan Nouhou, Faculté des Sciences de la Santé, Université de Niamey, Niamey, Niger;
- Dr Madi Nayama, Maternité Issaka Gazoby, Niamey, République du Niger.
- Dr Carlos L. Santos, Dr Carlos Vallejos Sologuren, Instituto Especializado de Enfermedades Neoplasicas, Lima, Peru
- Dr A.V. Laudico, Philipine Cancer Society, Manila, Philippines
- Dr Divina B. Esteban, Rizal Medical Center, Pasig City, Metro Manila, Philippines
- Dr Kee-Seng Chia, National University of Singapore, Singapore
- Dr Swee Chong Quek, KK Women's & Children's Hospital, Singapore
- Dr Myung-Hee Shin, Sungkyunkwan University School of Medicine, Suwon, Republic of Korea
- Dr Yoon-Ok Ahn, Seoul National University College of Medicine, Seoul, South Korea
- Dr Twalib A. Ngoma, Ocean Road Cancer Institute (ORCI), Dar es Salaam, Tanzania
- Dr Thiravud Khuhaprema, Dr Petcharin Srivatanakul, Dr Attasara Pattarawin
- National Cancer Institute, Bangkok, Thailand
- Dr Nimit Martin, Dr Surathat Pongnikorn, Lampang Cancer Centre, Lampang, Thailand
- Dr Hutcha Sriplung, University of Songkhla, Songkhla, Thailand
- Dr Sultan Eser, Izmir Cancer Registry, Izmir, Turkey
- Dr Gokhan Tulunay, Dr Serdar Yalvac, Dr Nejat Ozgul, SB Ankara Etlik Maternity and Women's Health Teaching Research Hospital, Ankara, Turkey
- Dr Henry Wabinga, Makerere University Medical School, Kampala, Uganda
- Professor Alastair Gray, Dr Linda Legood, Health Economics Research Centre, University of Oxford, Oxford, UK
- Professor Stephen W. Duffy, Cancer Research Center for Epidemiology, Mathematics and Statistics, Wolfson Institute of Preventive Medicine, London, UK
- Dr (Mrs) Sudha Sundar, Academic Department of Gynaecological Oncology, Pan Birmingham Gynaecological Cancer centre,
- City Hospital, Birmingham, Division of Cancer studies, University of Birmingham
- Dr Jackie Sherris, Dr Vivien Tsu, Dr John Sellors, Dr J. Jeronimo, Program for Appropriate Technology in Health, Seattle, USA
- Dr Paul Blumenthal, Dr Lynne Gaffikin, USA
- Dr Amy Pollack, EngenderHealth, New York, USA
- Dr Silvana Luciani, Pan American Health Organisation, Washington, USA
- Dr Sujha Subramanian, RTI International, Waltham, USA
- Dr Margaret Borok, Mr Eric Chokunonga, Parirenyatwa Hospital, Harare, Zimbabwe
- Dr Antonio Filipe Jr, WR, Dakar, Senegal
- Professor Jean-Marie Dangou, WHO Regional Office for Africa, Division of Prevention & Control of Non-communicable Diseases, Brazzaville, Republic of the Congo



PUBLICATIONS

Anttila A, von Karsa L, Aasmaa A, Fender M, Patnick J, Rebolj M, Nicula F, Vass L, Valerianova Z, Voti L, Sauvaget C, Ronco G (2009). Cervical cancer screening policies and coverage in Europe. Eur J Cancer (in press).

Arbyn M, Sankaranarayanan R, Muwonge R, Keita N, Dolo A, Mbalawa CG, Nouhou H, Sakande B, Wesley R, Somanathan T, Sharma A, Shastri S, Basu P (2008). Pooled analysis of the accuracy of five cervical cancer screening tests assessed in eleven studies in Africa and India. Int J Cancer;123(1):153-160.

Arrossi S, Ramos S, Paolino M, Sankaranarayanan R (2008). Social inequality in Pap smear coverage: identifying under-users of cervical cancer screening in Argentina. Reprod Health Matters;16(32):50-58.

Bhatla N, Gulati A, Mathur SR, Rani S, Anand K, Muwonge R, Sankaranarayanan R (2009). Evaluation of cervical screening in rural North India. Int J Gynaecol Obstet; 105(2):145-149.

Cancela Mde C, Ramadas K, Fayette JM, Thomas G, Muwonge R, Chapuis F, Thara S, Sankaranarayanan R, Sauvaget C (2009). Alcohol intake and oral cavity cancer risk among men in a prospective study in Kerala, India. Community Dent Oral Epidemiol; 37(4):342-349.

Classen M, Lambert R (2008). International Digestive Cancer Alliance. Colorectal cancer screening in europe--a survey of the International Digestive Cancer Alliance between November 2004 and March 2007. Z Gastroenterol ;46 (Suppl 1):S23-24.

Cuzick J, Arbyn M, Sankaranarayanan R, Tsu V, Ronco G, Mayrand MH, Dillner J, Meijer CJ (2008). Overview of human papillomavirus-based and other novel options for cervical cancer screening in developed and developing countries. Vaccine;26(Suppl 10):K29-41.

Garland SM, Cuzick J, Domingo EJ, Goldie SJ, Kim YT, Konno R, Parkin DM, Qiao YL, Sankaranarayanan R, Stern PL, Tay SK, Bosch FX (2008). Recommendations for cervical cancer prevention in Asia Pacific. Vaccine;26(Suppl 12): M89-98.

Gheit T, Vaccarella S, Schmitt M, Pawlita M, Franceschi S, Sankaranarayanan R, Sylla BS, Tommasino M, Gangane N (2009). Prevalence of human papillomavirus types in cervical and oral cancers in central India. Vaccine;27(5):636-639.

Kudo S, Lambert R (2008). Gastrointestinal endoscopy. Preface. Gastrointest Endos;68(Suppl 4):S1.

Kudo S, Lambert R, Allen JI, Fujii H, Fujii T, Kashida H, Matsuda T, Mori M, Saito H, Shimoda T, Tanaka S, Watanabe H, Sung JJ, Feld AD, Inadomi JM, O'Brien MJ, Lieberman DA, Ransohoff DF, Soetikno RM, Triadafilopoulos G, Zauber A, Teixeira CR, Rey JF, Jaramillo E, Rubio CA, Van Gossum A, Jung M, Vieth M, Jass JR, Hurlstone PD (2008). Nonpolypoid neoplastic lesions of the colorectal mucosa. Gastrointest Endosc;68(Suppl 4):S3-47.

Lambert R (2008). Upper gastrointestinal tumours. Endoscopy;40(2):131-135.

Lambert R (2009). Upper gastrointestinal tumors. Endoscopy;41(1):46-50.

Lambert R (2008). Balancing the benefits and risks of esophageal stenting in the palliation of malignant dysphagia. J Support Oncol;6(6):275-276.

Lambert R (2009). Colonoscopy: Maximizing detection and characterization. Gastroenterol Clin Biol;33:737-746.

Lambert R, Francheschi S (2008). IDCS columns in World Gastroenterology News Series. Editors Endoscopy;13(2):15-17.

Lambert R, Sauvaget C, Sankaranarayanan R (2009). Mass screening for colorectal cancer is not justified in most developing countries. Int J Cancer;125(2):253-256.

Muwonge R, Mbalawa CG, Keita N, Dolo A, Nouhou H, Nacoulma M, Malanda JN, Koulibaly M, Bayo S, Sankaranarayanan R; IARC Multicentre Study Group on Cervical Cancer Early Detection (2009). Performance of colposcopy in five sub-Saharan African countries. BJOG;116(6):829-837.

Muwonge R, Ramadas K, Sankila R, Thara S, Thomas G, Vinoda J, Sankaranarayanan R (2008). Role of tobacco smoking, chewing and alcohol drinking in the risk of oral cancer in Trivandrum, India: a nested case-control design using incident cancer cases. Oral Oncol;44(5):446-454.

Nene BM, Hiremath PS, Kane S, *Fayette JM, Shastri SS, *Sankaranarayanan R (2008). Effectiveness, safety, and acceptability of cryotherapy by midwives for cervical intraepithelial neoplasia in Maharashtra, India. Int J Gynaecol Obstet;103(3): 232-236.

Ramadas K, Arrossi S, Thara S, Thomas G, Jissa V, Fayette JM, Mathew B, Sankaranarayanan R (2008). Which socio-demographic factors are associated with participation in oral cancer screening in the developing world? Results from a population-based screening project in India. Cancer Detect Prev;32(2):109-115.

Rema P, Suchetha S, Thara S, *Fayette JM, Wesley R, *Sankaranarayanan R (2008). Effectiveness and safety of loop electrosurgical excision procedure in a low-resource setting. Int J Gynaecol Obstet;103(2):105-110.

Rey JF, Lambert R (2009). Second look colonoscopy: indication and requirements. Dig Endosc;21 (Suppl 1):S47-49.

Rey JF, Tanakata S, Lambert R, Tajiri H (2009). Evaluation of the clinical outcomes associated with EXERA II and LUCERA endoscopes. Dig Endosc;21(Suppl 1):S113-120.

Sankaranarayanan R (2008). Commentary: Cancer incidence among Asian Indians in India and abroad. Int J Epidemiol;37(1):160-161.

Sankaranarayanan R (2009). HPV vaccination: the promise & problems. IJMR (in press).

Sankaranarayanan R, Bhatla N, Gravitt PE, Basu P, Esmy PO, Ashrafunnessa KS, Ariyaratne Y, Shah A, Nene BM (2008). Human papillomavirus infection and cervical cancer prevention in India, Bangladesh, Sri Lanka and Nepal. Vaccine;26(Suppl 12):M43-52.

Sankaranarayanan R, Ferlay J (2009). Worldwide burden of gynaecological cancer. In: Preedy, VR and Watson RR (eds). Handbook of Disease Burdens and Quality of Life Measures. (in press).

*Sankaranarayanan R, Keshkar V, Kothari A, Kane S, *Fayette JM, Shastri S (2009). Effectiveness and safety of loop electrosurgical excision procedure for cervical neoplasia in rural India. Int J Gynaecol Obstet;104(2):95-99.

Sankaranarayanan R, Nene BM, Shastri SS (2009). A single-round of HPV testing reduces advanced cervical cancers and deaths by half. HPV Today Newsletter;19:4-5.

*Sankaranarayanan R, Nene BM, Shastri SS, Jayant K, *Muwonge R, Budukh AM, Hingmire S, Malvi SG, Thorat R, Kothari A, Chinoy R, Kelkar R, Kane S, Desai S, Keskar VR, Rajeshwarkar R, Panse N, Dinshaw KA (2009). HPV screening for cervical cancer in rural India. N Engl J Med;360(14):1385-1394

Sankaranarayanan R, Sauvaget C (2008). HPV vaccination in the developing world. In: Stern PL, Kitchener HC. eds. Vaccines for the Prevention of Cervical Cancer; Oxford University Press. pp. 103-113

Sankaranarayanan R, Thara S, Esmy PO, Basu P (2008). Cervical cancer: screening and therapeutic perspectives. Med Princ Pract;17(5):351-364.

Sankaranarayanan R, Thara S, Ngoma T, Naud P (2009). Cervical Cancer Screening in the developing world. In: Finkel, M. (eds). Perspectives in Public Health: Challenges for the 21st century (in press).

Sauvaget C (2009). Body mass index and mortality in India. Handbook of Anthropometry: physical measures of human form in health and disease. (in press)

Sauvaget C, Ramadas K, Fayette JM, Thomas G, Thara S, Sankaranarayanan R (2009). Completed suicide in Kerala: rates and determinants. Nat Med J India (in press).

Sauvaget C, Ramadas K, Thara S, Thomas G, Sankaranarayanan R (2008). Tobacco chewing in India. Int J Epidemiol;37(6):1242-1245.

Sauvaget C, Ramadas K, Thomas G, Vinoda J, Thara S, Sankaranarayanan R (2008). Body mass index, weight change and mortality risk in a prospective study in India. Int J Epidemiol;37(5):990-1004.

Sauvaget C, Ramadas K, Thomas G, Thara S, Sankaranarayanan R (2009). Prognosis criteria of casual systolic and diastolic blood pressure values in a prospective study in India. J Epidemiol Community Health (in press).

Subramanian S, *Sankaranarayanan R, Bapat B, Somanathan T, Thomas G, Mathew B, Vinoda J, Ramadas K (2009). Cost-effectiveness of oral cancer screening: results from a cluster randomized controlled trial in India. Bull World Health Organ:87(3):200-206.

Swaminathan R, Selvakumaran R, Vinodha J, Ferlay J, Sauvaget C, Esmy PO, Shanta V, Sankaranarayanan R (2009). Education and cancer incidence in a rural population in south India. Cancer Epidemiol;33(2):89-93.

OTHER SCREENING REFERENCE CITED

*Sankaranarayanan R, Ramadas K, Thomas G, *Muwonge R, Thara S, Mathew B, Rajan B and for the Trivandrum Oral Cancer Screening Study Group (2005). Effect of screening on oral cancer mortality in Kerala, India: a cluster-randomised controlled trial. Lancet;365(9475):1927–1933

QUALITY ASSURANCE GROUP (QAS)

Group Head

Dr Lawrence von Karsa

Scientists

Dr Hugo De Vuyst (from September 2009, jointly with Infections and Cancer Epidemiology Group) Dr Lydia Voti (from April 2009)

Project Manager

Mr Christian Herrmann (from December 2008)

Programme Assistant

Mrs Marie-Pascale Cottard

Secretary

Mrs Tracy Lignini (from June 2009)

Student

Ms Laure Mallet (July - September 2009)

Visiting Scientist

Dr René Lambert

CANCER SCREENING AIMS TO REDUCE THE BURDEN OF DISEASE BY DETECTING AND TREATING CANCER, OR IN SOME CASES PRECANCEROUS LESIONS, BEFORE INDIVIDUALS SEEK TREATMENT DUE TO SELF-DETECTED SIGNS OR SYMPTOMS. FOR A NUMBER OF CANCER SITES, PARTICULARLY BREAST, CERVICAL AND COLORECTAL CANCER, WHICH ACCOUNT FOR APPROXIMATELY ONE OF FOUR CANCER DEATHS WORLDWIDE, POPULATION-BASED SCREENING IS CURRENTLY A COMPONENT OF CANCER CONTROL IMPLEMENTED IN MANY HIGH-RESOURCE COUNTRIES. EFFORTS ARE UNDERWAY TO DEVELOP SCREENING STRATEGIES APPROPRIATE TO MEDIUM- AND LOW-RESOURCE COUNTRIES.

The vast majority of the people invited to attend population-based screening programmes have low to medium risk of developing a target cancer. The screening process has to be optimised for individuals to adequately benefit from early detection and to avoid the potentially detrimental effects of unnecessary further examinations or treatment. Therefore, comprehensive quality assurance, encompassing all aspects of the process of cancer screening is of paramount importance (Perry et al. 2009; European Commission 2008; Arbyn et al., in press).

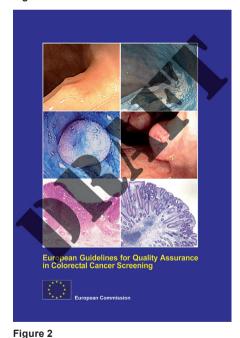
comprises The screening process activities extending invitation of the eligible population to performance of a screening test, assessment of detected abnormalities and, if necessary, treatment. Even in countries with relatively small target populations, quality-assured introduction of nationwide screening programmes may take 10 years or more due to the need for feasibility testing and planning, piloting and quality-assured rollout of services across the regions served by a programme. International collaboration has therefore become a key factor for successful application and further development of the standards and procedures required to maintain the

effectiveness and the cost-effectiveness of cancer screening programmes.

Achieving and maintaining high quality at every step in the screening process requires an integrated, population-based approach to programme implementation. population-based approach is essential in order to adequately monitor, evaluate and continuously improve performance, and in order to give all eligible people an equal chance of benefiting from screening. Nationwide implementation of population-based screening programmes of appropriate generally makes performing to high standards accessible to the entire population, not just those persons eligible to attend screening. numbers professionals Large undertake further specialisation and training in order to meet the screening quality standards. Consequently, these nationwide efforts also contribute to widespread improvement in the diagnosis and management of cancers that are detected outside of screening programmes. Implementation of cancer screening programmes of appropriate quality therefore has the additional potential to improve the entire range of cancer care.



Figure 1



During the current biennium, the limited resources of the QAS group have been concentrated on further development and updating of European guidelines for quality assurance in breast, cervical and colorectal cancer screening (Figs. 1 and 2) and documentation of screening programme implementation in Europe (Fig. 3.)(Karsa et al. 2008; Anttila et al. 2009). 1 Due to the wide span of activities and the multidisciplinary scope of quality assurance guidelines for cancer screening, collaboration with experts from several IARC groups and the WHO are ongoing. The current status of cancer screening programmes reflects the substantial experience gained in Europe: 70 breast, cervical or colorectal cancer screening programmes, 50 of which follow the population-based approach, had been implemented in the




Figure 3

¹ These activities have been co-financed by the EU Health Programme through the projects: European Cancer Network (ECN), grant no. 2004309, European Network for Information on Cancer (EUNICE) grant no. 2004114, Development of Guidelines for Quality Assurance of Colorectal Cancer Screening, grant no. 2005317, and European Cooperation for development and implementation of Cancer screening and prevention Guidelines (ECCG-ECN), grant no. 2006322.

Associated partners in the project for updating the EU Guidelines for Quality Assurance of Breast and Cervical Cancer Screening are: ARCADES, France; EUROPA DONNA, The European Breast Cancer Coalition, Italy; Stichting Landelijk Referentie Centrum voor Bevolkingsonderzoek, (LRCB-EUREF), The Netherlands; Queen Mary & Westfield College, United Kingdom; Scientific Institute of Public Health, Belgium, Royal Surrey County Hospital NHS Trust, United Kingdom. Associated partners in the project to develop quality assurance guidelines for colorectal cancer screening are: University of Oxford, United Kingdom; Azienda Ospedalliera San Giovanni Battista and CPO, Turin, Italy; Public Association for Healthy People (PROEMBER), Budapest, Hungary; European Cancer Patient Coalition (ECPC), Utrecht, The Netherlands.

EU by the end of 2007. At current levels, over 500 million screening tests will be performed in publicly mandated cancer screening programmes in the EU over the next 10 years. Due to the expansion of the current programmes, this volume is likely to double in the foreseeable future. Europe therefore offers a unique opportunity to deal with the challenges of implementation of population-based cancer screening programmes on a scale that is not likely to be encountered in other regions of the world until ten or more years from now. Colleagues from around the world have therefore been invited to collaborate with European experts in the efforts of the QAS group to further develop and to facilitate implementation

of quality assurance guidelines for population-based programmes for cancer screening.

A truly integrated approach to quality assurance in implementation secondary prevention should be based on comprehensive efforts to control cancer and other chronic disease. During the current biennium, an increasing amount of attention has been devoted to expanding the evidence base to improve implementation of primary prevention strategies that are complementary to cancer screening. These include, for example, vaccination against human papilloma virus infection to prevent cervical cancer, as well as strategies to

effectively promote a healthy lifestyle by lowering risk factors such as smoking or lack of exercise. These activities have been co-financed through grants from the EU Health Programme to update cervical cancer screening and prevention quidelines and to update the European Code Against Cancer. ² The EU project to develop guidelines on HPV vaccination will provide an important source of evidence and expertise for recently initiated efforts of the WHO, the French National Cancer Institute and IARC to collaborate in updating and expanding previous WHO guidelines on cervical cancer control.

The QAS Group is grateful to the following for their collaboration in its projects:

Silvina Arrossi, Buenos Aires, Argentina

Michael Bourke, Queensland, Graeme P. Young, Adelaide, Australia;

Reinhard Horvat, Barbara Schleicher, Theresia Unger, Helene G. Wiener, Vienna, Austria;

Marc Arbyn, Pieter Vandenbulcke, Brussels; Hilde Bosmans, Leuven; Karen Fredrix, Anne Vandenbroucke, Belgium;

René Aloisio da Costa Vieira, São Paulo; Ana Ramalho, Rio de Janeiro, Brazil;

Shemuel Danon, Valerianova, Zdravka, Sofia, Bulgaria;

Linda Rabeneck, Bob Riddell, Toronto, Canada;

Wei-Min Tong, Min Dai, Beijing; Ji-guang Li, Shenyang, Shengqing Lu, Chongqing, China;

Magdalena Grce, Zagreb, Croatia;

Maria Nicolaïdou, Vayios Partassides, Larnaca; Pavlos Pavlou, Nicosia; Marija Petkovi_, Cyprus;

Adam Svobodnik, Brno; Jan Danes, Ruth Tachezy, Miroslav Zavoral, Prague; Miroslava Skovajsova, Czech Republic;

Elsebeth Lynge, Iben Holten, Copenhagen, Denmark;

Auni Aasmaa, Tallin, Estonia;

Ahti Anttila, Nea Malila, Pekka Nieminen, Martti Pamilo, Helsinki; Matti Hakama, Tampere; Peter B. Dean, Stefan Lönnberg, Eero Suonio, Turku, Finland;

Jérôme Viguier, Boulogne-Billancourt; Christine Bergeron, Cergy-Pontoise; Guy Launoy, Caen; Jean Faivre, Dijon; Jean-Pierre Bader, Issy-les-Moulineaux; Philip Davies, Lyon; Patrice Heid, Brigitte Seradour, Marseille; Rosemary Ancelle-Park, Paris; Jean-François Rey, St Laurent du Var; Jean-Jacques Baldauf, Muriel Fender, Strasbourg, France;

Michael Vieth, Bayreuth; Lutz Altenhofen, Monika Mund, Berlin; Christian P. Pox, Wolff Schmiegel, Bochum; Hermann Brenner, Magnus von Knebel Doeberitz, Michael Pawlita, Heidelberg; Siegfried Schach; Leverkusen; Jutta Pfeiffer, Meinhard; Meinhard Classen, Ulrich Schenck, Munich; Thomas Iftner, Tübingen; Margrit Reichel, Wiesbaden, Germany; Elena Riza, Athens, Charles Anthony, Ormylia, Emmanuel Diakomanolis, Greece;

Szilvia Madai, Zoltan Péntek, Laszlo Vass, Budapest, Hungary;

Maqsood Siddiqi, Kolkata, India;

Walter Prendiville, Coombe; Niall Phelan, Dublin; Marian O'Reilly, Limerick, Ireland;

Gad Rennert, Dafna Kutner, Haifa, Israel;

Mohannad Alnsour, Jordan;

Mauro Risio, Candiolo-Torino; Marco Zappa, Florence; Susan Ballenger Knox, Lorenzo Thione, Milan; Giorgio Minoli, Montorfano; Paola Armaroli, Livia Giordano, Silvia Minozzi, Antonio Ponti, Guglielmo Ronco, Nereo Segnan, Carlo Senore, Turin, Italy;

Hiroshi Saito, Tokyo, Japan;

Mohannad Alnsour, Jordan;

Hee Sung Ha, Seo-Jeong Ha, Won Chul Lee, Seoul, Korea;

² These activities have been co-financed by the EU Health Programme through the *ECCG-ECN* project (for details see footnote 1) and through a direct contract between the Directorate General and Consumers and IARC in 2008/2009. The project to update the European Code Against Cancer is conducted in collaboration with *Azienda Ospedalliera San Giovanni Battista and CPO*, Turin, Italy;

Labiba Temmim, Salmya, Kuwait;

Ludmila Engele, Marcis Leja, Riga, Latvia;

Juozas Kurtinaitis, Vilnius; Viaceslavas Zaksas, Lithuania;

Ferid Shannoun, Astrid Scharpantgen, Luxembourg;

Miriam Dalmas, Nadine Delicata, Joseph Psaila, Malta;

Geir Hoff, Solveig Hofvind, Elisabete Weiderpass, Michael Bretthauer, Oslo, Norway;

Barbara Dabrowska, Wenancjusz Domagala, Andrej Nowakowsky, Jaroslaw Regula, Witold A. Zato_ski, Warsaw, Poland:

Antonio Morais, Vitor Rodrigues, Daniel Da Silva, Coimbra; Portugal;

Luciana Neamtiu, Florian A. Nicula, Cluj-Napoca, Romania;

Vadim G. Ivanov, Vladimir F. Semiglazov, St. Petersburg; David Zaridze, Moscow, Russian Federation;

Kamil Pohlodek, Darina Sedlakova, Bratislava, Slovakia;

Snje_ana Frkovi_-Grazio, Kristijana Hertl, Maksimiljan Kadivec, Mateja Krajc, Blanka Mikl Meznar, Maja Primic Zakelj, Jozica Maucec Zakotnik, Janez Zgajnar, Ljubljana, Slovenia;

Silvia De Sanjose, Mercè Peris, Barcelona; Nieves Ascunce Elizaga, Pamplona; Montserrat Corujo Quinteiro, Santiago de Compostela; Dolores Cuevas, Lola Salas Trejo, Valencia; Raquel Zubizarreta, Spain;

Joakim Dillner, Lena Dillner, Malmö; Lennarth Nystrom, Umea; Pär Sparen, Uppsala; Sven Törnberg, Stockholm, Sweden:

Chris de Wolf, Fribourg, Hanspeter Ischi, Bern-Wabern, Switzerland;

Chris Meijer, Peter Snijders, Amsterdam; Paul Klinkhamer, Eindhoven; Mireille Broeders, Johan Bulten, Roland Holland, Erik Puthaar, Henny Rijken, Martin Thijssen, Nijmegen; Jacques Fracheboud, Ernst Kuipers, Iris Lansdorp Vogelaar, Marjolein Van Ballegooijen, Rotterdam; Dan J. Dronkers, Velp, The Netherlands;

Joseph Jordan, Birmingham; Steve Smith, Coventry; Robert Steele, Dundee; Euphemia McGoogan, Edinburgh; Stephen Halloran, Kenneth Young, Guildford; Pierre Martin-Hirsh, Lancaster; Phil Quirke, Leeds; Roland Valori, Leicester; Wendy Atkin, Jack Cuzick, Amanda Herbert, Roger Leicester, Clare Monk, Nick Perry, Anne Szarewski, Graham Talbot, Clive Wells, London; Joan Austoker, Paul Hewitson, Julietta Patnick, Patricia Villain, Joanna Watson, Premila Webster, Oxford; Sue Moss, Robin Wilson, Sutton; Lynn Faulds Wood, Twickenham, United Kingdom

Robert A. Smith, Atlanta; Rachel Ballard-Barbash, Bethesda; David F. Ransohoff, Chapel Hill; Bernard Levin, Houston; Sidney J. Winawer, New York, David Lieberman, Portland; Berta M. Geller, Vermont, United States of America.

REFERENCES

Anttila A, Karsa L v, Aasmaa A, Fender M, Patnick J, Rebolj M, Nicula F, Vass L, Valerianova Z, Voti L, Sauvaget C, Ronco G (2009). Cervical cancer screening policies and coverage in Europe. Eur J Cancer 45(15): 2649-2658.

Arbyn M, Anttila A, Jordan J, Ronco G, Schenck U, Segnan N, Wiener H, Herbert A, von Karsa L (in press). European Guidelines for Quality Assurance in Cervical Cancer Screening. Second Edition - Summary Document. Ann Oncol 0314-R1.

European Commission (2008). European Guidelines for Quality Assurance in Cervical Cancer Screening – second edition. Arbyn M, Anttila A, Jordan J, Schenck U, Ronco G, Segnan N, Wiener H, Herbert A, Daniel J, von Karsa L (eds). Office for Official Publications of the European Communities, Luxembourg.

http://bookshop.europa.eu/eubookshop/publicationDetails.action?pubuid=547021

Karsa L v, Anttila A, Ronco G, Ponti A, Malila N, Arbyn M, Segnan N, Castillo-Beltran M, Boniol M, Ferlay J, Hery C, Sauvaget C, Voti L, Autier P (2008). Cancer screening in the European Union, Report on the implementation of the Council Recommendation on cancer screening — First Report. European Communities (publ.), Luxembourg. http://ec.europa.eu/health/ph_determinants/genetics/documents/cancer_screening.pdf

Perry N, Broeders M, de Wolf C, Tornberg S, Holland R, von Karsa L (2009). European guidelines for quality assurance in breast cancer screening and diagnosis. Fourth edition-summary document. Ann Oncol 19(4): 614-22. http://annonc.oxfordjournals.org/cgi/content/abstract/mdm481?

PUBLICATIONS

JOURNAL ARTICLES

Anttila A, Karsa L v, Aasmaa A, Fender M, Patnick J, Rebolj M, Nicula F, Vass L, Valerianova Z, Voti L, Sauvaget C, Ronco G. Cervical cancer screening policies and coverage in Europe. Eur J Cancer 2009 45(15): 2649-2658

Arbyn M, Anttila A, Jordan J, Ronco G, Schenck U, Segnan N, Wiener H, Herbert A, von Karsa L (in press). European Guidelines for Quality Assurance in Cervical Cancer Screening. Second Edition - Summary Document. Ann Oncol 0314-R1.

Grce M, Davies P, Arbyn M, Anttila A, Grubisic G, Kardum-Skelin I, Herbert A, Jordan J, von Karsa L (2008). Report on the 2007 International workshop on Human papillomaviruses and consensus recommendations for cervical cancer prevention. Cent Eur J Public Health, 16 (1): 38-40.

Perry N, Broeders M, de Wolf C, Tornberg S, Holland R, von Karsa L. European guidelines for quality assurance in breast cancer screening and diagnosis. Fourth edition-summary document. Ann Oncol 2009 19(4): 614-22

http://annonc.oxfordjournals.org/cgi/content/abstract/mdm481?

Books

European Commission (2008) European Guidelines for Quality Assurance in Cervical Cancer Screening – second edition. Arbyn M, Anttila A, Jordan J, Schenck U, Ronco G, Segnan N, Wiener H, Herbert A, Daniel J, von Karsa L (eds). Office for Official Publications of the European Communities, Luxembourg.

http://bookshop.europa.eu/eubookshop/publicationDetails.action?pubuid=547021

Karsa L v, Anttila A, Ronco G, Ponti A, Malila N, Arbyn M, Segnan N, Castillo-Beltran M, Boniol M, Ferlay J, Hery C, Sauvaget C, Voti L, Autier P (2008). Cancer screening in the European Union, Report on the implementation of the Council Recommendation on cancer screening – First Report. European Communities (publ.), Luxembourg.

http://ec.europa.eu/health/ph_determinants/genetics/documents/cancer_screening.pdf

BOOK CHAPTERS

Ronco G, von Karsa L, Anttila A (2008). Chapter 7. Key performance indicators. In: European guidelines for quality assurance on cervical cancer screening - Second edition (Arbyn M, Anttila A, Jordan J et al., eds). Office for Official Publications of the European Communities; Luxembourg.

Arbyn M, von Karsa L (2008). Chapter 1. Introduction, In: European Guidelines for Quality Assurance in Cervical Cancer Screening – Second edition (Arbyn M, Anttila A, Jordan J et al., eds). Office for Official Publications of the European Communities; Luxembourg.

IARC COMMUNICATIONS (COM)

Head

Dr Nicolas Gaudin

Secretary

Ms Bernadette Geoffre

Editor

Mr John Daniel

Librarian

Ms Sharon Grant

Technical Assistants

Ms Latifa Bouanzi Mr Roland Dray Mr Georges Mollon Mrs Josephine Thévenoux Ms Maria de la Trinidad Valdivieso Gonzalez The Communications (COM) Group forms an integral part of the Director's Office and is responsible for the presentation of a homogeneous image of all aspects of IARC work to the scientific community, the media, and the general public, as well as providing a service to the research Groups in all matters related to information.

PUBLICATIONS/EDITING SERVICE

The COM Group assists all scientific Groups in disseminating their research results by providing editorial support and guidance, including publication of articles, papers and op-ed pieces in international scientific journals, supported by graphic services, both for illustrations of publications and posters, and for the layout of the finished print-ready products. The Editor takes an active part in the preparation of manuscripts for submission of scientific papers, as well as for volumes in the book production series. He now also forms part of the faculty of the IARC Summer School, and has developed a courses on writing journal articles, annual reports, poster presentations and abstracts. In the future these classes may be offered to all IARC trainees in addition to Summer School students.

New developments for the dissemination of IARC publications

Since the dissemination of IARC publications was passed on to our parent Organization in 2006, the agreement that governed IARC's relations with WHO Press was renegotiated in 2009, thus rejuvenating the Publications program and enabling it to fund sustained efforts, particularly in the areas of the WHO Classification of Tumours ("Blue Books") series, which remain the Agency's bestsellers, and are among the top-selling titles for WHO Press. Further, a new mechanism agreed by the Governing Council now allows a larger share of the revenue from the sale of IARC publications to be transferred back into the program. In addition, the agreed reestablishment of the Advisory Committee on Publications, with terms of reference updated to reflect the new strategic vision set forth for the Agency from 2009, was given priority for managing and planning publications projects in the longer term.

NEW IARC PUBLICATIONS

The Agency published a number of publications under the IARC imprint in the period under review:

- One digital aide for diagnosis, by the IARC Screening Group: *Digital Manual for the Early Diagnosis of Oral Neoplasia (IARC, 2008);*
- the second volume of the WHO Classification of Tumours,
 Fourth Edition (2008) (Tumours of Haematopoietic and Lymphoid Tissues):
- two **Working Group Reports** (Volume 5, *Vitamin D and Cancer* (IARC, 2008) and *IARC Code of Good Scientific Practice* (IARC, 2008));
- the World Cancer Report 2008 (IARC, 2008);
- one new volume in the IARC Monographs on the Evaluation of Carcinogenic Risks to Humans (Vol. 97, 1,3-Butadiene, Ethylene Oxide and Vinyl Halides (Vinyl Fluoride, Vinyl Chloride and Vinyl Bromide) (IARC, 2008)):
- one IARC Scientific Publication (Atlas of Cancer Mortality in the European Union and the European Economic Area, 1993-1997 (IARC, 2008));
- and two volumes of the IARC Handbooks of Cancer Prevention, entitled Methods for Evaluating Tobacco Control Policies (IARC, 2008) —Volume 12— and Evaluating the Effectiveness of Smoke-free Policies (IARC, 2009) —Volume 13.

A number of these titles have been posted on the IARC website in digital format, either coinciding with their print publication or shortly thereafter (see http://www.iarc.fr/en/publications/pdfsonline/). In addition, a major overhaul of Cancer Incidence in Five Continents, Volume IX was undertaken early in 2009 to correct a large number of errors in the initial print run. The reprinted title and its pdf version have now been available since mid-2009.

Web services

The COM Group maintains the Agency's bilingual internet site. It has become clear that modern knowledge sharing and transfer should rest on modern communications technology, mostly

web-based. In this area also, 2009 has seen a major and very quick overhaul of the IARC facilities. More publications are now accessible through the main website, while a number of ancillary websites are being developed with other Groups inhouse. The IARC website is the core of the Agency's outward communications effort, and should move into a content management system architecture in the near future.

The Group also manages the Intranet service, which provides staff with many administrative resources, and maintains several central databases for the Personnel and Finance offices. From early on in 2009, it was assessed that these large efforts, which are expected to carry over into the next biennium and beyond, called for additional human resources, and a professional webmaster position was advertised in the fourth quarter of 2009.

Public and Media relations

The Public Relations Service ensures relations between the Agency and the media, writing and distributing press releases, and organising press conferences. By means of a database of media contacts around the world, the service dispatches press releases to about 3500 e-mail addresses, press agencies, individual journalists and decision-makers. The impact of this effort is evident from the news coverage raised by several releases over the biennium that made headlines around the world. This service coordinates the issue of press releases on new evaluations within the Monographs programme with publication of a summary in the Lancet Oncology Policy Watch section, which offers the Agency a regular tribune for independent and transparent results.

Library

The Library supports the information and research needs of IARC scientists through a wide range of electronic resources, a traditional print library collection, and by providing responsive, user-centred reference and instructional services. Desktop access to electronic information is facilitated by participation in resource-sharing and collaborative programmes with the WHO Library and Information

Networks for Knowledge. The Library's Intranet website is the gateway for the delivery of information services and resources to the IARC community, and it too is being redesigned to accommodate more functionality and respond to growing needs of modern research. This provides access to the library catalogue, electronic journals, databases, electronic reference resources and document delivery services. The IARC Library also responds to external needs by providing reciprocal services to specialised libraries in Lyon and by welcoming reference enquiries from the public.

In 2009 the Library led a reflection on the nature and definition of Key Performance Indicators, and on the way these can relate to the new Medium-term Strategy for the Agency and what is expected of IARC's research as accountability and sustainability are of increasing relevance and importance to Participating States.

TRANSLATION

The Translation Service provides translations from English to French of all official documents of the Governing Council and Scientific Council of IARC, as well as articles, technical documents, correspondence, memoranda and other texts for all the scientific and administrative Groups. It also organises successful language courses in both working languages for the Agency's staff, as well as administering the United Nations language proficiency examinations.

IARC Education and Training

Dr P. Boffetta, **Responsible Officer, Fellowship and Courses** Programme (until August 2009)

Dr Z. Herceg, **Responsible Officer, Fellowship Programme**(from September 2009)

Miss M. Heanue, Coordinator, Courses Programme

Mrs E. El Akroud, **Assistant,** Fellowships

Mrs S. Anthony, **Assistant, Courses Programme**

One of the statutory functions of the Agency in its mission to promote international collaboration and support of all phases of cancer research is the training and education of personnel. The Agency seeks to achieve this aim through its fellowship programme and its courses programme, which are designed to assist the development of cancer research and prevention in all countries, with special emphasis on low- and medium-resource countries, as well as those in which such work is not well established, and to train future collaborators in the scientific programme of the Agency.

IARC RESEARCH TRAINING FELLOWSHIPS

The aim of this programme is to provide young scientists with training in a research Group at the Agency in aspects of cancer research ranging from biostatistics and epidemiology to environmental chemical carcinogenesis and mechanisms of carcinogenesis, so that they can return to their own country to implement and develop programmes in cancer research or cancer control. The fellowships are especially intended for scientists from low- and mediumresource countries or for scientists from other countries with projects of benefit to low- and medium-resource countries. Heavy demand means there is strong competition, and fellows are chosen by a selection committee of both IARC and external scientists.

Postdoctoral Fellowships

In the 2008-2009 biennial period, postdoctoral fellowships were awarded to junior scientists from Bulgaria, the People's Republic of China, India, Indonesia, Mongolia, the Russian Federation and Thailand. Postdoctoral fellowships are awarded for one year, and can be extended for a second year pending satisfactory performance. A small grant towards starting a collaborative research project is awarded to selected fellows upon completion of their fellowship. Since 2004, when the programme was restructured to focus on low- and medium-resource countries, 46 fellowships have been awarded, 39% to scientists in the field of epidemiology and 65% to scientists from Asian countries.



IARC Fellowship Selection Committee 26-27 March 2009, Lyon, France





Master's/PhD Fellowships (up to four years)

Two PhD fellowships were awarded in 2008, to a junior scientist from Jordan, under joint supervision with the University of Glasgow, UK, and to a junior scientist from the People's Republic of China, under joint supervision with Innsbruck University, Austria.

The Italian Association for Cancer Research continued its generous support of the Fellowships Programme and an application for funding from the EC- FP7 Marie Curie Actions - People - COFUND programme was successful.

EXPERTISE TRANSFER FELLOWSHIP

This fellowship is to enable an established and experienced investigator to spend from six to twelve months in an appropriate host institute in a low-to medium-resource country in order to transfer knowledge and expertise in a research area relevant to the host country and related to the Agency's programme. In 2008, the fellowship was awarded

to Professor Robert J. Biggar (State Serum Institute, Copenhagen, Denmark, formerly National Cancer Institute Viral Epidemiology Branch, Bethesda, MD, USA) to spend a total of eight months in the L.V. Prasad Eye Institute, Hyderabad, India.

VISITING SCIENTIST AWARD

No Award was made in 2008. In 2009 the Award was given to Professor Julian Peto (London School of Hygiene and Tropical Medicine, London, UK) to spend six months in the Infections and Cancer Epidemiology Group and to Professor David B. Richardson (University of North Carolina, Chapel Hill, NC, USA) to spend six months jointly in the Biostatistics Group and in the Radiation Group.

Trainees, students, postdocs and senior visiting scientists at IARC

It is part of the Agency's mission to provide education and training in the field of cancer research, as well as to provide appropriately qualified persons with training and experience in cancer research and related support areas at IARC in positions that provide some complementary support to the Agency's activities. With that in mind, in addition to the fellowship programme, IARC welcomes a substantial number of trainees, master's/doctoral students, technical students, postdocs and visiting scientists each year (between 80 and 100), who come with either outside funds or who are funded in part or in total by the Agency.

In the future, IARC will place more emphasis on developing an integrated and expanded programme of education and training, and these activities will include the strengthening of the Fellowships Programme. Young scientists from high-income countries will be encouraged to devote a career to international cancer research, which can complement the direct training of researchers from these regions. To this end, IARC will seek partnerships with other providers in order to maximise its contribution without duplication of effort and resources.

IARC Courses Programmes 2008 and 2009

The main activity of the courses programme has been the IARC Summer School, organised in Lyon, which has been supplemented by specialised courses outside Lyon.

IARC Summer School on Cancer Epidemiology, Lyon, France 2-27 June 2008 and 15 June-3 July 2009

The IARC Summer School has continued to evolve since its introduction in 2005. The programme is advertised toward the end of each year and has recorded up to 250 applications. About one half of the suitable candidates are retained on the basis of their background, their involvement in cancer research and the potential benefit of the training for their own institute and country. Participation is possible in one or more modules, depending on interest and expertise of the applicants and availability of resources.

In 2008 the basic programme remained the same; the first module on Cancer Registration, and the second module a 2-week course on Introduction to Cancer Epidemiology. There was also an advanced module on Methodological Issues in the Design and Analysis of Gene and Environment Studies.

There were a total of 81 participants from 41 different countries: Albania (1), Algeria (1), Argentina (2), Austria (1), Brazil (6), Bulgaria (1), Canada (1), China (5), Egypt (2), Estonia (1), Finland (1), France (1), Germany (2), Gambia (1), India (5), Indonesia (1), Iran (1), Ireland (1), Italy (7), Jordan (2), Malaysia (1), Nepal (1), the Netherlands (3), Nicaragua (1), Pakistan (1), Peru (2), the Philippines (1), Poland (2), Seychelles (2), Singapore (2), Spain (1), Sri Lanka (2), Sudan (2), Sweden (1), Syria (1), Taiwan, China (1), Thailand (2), Turkey (4), United Kingdom (1), USA (4), Vietnam (2) and Yemen (1).

Forty-one participants were from lowand medium-resource countries, and 36 received partial or full financial support. IARC participants originated from 12 countries: Algeria, Brazil, China, France, Germany, Iran, Italy, Netherland, Pakistan, Poland, Sweden, Taiwan, China There were 29 participants from 12 and the USA. Countries (Cambodia, China, India,

In 2009 only the first module on Cancer Registration, and the second module, a two-week course on Introduction to Cancer Epidemiology, were offered.

There were a total of 54 participants from 35 different countries: Australia (1), Austria (2), Bahrain (1), Barbados (1), Belarus (1), Brazil (4), Bulgaria (1), Cameroon (1), Chile (1), China (3), India (8), Iran (1), Italy (1), DPR Korea (2), Republic of Korea (1), Lithuania (1), Malaysia (1), Mongolia (1), Netherlands (2), Nigeria (1), Peru (1), the Philippines (1), Romania (1), Serbia (1), Slovakia (1), South Africa (1), Sri Lanka (1), Sweden (1), Switzerland (3), Tanzania (1), Thailand (4), Togo (1), Turkey (1) and Vietnam (1).

Twenty-seven participants were from low- and medium-resource countries, and 23 received partial or full financial support. IARC participants originated from 9 countries: Belarus, Brazil, Cameroon, China, India, Iran, Mongolia, the Netherlands and Thailand.

Financial support for these courses was received from the U.S. National Cancer Institute, the European Commission (through the ECNIS Network of Excellence), the International Atomic Energy Agency, the Alliance for Cervical Cancer Prevention and various WHO Regional Offices.

International Course on Introduction to Cancer Registration and its Application to Cancer Epidemiology, Seoul, Republic of Korea. 22 to 27 September 2008

This course, developed specifically for cancer registry staff, was held in conjunction with National Cancer Center of the Republic of Korea. The aim was to provide an intensive introduction to the methodology of cancer registration and the use of cancer registry data, and to provide instruction in the epidemiological methods that are appropriate to this purpose. Priority was given to participants from Asia and the Pacific.

There were 29 participants from 12 countries (Cambodia, China, India, Indonesia, Japan, Korea, Mongolia, Nepal, New Caledonia, the Philippines, Sri Lanka and Vietnam).

International Course on Introduction to Cancer Registration and its Application to Cancer Epidemiology, Beijing, People's Republic of China, 14 to 18 September 2009

This course was held in conjunction with the Cancer Institute of the Chinese Academy of Medical Sciences (CICAMS), with aims similar to those of the course held in 2008 in Korea. There were 34 participants from four different countries (China, Mongolia, the Philippines and Vietnam).

Scientific Coordination Office (sco)

Until Early 2009, the Scientific Coordination Office (SCO) was responsible for coordination of the ethics committees (the IARC Institutional Review Board and the Ethics Review Committee), specifically arranging for regular meetings of the two committees, with logistics assistance from the Documents office. SCO also liaised with the IARC Scientific Council, supervised the Grants Office and maintained relations with current and prospective Participating States and other institutions. During 2009 the support structures to the Director's Office were restructured and the SCO was abolished, being replaced by devolved responsibilities to other staff.

The two-tiered ethical review structure introduced in 2005 improved operational procedures and documentation of the ethical review process but, as noted in the Director's introductory remarks, it consumed considerable resources, and thus it was transformed into a single Institutional Review Board following consultation with the Scientific and Governing Councils of the Agency and others. The new single-body Institutional Review Board for 2010 will have an independent Chairperson and Vice-Chairperson, three Agency staff members, and seven members from other bodies including the WHO Research Ethics Review Committee, and including members from low- and middle-income countries.

In addition, in order to save valuable resources, new videoconferencing facilities were installed at the Agency in 2009, enabling members to participate in the meetings more fully and increase the diversity of expertise within the Board. A small ad hoc group of international experts will be appointed, with whom the Board may consult occasionally on issues deemed to be beyond its own expertise.

The IARC Grants Office (IGO), previously a part of SCO and now supervised by the DAF, is dedicated to supporting IARC researchers in securing external grants. In this regard, it acts as a liaison between IARC and funding agencies, and supports researchers in their competitive bids. To this aim, a dedicated grants office intranet site with a range of information on funders and deadlines has been developed and a newsletter service put in place that reminds scientists about upcoming deadlines of relevant funders dedicated to cancer research. IGO has set up a central repository of all information on grants as from 1 January 2003. This information is available to all staff through the intranet, and it is planned to display some of the information on the IARC external web site in the near future. IGO offers materials for grant writing including books, articles and hyperlinks, and runs a series of general and specialized workshops on grant writing. In addition, the grants office has been established as the focal point to ensure compliance with necessary registrations and miscellaneous funder requirements. As regards individualised services, IGO now offers funding opportunity analyses that are carried out with a particular project idea in mind. Several applications have been submitted in the recent past following this targeted approach. Finally, researchers at IARC will find help with externally funded projects on any issue that might arise in regards to application

procedures and forms, eligibility criteria, negotiations of grant or consortium agreements, project transfers or periodic and final reports.

THE GAMBIA HEPATITIS INTERVENTION STUDY

Initiated in 1986, the Gambia Hepatitis Intervention Study (GHIS) is a joint endeavour of IARC, the Medical Research Council of the UK and the government of the Republic of The Gambia, aimed at assessing the protective efficacy of infant hepatitis B virus (HBV) vaccination of infants against chronic liver disease and liver cancer in adults. The Gambia, in West Africa, is a country of high endemicity for chronic HBV carriage. Contamination of the diet by aflatoxin, a carcinogenic mycotoxin, is widespread. These two factors have a synergistic effect on the risk of hepatocellular carcinoma (HCC).



Childhood vaccination in The Gambia

The design of this trial is based on the long-term follow-up of a cohort of 125 000 subjects born between 1986 and 1990, the four years of progressive introduction of HB vaccination in the country. The main instrument for follow-up is the National Cancer Registry. Based on current data, we foresee that the final outcome of this trial will be measurable between 2015 and 2020.

Over the past two years, efforts have concentrated on improving the detection and diagnosis of cancer disease (with particular focus on chronic liver diseases and liver cancer) and on assessing the

long-term immunity against HBV in vaccinated adolescents. A large crosssectional study in the GHIS cohort has shown that although protection against HBV infection has decreased, the protection against acquisition of the carrier status, the risk factor for HCC, remains remarkably high. In addition, a survey of those vaccinated since 1990 shows that the Government vaccination programme has reduced the prevalence of carriage to less than 1% in those under five years of age. The surveys are compatible with a significant reduction of the burden of chronic liver diseases in the forthcoming years.

Current work focuses on developing operational protocols for identifying vaccinated subjects through record linkage strategies using the vaccination database developed between 1986 and 1990. Research priorities concentrate on the study of the natural history of liver cancer, and in particular on the assessment of the role of cirrhosis as a precursor disease in early cancer. In the long term, we plan to develop interventions aimed at improving early diagnosis, controlling viral replication in chronically infected subjects, managing chronic liver disease and, whenever feasible, proposing appropriate treatment to liver cancer patients.

The study was moved from the Cluster on Pathology and Prevention to the Director's Office in 2009 in order to place increased priority on this flagship project. The Governing Council in May 2009 agreed additional support to permit recruitment of a clinician (hepatologist) to provide leadership to the project in The Gambia during the next critical phase.

Ethics Review Committee (erc)

In 2006, a new IARC ethics review system was created with two distinct components, the Institutional Review Board (IRB) and the Ethics Review Committee (ERC).

THE IARC INSTITUTIONAL REVIEW BOARD (IRB)

The IRB met every two months in Lyon for ethical evaluation of all IARC projects. The IRB was composed of nine members, five members from outside the Agency and four from the Agency staff. Its membership for the period of the biennium was as follows:

- Professor Jean-Pierre Boissel,
 Professor of Clinical Pharmacology,
 Claude Bernard University
- Dr Paul Brennan, Head, Genetic Epidemiology Group, IARC
- Dr Marc Guerrier, Deputy Director, Department of Ethics Research, University Paris 11
- · Ambassador Mireille Guigaz (Chair)
- Ms Ghyslaine Martel-Planche, Molecular Carcinogenesis and Biomarkers Group, IARC
- Mr Bernard Pedeux, former Head of Human Resources, COFRADEL Group
- Dr Martyn Plummer, Infections and Cancer Epidemiology Group, IARC
- Dr Pierre-Jean Souquet, Head, Pneumology & Thoracic Oncology Unit, Lyon-Sud Hospital
- Dr Bakary Sylla, Infections and Cancer Biology Group, IARC

THE IARC ETHICS REVIEW COMMITTEE (ERC)

The ERC was composed of nine senior members from the international community, with the aim of ensuring international consistency and completeness in ethical approval. Its membership for the period of the biennium was as follows:

- Professor Clement Adebamowo (Nigeria), surgeon and bioethicist
- Dr Kazem Behbehani (Kuwait), former Assistant Director-General at WHO/HQ
- Mr David Byrne (Ireland) (Chair), former Commissioner of the European Union
- Professor Ketayun Dinshaw (India), former Director of Tata Memorial Cancer Centre in Mumbai
- Ambassador Mireille Guigaz (France) (Chair, IRB), Ambassador of France to the FAO, former Déléguée Générale of Cancéropôle Lyon-Auvergne-Rhône-Alpes
- Lord Mackay of Clashfern (United Kingdom), former Lord High Chancellor of Great Britain
- Professor Edith Olah (Hungary), oncologist and President Emeritus of the European Association for Cancer Research (EACR)

- Professor Jae-Gahb Park (Republic of Korea), former President of the Korean National Cancer Center
- Dr Luis Pinillos Ashton (Peru), former Director-General of the Peruvian National Cancer Institute and Minister of Health in Peru

In the period from 2006, the IRB met five to six times per year in Lyon. The ERC met twice per year, with one meeting held in Lyon in conjunction with the IRB meetings and one in one of the WHO Regions. In the current biennium, meetings were held in Mumbai, India (16–17 January 2008) and Dasman, Kuwait (15–16 December 2008), with a joint meeting of the ERC and IRB at IARC on 23–24 June 2008.

During 2008–2009, the IRB met eight times (up to September 2009). During this period, 61 applications were processed. Forty-eight were cleared after ethical review, 8 were requested to be resubmitted, 2 were rejected, 1 was given conditional clearance contingent upon the principal investigator making some modifications before the study began, and 2 were considered not to be within the competence of the IRB (submitted after study completion).



Joint Meeting of the IARC Ethics Review Committee and Institutional Review Board LYON, 23-24 June 2008



The incoming Director asked the Scientific Council in its 45th Session in 2009 to review the work of the ERC and whether the two-tier system of ethical review was still optimal for the Agency's needs. As a consequence the Scientific Council invited the Director to prepare recommendations to the Governing Council to adapt the ethics review process by establishing a single committee, the IARC Institutional Review Board (IRB) to both:

- provide an ethical evaluation of all IARC projects, and
- ensure international consistency and completeness regarding ethical approval.

This proposal was approved by the Governing Council in May 2009 at its 51st Session. The new Committee will comprise 12 members from diverse backgrounds: an independent chair and vice chair (both external), three members of IARC staff and seven additional

members external to the Agency. Among these it is proposed that one should be from the local cancer research community, one should be a general medical practitioner or senior nurse preferably with experience of practice in an ethnically diverse community, one lay member having no professional experience of science or medicine, one from the WHO Research Ethics Review Committee (WHO ERC), one member with bioethics training, and two members from low- and medium-income countries with backgrounds in science, law or other relevant areas. Recent investment in modern video-conferencing facilities at the Agency will help circumvent the problem of attendance by participants from outside of France.

The appointments to the new IRB will be made by the Chairman of the Governing Council. The new structure will be implemented in January 2010.

IARC GOVERNING COUNCIL AND SCIENTIFIC COUNCIL



THE INTERNATIONAL AGENCY FOR RESEARCH ON CANCER (IARC) IS GOVERNED BY ITS OWN GOVERNING BODIES, THE IARC GOVERNING COUNCIL AND THE IARC SCIENTIFIC COUNCIL.

GOVERNING COUNCIL

IARC's general policy is directed by a Governing Council, composed of the Director-General of the World Health Organization and Representatives of the Participating States. It meets every year in ordinary session in Lyon, usually the week prior to the WHO World Health Assembly. The Council elected Dr Christopher Wild in May 2008, to serve a five-year term; he took office on January 1, 2009. The Chairperson of the Governing Council prepares the meetings together with the Secretariat, and advises the Director throughout the year.

SCIENTIFIC COUNCIL

The Scientific Council consists of highly qualified scientists selected on the basis of their technical competence in cancer research and allied fields. Members of the Scientific Council are appointed as experts and not as representatives of Participating States. When a vacancy arises on the Scientific Council, the Participating State that nominated the departing member may nominate up to two experts to replace that member.

Scientific Council members are appointed for four-year terms by the Governing Council. The Scientific Council reviews the scientific activities of the Agency and makes recommendations on its programme of permanent activities and priorities. The Scientific Council meets every year in ordinary session in late January-early February.

BUDGET

For the biennium 2008–2009, the IARC Governing Council voted a regular budget of US\$ 44 751 000. Of this, 75.42% was allocated to research programmes. A number of projects are also funded by extrabudgetary sources, both national and international. In the 2006–2007 biennium, 34.25% of the Agency's overall expenditure was financed by extrabudgetary funds.

Participating States and Representatives at IARC Governing Councils

FIFTIETH SESSION, 14–16 May 2008

Norway

Dr Lars E. Hanssen, Chairperson The Norwegian Board of Health

Oslo

Ms Henrietta Blankson

The Research Council of Norway

Oslo

FINLAND

Professor Pekka Puska,

Vice-Chairperson

National Public Health Institute

Helsinki

UNITED KINGDOM OF GREAT BRITAIN

AND NORTHERN IRELAND
Dr Mark Palmer, Rapporteur
Medical Research Council

London

Australia

Dr Julie Hall

Department of Health and Ageing

Canberra

Austria

Dr Hemma Bauer

Austrian Federal Ministry of Science and

Research Vienna

BELGIUM

Ms Leen Meulenbergs

SPF Santé publique, Sécurité de la Chaîne alimentaire et Environnement

Bruxelles

Canada

Dr Sylvie Stachenko

Public Health Agency of Canada

Ottawa, Ontario

Mr Nick Previsich

International Affairs Directorate

Health Canada Ottawa, Ontario

Dr Philip E. Branton

CIHR Institute of Cancer Research

Montreal, Quebec

Denmark

Professor Herman Autrup University of Aarhus

Aarhus

FRANCE

Madame Pascale Flamant
Institut national du Cancer (INCa)

Boulogne-Billancourt

M. Eric Postaire

Direction générale de la Recherche et

de l'Innovation

Ministère de la Recherche

Paris

Dr Rosemary Ancelle-Park

Ministère de la Santé et des Solidarités

Paris

Mme Natacha Tolstoï

Ministère des Affaires étrangères

Paris

Madame Brigitte Guillemette

Institut national du Cancer (INCa)

Boulogne-Billancourt

GERMANY

Dr Irene Keinhorst

Federal Ministry of Health

10117 Berlin

India

Mr Vijay K. Trivedi

Permanent Mission of India to the United

Nations Office at Geneva

Geneva

Ireland

Dr Tony Holohan

Department of Health and Children

Dublin

ITALY

Dr Filippo Belardelli

Institut supérieur de la Santé

Rome

Japan

Dr Hiroyoshi Endo

Ministry of Health, Labour and Welfare

Tokyo

Dr Hajime Inoue

Tokyo

Netherlands

Dr Jan Willem Hartgerink

Ministry of Health, Welfare and Sport

The Hague

Mr Jeroen Hulleman

Ministry of Health, Welfare and Sport

The Hague

REPUBLIC OF KOREA

Dr Duk-Hyoung Lee

Ministry for Health, Welfare and Family

Affairs Seoul

Dr Young-Sung Lee

National Cancer Center

Seoul

Russian Federation

Dr Oleg P. Chestnov

Ministry of Health and Social

Development Moscow

Professor Galina Makhakova Ministry of Health and Social

Development

Moscow

Professor David Zaridze

Russian N.N. Blokhin Cancer Research

Centre Moscow

Spain

Dr Carlos Segovia

Ministerio de Sanidad y Consumo

Madrid

SWEDEN

Professor Håkan Billig

Swedish Research Council - Medicine

Stockholm

Professor Karin Forsberg Nilsson

Swedish Research Council - Medicine

Stockholm

SWITZERLAND

Dr Gérard Escher

Secrétariat d'Etat à l'Education et à la

Recherche Berne

Dr Diane Steber Büchli

Office fédéral de la Santé publique

Berne

United States of America

Ms Mary Lou Valdez

US Department of Health and Human

Services Rockville, MD

Dr Joe B. Harford National Cancer Institute Bethesda, MD 20892 WORLD HEALTH ORGANIZATION

Dr Margaret Chan Director-General

Dr Ala Alwan

Assistant Director-General, Health

Action in Crises

Mr Gian Luca Burci Legal Counsel

Mrs Joanne McKeough
Office of the Legal Counsel

Dr Andreas Ullrich

Chronic Diseases Prevention and

Management (CPM)

Observers
Dr Harry Comber

Vice-Chairperson, Scientific Council

Dr Elaine Ron

Chairperson, 44th Session of IARC

Scientific Council

EXTERNAL AUDIT Mr S.B. Pillay

Office of the Comptroller and Auditor

General of India New Delhi, India

FIFTY-FIRST SESSION, 14–15 MAY 2009

Norway

Professor Lars E. Hanssen, Chairperson

The Norwegian Board of Health

Oslo

Dr Henrietta Blankson

The Research Council of Norway

Oslo

FINLAND

Professor Pekka Puska, Vice-

Chairperson

National Institute for Health and Welfare

Helsinki

United Kingdom of Great Britain and

Northern Ireland

Dr Mark Palmer, Rapporteur Medical Research Council

London

Australia

Mr Sanjeev Commar

Permanent Mission of Australia to the United Nations Office and other International Organizations in Geneva

Geneva 19

Austria

Ms Simone Mesner

Austrian Federal Ministry of Science and

Research Vienna Dr Hemma Bauer

Austrian Federal Ministry of Science and

Research Vienna

BELGIUM

Dr Margareta Haelterman

Federal Public Services Public Health

Brussels

Canada

Dr Gloria Wiseman

International Affairs Directorate

Ottawa, Ontario

Dr Ariff Ally Health Canada Ottawa, Ontario

Dr Christine Fitzgerald

Canadian Institutes of Health Research

Ottawa, Ontario

Denmark

Professor Herman Autrup

University of Aarhus School of Public

Health Aarhus

FRANCE

Madame Pascale Flamant Institut national du Cancer (INCa)

Boulogne-Billancourt

Dr Raymond Pamphile

Conseiller scientifique pour les affaires internationales auprès du Directeur général de la recherche et de

l'innovation

Paris

Dr Rosemary Ancelle-Park

Ministère de la Santé et des Solidarités

Paris

Dr Guilherme de Lemos

Ministère des Affaires étrangères et

Européennes

Paris

GERMANY

Dr Irene Keinhorst

Federal Ministry of Health

Berlin

Mr Thomas Ifland

Federal Ministry of Health

Bonn

India

Dr R.K. Srivastava

Ministry of Health and Family Welfare

New Delhi

Ireland

Dr John Devlin

Department of Health and Children

Dublin

ITALY

Dr Stefano Fais

Institut supérieur de la Santé

Rome

Japan

Dr Toshiyasu Shimizu

Ministry of Health, Labour and Welfare

Tokyo

Netherlands

Mr Jeroen Hulleman

Ministry of Health, Welfare and Sport

The Hague

REPUBLIC OF KOREA

Mr Duk-Hyoung Lee

Ministry for Health, Welfare and Family

Affairs Seoul

Mrs Bo-Young Yoo

Ministry for Health, Welfare and Family

Affairs Seoul

Mr Young-Sung Lee

National Cancer Center

Seoul

Professor Mong-Sei Sohn

Yonsei University College of Medicine

Seoul

Russian Federation

Dr Oleg P. Chestnov

Ministry of Health and Social

Development Moscow

Ms Nadezhda Kuleshova

Ministry of Health and Social

Development Moscow

SPAIN

Dr Carlos Segovia

Ministry of Science and Innovation

Madrid

SWEDEN

Professor Håkan Billig

Swedish Research Council - Medicine

Stockholm

SWITZERLAND

Dr Diane Steber

Office fédéral de la Santé publique

Berne

United States of America

Mr James Kulikowski

Office of Global Health Affairs

Washington, DC

Dr Joe B. Harford

National Cancer Institute

Bethesda, MD

Dr Mary C. White

Centers for Disease Control and

Prevention (CDC) Atlanta, GA

WORLD HEALTH ORGANIZATION

Dr Ala Alwan

Assistant Director-General

Noncommunicable Diseases and Mental

Health (NMH)

Dr Fiona Adshead

Director, Chronic Diseases and Health

Promotion

Mrs Joanne McKeough Office of the Legal Counsel

Dr Andreas Ullrich

Chronic Diseases Prevention and

Management (CPM)

Observers

Dr Harry Comber

Incoming Chairperson, Scientific Council

Professor Jack Siemiatycki

Outgoing Chairperson, Scientific Council

INTERNATIONAL UNION AGAINST

CANCER

Ms Isabel Mortara Executive Director

Geneva

SCIENTIFIC COUNCIL MEMBERS (2008)

Professor Yung-Jue Bang Seoul National University Hospital Seoul, Republic of Korea

Professor Jose Baselga Vall d'Hebron University Hospital Barcelona, Spain

Professor Maria Blettner Institute of Medical Biostatistics, Epidemiology & Informatics Mainz, Germany

Professor Arsène Burny Fonds National de la Recherche Scientifique Gembloux, Belgium

Dr Harry Comber National Cancer Registry, Ireland Cork, Ireland

Dr Florence Demenais INSERM U794 Paris, France

Professor Guido Forni Molecular Biotechnology Centre Torino, Italy Professor Henrik Grönberg Karolinska Institutet Stockholm, Sweden

Professor Richard Herrmann
University Hospital
Basel, Switzerland
Dr Kirsti Husgafvel-Pursiainen
Finnish Institute of Occupational Health
Helsinki, Finland

Dr Bart Kiemeney Radboud University Nijmegen Medical Centre Nijmegen, Netherlands

Dr Torben F. Ørntoft Aarhus University Hospital Aarhus, Denmark

Professor Sir Bruce Ponder CR UK Cambridge Research Institute Cambridge, UK

Dr Edgar Rivedal Rikshospitalet-Radiumhospitalet Medical Center Oslo, Norway Dr Elaine Ron National Cancer Institute, National Institutes of Health Bethesda, USA

Dr Viswanathan Shanta Cancer Institute (WIA) Chennai (Madras), India

Dr Jack Siemiatycki Université de Montréal Montréal, Canada

Professor Robert Sutherland Garvan Institute of Medical Research Darlinghurst, NSW, Australia

Dr Keiji Wakabayashi National Cancer Center Research Institute Tokyo, Japan

Professor David Zaridze Russian N.N. Blokhin Cancer Research Centre Moscow, Russian Federation

SCIENTIFIC COUNCIL MEMBERS (2009)

Professor Yung-Jue Bang Seoul National University Hospital Seoul, Republic of Korea

Professor Maria Blettner Institute of Medical Biostatistics, Epidemiology & Informatics Mainz, Germany

Dr Harry Comber National Cancer Registry, Ireland Cork, Ireland

Dr Florence Demenais INSERM U794 Paris, France

Professor Guido Forni Molecular Biotechnology Centre Torino, Italy

Professor Ian Frazer University of Queensland, Princess Alexandra Hospital Woolloongabba, Queensland, Australia

Professor Henrik Grönberg Karolinska Institutet Stockholm, Sweden Dr Karin Haustermans Catholic University Leuven Leuven, Belgium

Professor Richard Herrmann University Hospital Basel, Swizerland

Dr Kirsti Husgafvel-Pursiainen Finnish Institute of Occupational Health Helsinki, Finland

Dr Bart Kiemeney Radboud University Nijmegen Medical Centre Nijmegen, Netherlands

Professor Sir Alex Markham Leeds Institute of Molecular Medicine (LIMM) Leeds, UK

Dr Hitoshi Nakagama National Cancer Center Research Institute (NCCRI) Tokyo, Japan

Dr Torben F. Ørntoft Aarhus University Hospital Aarhus, Denmark Dr Marina Pollán Santamaria Instituto de Salud Carlos III Madrid, Spain

Dr Edgar Rivedal Rikshospitalet-Radiumhospitalet Medical Center Oslo, Norway

Dr Elaine Ron National Cancer Institute, National Institutes of Health Bethesda MD, USA

Dr Viswanathan Shanta Cancer Institute (WIA) Chennai (Madras), India

Dr Jack Siemiatycki Université de Montréal Montréal, Canada

Professor David Zaridze Russian N.N. Blokhin Cancer Research Centre Moscow, Russian Federation

DIVISION OF ADMINISTRATION AND FINANCE

OFFICE OF DIRECTOR OF ADMINISTRATION AND FINANCE

DIRECTOR OF ADMINISTRATION AND

FINANCE

Mr Michael Johnson (until December 2008)

Dr Hichem Lafif (from June 2009)

Administrative officer Ms Virginie Vocanson

CLERK

Ms Sophie Sibert-Dardenne

Assistant (Documents)
Ms Agnès Meneghel

Administrative assistant (Central Secretarial Services, CSS)

Ms Susan Anthony

CLERKS (CSS)

Ms Karima Abdedayem Ms Sandrine Montigny Ms Karine Racinoux Ms Nicole Suty

Administrative Services Office

Administrative services officer

Mr Gérard Guillerminet

Administrative assistant

Ms Sophie Servat

Assistants (Supplies)

Ms Fabienne Lelong Ms Sandrine Macé

ivis Sandrine Mace

Assistant (Registry)

Ms Anne-Magali Maillol

SUPPORT STAFF

Ms Odile Drutel (Clerk - 50%)

Mr Antoine Hernandez (Driver)

Mr Michel Javin (Reproduction equip.

operator)

Ms Rita Kibrisliyan (Receptionist)

Ms Sara Morcillo Llerena (Clerk – 50%)

Mr Ludovic Ripert (Storekeeper)

Ms Valérie Rut (Secretary)

Ms Séverine Sarboni (Clerk, registry)

SUPPORT STAFF (BUILDING

MAINTENANCE)

Mr Patrice Barbieux

Mr Michel Bazin (until June 2009)

Mr Jean-Paul Bonnefond

Mr José Cardia Lima

Mr William Goudard

Mr Jean-Alain Pedil (from June 2009)

BUDGET AND FINANCE OFFICE

Administration and finance officer

Mr Philip Knoche

FINANCE OFFICERS

Mr Rommel Nidea (from March 2009)

Ms Dorotea R. Pantua

BUDGET ASSISTANTS

Mr Charles Augros

Mr Thomas Odin

Ms Madeleine Ongaro

Mr Franck Rousset

FINANCE ASSISTANTS

Ms Françoise Florentin (accounts)

Ms Raphaelle Godart (until June 2009)

SUPPORT STAFF

Mr Pascal Binet (Clerk, accounts)

Ms Maria Teresita Fernan (Clerk, until

June 2009)

Mr Dominique Hornez (Clerk, treasury)

Ms Nathalie Lamandé (Clerk)

Ms Adèle Séguret (Clerk, accounts)

Human resources office

Human resources officer

Ms Raymonde Alloin

(until September 2008)

Ms Dina D'Amico

(from September 2008)

Assistants

Ms Maud Bessenay

Ms Eve El Akroud (fellowships)

Ms Isabelle Poncet (80%)

SECRETARY TO IARC STAFF

ASSOCIATION COMMITTEE

Ms Christine Mogenet (50%)

SOCIAL ADVISER

Ms Sophie Beslay Deveze

STAFF PHYSICIAN

Dr Dorothée Cuche (from January 2009)

Dr Annie Robert (until December 2008)

IARC GRANTS OFFICE

EXTERNAL RELATIONS OFFICER

Dr Olaf Kelm

PROJECT MANAGER

Ms Carole Cravotto

Information Technology Services

Systems analyst

Mr Michel Smans

IT OFFICERS

Mr Philippe Boutarin

Mr Philippe Damiecki

Mr Christopher Jack

Support staff

Ms Lucile Alteyrac (Assistant,

informatics)

Ms Brigitte Kajo (Clerk – 50%)

Ms Laurence Marnat (Secretary - 50%)

IARC STAFF Publications 2008–2009

Abnet CC, Kamangar F, Islami F, Nasrollahzadeh D, Brennan P, Aghcheli K, et al. Tooth loss and lack of regular oral hygiene are associated with higher risk of esophageal squamous cell carcinoma. Cancer Epidemiol Biomarkers Prev 2008;17:3062-8. PMID:18990747

Achatz MI, Hainaut P, Ashton-Prolla P. Highly prevalent TP53 mutation predisposing to many cancers in the Brazilian population: a case for newborn screening? Lancet Oncol 2009;10:920-5. PMID:19717094

Akbari MR, Malekzadeh R, Nasrollahzadeh D, Amanian D, Islami F, Li S, et al. Germline BRCA2 mutations and the risk of esophageal squamous cell carcinoma. Oncogene 2008;27:1290-6. PMID:17724471

Akbari MR, Malekzadeh R, Shakeri R, Nasrollahzadeh D, Foumani M, Sun Y, et al. Candidate gene association study of esophageal squamous cell carcinoma in a high-risk region in Iran. Cancer Res 2009;69:7994-8000. PMID:19826048

Allen NE, Appleby PN, Roddam AW, Tjønneland A, Johnsen NF, Overvad K, et al.; European Prospective Investigation into Cancer and Nutrition. Plasma selenium concentration and prostate cancer risk: results from the European Prospective Investigation into Cancer and Nutrition (EPIC). Am J Clin Nutr 2008;88:1567-75. PMID:19064517

Allen NE, Key TJ, Appleby PN, Travis RC, Roddam AW, Tjønneland A, et al. Animal foods, protein, calcium and prostate cancer risk: the European Prospective Investigation into Cancer and Nutrition. Br J Cancer 2008;98:1574-81. PMID:18382426

Allen NE, Key TJ, Dossus L, Rinaldi S, Cust A, Lukanova A, et al. Endogenous sex hormones and endometrial cancer risk in women in the European Prospective Investigation into Cancer and Nutrition (EPIC). Endocr Relat Cancer 2008;15:485-97. PMID:18509001

Allen NE, Roddam AW, Sieri S, Boeing H, Jakobsen MU, Overvad K, et al. A prospective analysis of the association between macronutrient intake and renal cell carcinoma in the European Prospective Investigation into Cancer and Nutrition. Int J Cancer 2009;125:982-7. PMID:19415751

Amundadottir L, Kraft P, Stolzenberg-Solomon RZ, Fuchs CS, Petersen GM, Arslan AA, et al. Genome-wide association study identifies variants in the ABO locus associated with susceptibility to pancreatic cancer. Nat Genet 2009;41:986-90. PMID:19648918

Andersson L, Droller MJ, Adolfsson J, Mansson W, Kirkali Z, Boffetta P, et al. Chairmen's summary. Scand J Urol Nephrol 2008; Supp 218;7-11. PMID: 18815912

Andrew AS, Mason RA, Memoli V, Duell EJ. Arsenic activates EGFR pathway signaling in the lung. Toxicol Sci 2009;109:350-7. PMID:19168569

Anttila A, von Karsa L, Aasmaa A, Fender M, Patnick J, Rebolj M, et al. Cervical cancer screening policies and coverage in Europe. Eur J Cancer 2009;45:2649-58. PMID:19699081

Arbyn M, Bergeron C, Klinkhamer P, Martin-Hirsch P, Siebers AG, Bulten J. Liquid compared with conventional cervical cytology: a systematic review and meta-analysis. Obstet Gynecol 2008;111:167-77. PMID:18165406

Arbyn M, Kyrgiou M, Simoens C, Raifu AO, Koliopoulos G, Martin-Hirsch P, et al. Perinatal mortality and other severe adverse pregnancy outcomes associated with treatment of cervical intraepithelial neoplasia: meta-analysis. BMJ 2008:337:a1284. PMID:18801868

Arbyn M, Sankaranarayanan R, Muwonge R, Keita N, Dolo A, Mbalawa CG, et al. Pooled analysis of the accuracy of five cervical cancer screening tests assessed in eleven studies in Africa and India. Int J Cancer 2008;123:153-60. PMID:18404671

Arbyn M, Cuzick J. International agreement to join forces in synthesizing evidence on new methods for cervical cancer prevention. Cancer Lett 2009;278:1-2. PMID:18930588

Arbyn M, Ronco G, Cuzick J, Wentzensen N, Castle PE. How to evaluate emerging technologies in cervical cancer screening? Int J Cancer 2009;125:2489-96. PMID:19626591

Arbyn M, Ronco G, Meijer CJ, Naucler P. Trials comparing cytology with human papillomavirus screening. Lancet Oncol 2009;10:935-6. PMID:19796748

Arbyn M, Martin-Hirsch P, Buntinx F, Van Ranst M, Paraskevaidis E, Dillner J. Triage of women with equivocal or low-grade cervical cytology results: a meta-analysis of the HPV test positivity rate. J Cell Mol Med 2009;13:648-59. PMID:19166485

Ariffin H, Martel-Planche G, Daud SS, Ibrahim K, Hainaut P. Li-Fraumeni syndrome in a Malaysian kindred. Cancer Genet Cytogenet 2008;186:49-53. PMID:18786442

Arnold S, Buchanan DD, Barker M, Jaskowski L, Walsh MD, Birney G, et al. Classifying MLH1 and MSH2variants using bioinformatic prediction, splicing assays, segregation, and tumor characteristics. Hum Mutat 2009;30:757-70. PMID:19267393

Arrossi S, Ramos S, Paolino M, Sankaranarayanan R. Social inequality in Pap smear coverage: identifying under-users of cervical cancer screening in Argentina. Reprod Health Matters 2008;16:50-8. PMID:19027622

Aune D, De Stefani E, Ronco A, Boffetta P, Deneo-Pellegrini H, Acosta G, et al. Legume intake and the risk of cancer: a multisite case-control study in Uruguay. Cancer Causes Control 2009;20:1605-15. PMID:19653110

Aune D, Ronco A, Boffeta P, Deneo-Pellegrini H, Barrios E, Acosta G, et al. Meat consumption and cancer risk: a multisite case-control study in Uruguay. Cancer Ther 2009;7:174-87.

Aune D, De Stefani E, Ronco A, Boffetta P, Deneo-Pellegrini H, Acosta G, et al. Fruits, vegetables and the risk of cancer: a multisite case-control study in Uruguay. Asian Pac J Cancer Prev 2009;10:419-28. PMID:19640185

Aune D, De Stefani E, Ronco A, Boffetta P, Deneo-Pellegrini H, Acosta G, et al. Meat consumption and cancer risk: a case-control study in Uruguay. Asian Pac J Cancer Prev 2009;10:429-36. PMID:19640186

Autier P, Ait Ouakrim D. Determinants of the number of mammography units in 31 countries with significant mammography screening. Br J Cancer 2008;99:1185-90. PMID:18781176

Autier P, Boyle P. Artificial ultraviolet sources and skin cancers: rationale for restricting access to sunbed use before 18 years of age. Nat Clin Pract Oncol 2008;5:178-9. PMID:18268545

Autier P. Sunscreen abuse for intentional sun exposure. Br J Dermatol 2009;161 Suppl 3;40-5. PMID:19775356

Baan RA. Editorial. Mutat Res Genet Toxicol Environ Mutagen 2009;673:1. PMID:19063993

Baan R, Straif K, Grosse Y, Secretan B, El Ghissassi F, Bouvard V, et al. Carcinogenicity of some aromatic amines, organic dyes, and related exposures. Lancet Oncol 2008;9:322-3. PMID:18405853

Bahmanyar S, Lambe M, Zendehdel K, Nyrén O, Boffetta P, Ye W. Parity and risk of stomach cancer by sub-site: a national Swedish study. Br J Cancer 2008;98:1295-300. PMID:18382461

Balbo S, Hashibe M, Gundy S, Brennan P, Canova C, Simonato L, et al. N2-ethyldeoxyguanosine as a potential biomarker for assessing effects of alcohol consumption on DNA. Cancer Epidemiol Biomarkers Prev 2008;17:3026-32. PMID:18990745

Banura C, Franceschi S, van Doorn LJ, Wabwire-Mangen F, Mbidde EK, Weiderpass E. Detection of cervical human papillomavirus infection in filter paper samples: a comparative study. J Med Microbiol 2008;57:253-5. PMID:18201998

Banura C, Franceschi S, Doorn LJ, Arslan A, Wabwire-Mangen F, Mbidde EK, et al. Infection with human papillomavirus and HIV among young women in Kampala, Uganda. J Infect Dis 2008;197:555-62. PMID:18237268

Banura C, Franceschi S, van Doorn LJ, Arslan A, Kleter B, Wabwire-Mangen F, et al. Prevalence, incidence and clearance of human papillomavirus infection among young primiparous pregnant women in Kampala, Uganda. Int J Cancer 2008;123:2180-7. PMID:18711697

Bardin A, Vaccarella S, Clifford GM, Lissowska J, Rekosz M, Bobkiewicz P, et al. Human papillomavirus infection in women with and without cervical cancer in Warsaw, Poland. Eur J Cancer 2008;44:557-64. PMID:18191395

Bartsch G, Horninger W, Klocker H, Pelzer A, Bektic J, Oberaigner W, et al.; Tyrol Prostate Cancer Screening Group. Tyrol Prostate Cancer Demonstration Project: early detection, treatment, outcome, incidence and mortality. BJU Int 2008:101:809-16. PMID:18321314

Becker N, Fortuny J, Alvaro T, Nieters A, Maynadié M, Foretova L, et al. Medical history and risk of lymphoma: results of a European case-control study (EPILYMPH). J Cancer Res Clin Oncol 2009;135:1099-107. PMID:19205736

Benetou V, Trichopoulou A, Orfanos P, Naska A, Lagiou P, Boffetta P, et al.; Greek EPIC cohort. Conformity to traditional Mediterranean diet and cancer incidence: the Greek EPIC cohort. Br J Cancer 2008;99:191-5. PMID:18594542

Benetou V, Orfanos P, Lagiou P, Trichopoulos D, Boffetta P, Trichopoulou A. Vegetables and fruits in relation to cancer risk: evidence from the Greek EPIC cohort study. Cancer Epidemiol Biomarkers Prev 2008;17:387-92. PMID:18268122

Bengochea A, de Souza MM, Lefrançois L, Le Roux E, Galy O, Chemin I, et al. Common dysregulation of Wnt/Frizzled receptor elements in human hepatocellular carcinoma. Br J Cancer 2008;99:143-50. PMID:18577996

Berthiller J, Straif K, Boniol M, Voirin N, Benhaîm-Luzon V, Ayoub WB, et al. Cannabis smoking and risk of lung cancer in men: a pooled analysis of three studies in Maghreb. J Thorac Oncol 2008;3:1398-403. PMID:19057263

Berthiller J, Lee YC, Boffetta P, Wei Q, Sturgis EM, Greenland S, et al. Marijuana smoking and the risk of head and neck cancer: pooled analysis in the INHANCE consortium. Cancer Epidemiol Biomarkers Prev 2009;18:1544-51. PMID:19423532

Bertuccio P, Chatenoud L, Levi F, Praud D, Ferlay J, Negri E, et al. Recent patterns in gastric cancer: a global overview. Int J Cancer 2009;125:666-73. PMID:19382179

Besaratinia A, Kim SI, Hainaut P, Pfeifer GP (2009). In vitro recapitulating of TP53 mutagenesis in hepatocellular carcinoma associated with dietary aflatoxin B1 exposure. Gastroenterology 137(3):1127-37

Besson H, Ekelund U, Luan J, May AM, Sharp S, Travier N, et al. A cross-sectional analysis of physical activity and obesity indicators in European participants of the EPIC-PANACEA study. Int J Obes (Lond) 2009;33:497-506. PMID:19223851

Bhatla N, Gulati A, Mathur SR, Rani S, Anand K, Muwonge R, et al. Evaluation of cervical screening in rural North India. Int J Gynaecol Obstet 2009:105:145-9. PMID:19200539

Bidoli E, Talamini R, Zucchetto A, Polesel J, Bosetti C, Negri E, et al. Macronutrients, fatty acids, cholesterol and renal cell cancer risk. Int J Cancer 2008;122:2586-9. PMID:18224688

Bidoli E, Talamini R, Zucchetto A, Bosetti C, Negri E, Lenardon O, et al. Dietary vitamins E and C and prostate cancer risk. Acta Oncol 2009;48:890-4. PMID:19452333

Boccia S, Hung R, Ricciardi G, Gianfagna F, Ebert MP, Fang JY, et al. Meta- and pooled analyses of the methylenetetrahydrofolate reductase C677T and A1298C polymorphisms and gastric cancer risk: a huge-GSEC review. Am J Epidemiol 2008;167:505-16. PMID:18162478

Boccia S, Hashibe M, Gallì P, De Feo E, Asakage T, Hashimoto T, et al. Aldehyde dehydrogenase 2 and head and neck cancer: a meta-analysis implementing a Mendelian randomization approach. Cancer Epidemiol Biomarkers Prev 2009;18:248-54. PMID:19124505

Boccia S, Boffetta P, Brennan P, Ricciardi G, Gianfagna F, Matsuo K, et al. Meta-analyses of the methylenetetrahydrofolate reductase C677T and A1298C polymorphisms and risk of head and neck and lung cancer. Cancer Lett 2009;273:55-61. PMID:18789576

Boffetta P, McLaughlin JK, La Vecchia C, Tarone RE, Lipworth L, Blot WJ. False-positive results in cancer epidemiology: a plea for epistemological modesty. J Natl Cancer Inst 2008;100:988-95. PMID:18612135

Boffetta P, Hecht S, Gray N, Gupta P, Straif K. Smokeless tobacco and cancer. Lancet Oncol 2008;9:667-75. PMID:18598931

Boffetta P, van der Hel O, Kricker A, Nieters A, de Sanjosé S, Maynadié M, et al. Exposure to ultraviolet radiation and risk of malignant lymphoma and multiple myeloma—a multicentre European case-control study. Int J Epidemiol 2008;37:1080-94. PMID:18511490

Boffetta P. Tobacco smoking and risk of bladder cancer. Scand J Urol Nephrol 2008;42 Supp 218;45-54. PMID:18815916

Boffetta P, McLaughlin JK, La Vecchia C. Reply: 'environment' in cancer causation and etiological fraction: limitations and ambiguities (by Boffetta,P. et al. (2007) Carcinogenesis, 28, 913–915). Carcinogenesis 2008;29:1850. PMID:18310094

Boffetta P, Adami HO, Cole P, Trichopoulos D, Mandel JS. Epidemiologic studies of styrene and cancer: a review of the literature. J Occup Environ Med 2009;51:1275-87. PMID:19858749

Boffetta P, Rabkin CS, Gridley G. A cohort study of cancer among sarcoidosis patients. Int J Cancer 2009;124:2697-700. PMID:19230028

Boffetta P, Straif K. Use of smokeless tobacco and risk of myocardial infarction and stroke: systematic review with meta-analysis. BMJ 2009;339:b3060. PMID:19690343

Boffetta P, McLaughlin JK, La Vecchia C, Tarone RE, Lipworth L, Blot WJ. A further plea for adherence to the principles underlying science in general and the epidemiologic enterprise in particular. Int J Epidemiol 2009;38:678-9. PMID:19147704

Boffetta P, Tubiana M, Hill C, Boniol M, Aurengo A, Masse R, et al. The causes of cancer in France. Ann Oncol 2009:20:550-5. PMID:18765462

Boffetta P, Nordenvall C, Nyrén O, Ye W. A prospective study of gout and cancer. Eur J Cancer Prev 2009;18:127-32. PMID:19337060

Bonassi S, Norppa H, Ceppi M, Strömberg U, Vermeulen R, Znaor A, et al. Chromosomal aberration frequency in lymphocytes predicts the risk of cancer: results from a pooled cohort study of 22 358 subjects in 11 countries. Carcinogenesis 2008;29:1178-83. PMID:18356148

Boniol M, Chignol MC, Doré JF. Sun protection among skin cancer-treated patients. J Eur Acad Dermatol Venereol 2008;22:646-7, author reply 647-8. PMID:18384548

Boniol M, Dore JF, Autier P. Changing the labeling of sunscreen, will we transform sun avoiders into sunscreen users? J Invest Dermatol 2008;128:481-2, author reply 481-2. PMID:17637823

Boniol M, Verriest JP, Pedeux R, Doré JF. Proportion of skin surface area of children and young adults from 2 to 18 years old. J Invest Dermatol 2008;128:461-4. PMID:17762860

Bosetti C, Levi F, Ferlay J, Lucchini F, Negri E, La Vecchia C. Incidence and mortality from non-Hodgkin lymphoma in Europe: the end of an epidemic? Int J Cancer 2008;123:1917-23. PMID:18688859

Bosetti C, Levi F, Ferlay J, Garavello W, Lucchini F, Bertuccio P, et al. Trends in oesophageal cancer incidence and mortality in Europe. Int J Cancer 2008;122:1118-29. PMID:17990321

Bosetti C, Levi F, Boffetta P, Lucchini F, Negri E, La Vecchia C. Trends in mortality from hepatocellular carcinoma in Europe, 1980–2004. Hepatology 2008;48:137-45. PMID:18537177

Bosetti C, Gallus S, Peto R, Negri E, Talamini R, Tavani A, et al. Tobacco smoking, smoking cessation, and cumulative risk of upper aerodigestive tract cancers. Am J Epidemiol 2008;167:468-73. PMID:18056925

Bosetti C, Levi F, Ferlay J, Lucchini F, Negri E, La Vecchia C. The recent decline in mortality from Hodgkin lymphomas in central and eastern Europe. Ann Oncol 2009;20:767-74. PMID:19088173

Bosetti C, Gallus S, Talamini R, Montella M, Franceschi S, Negri E, et al. Artificial sweeteners and the risk of gastric, pancreatic, and endometrial cancers in Italy. Cancer Epidemiol Biomarkers Prev 2009;18:2235-8. PMID:19661082

Bouvard V, Baan R, Straif K, Grosse Y, Secretan B, El Ghissassi F, et al.; WHO International Agency for Research on Cancer Monograph Working Group. A review of human carcinogens—Part B: biological agents. Lancet Oncol 2009;10:321-2. PMID:19350698

Boyle P, Anderson BO, Andersson LC, Ariyaratne Y, Auleley GR, Barbacid M, et al. (2008). Need for global action for cancer control. Ann Oncol, 19; 1519-21. PMID:18723552

Boyle P, Boffetta P, Autier P. Diet, nutrition and cancer: public, media and scientific confusion. Ann Oncol 2008;19:1665-7. PMID:18809584

Boyle P. Favorable trends in cancer mortality in the European Union but no room for complacency. Ann Oncol 2008;19:605-6. PMID:18364391

Braeckman J, Autier P, Soviany C, Nir R, Nir D, Michielsen D, et al. The accuracy of transrectal ultrasonography supplemented with computer-aided ultrasonography for detecting small prostate cancers. BJU Int 2008;102:1560-5. PMID:18710457

Braeckman J, Autier P, Garbar C, Marichal MP, Soviany C, Nir R, et al. Computer-aided ultrasonography (HistoScanning): a novel technology for locating and characterizing prostate cancer. BJU Int 2008;101:293-8. PMID:17922870

Bravi F, Scotti L, Bosetti C, Zucchetto A, Talamini R, Montella M, Greggi S, Pelucchi C, Negri E, Franceschi S, La Vecchia C (2009). Food groups and endometrial cancer risk: a case-control study from Italy. Am J Obstet Gynecol 200(3):293.e1-297.

Brem R, Fernet M, Chapot B, Hall J. The methyl methanesulfonate induced S-phase delay in XRCC1-deficient cells requires ATM and ATR. DNA Repair (Amst) 2008;7:849-57. PMID:18375193

Brennan P, van der Hel O, Moore LE, Zaridze D, Matveev V, Holcatova I, et al. Tobacco smoking, body mass index, hypertension, and kidney cancer risk in central and eastern Europe. Br J Cancer 2008;99:1912-5. PMID:19034282

Brennan P, McKay J, Moore L, Zaridze D, Mukeria A, Szeszenia-Dabrowska N, et al. Obesity and cancer: Mendelian randomization approach utilizing the FTO genotype. Int J Epidemiol 2009;38:971-5. PMID:19542184

Britton JA, Khan AE, Rohrmann S, Becker N, Linseisen J, Nieters A, et al. Anthropometric characteristics and non-Hodgkin's lymphoma and multiple myeloma risk in the European Prospective Investigation into Cancer and Nutrition (EPIC). Haematologica 2008;93:1666-77. PMID:18835833

Broughton A, Galant C, Hainaut P. Simultaneous occurrence of metastatic breast cancer, Hodgkin's disease and tuberculous lymphadenitis in homolateral axillary lymph nodes—a case report. Acta Clin Belg 2008;63:391-3. PMID:19170355

Büchner FL, Bueno-de-Mesquita HB, Ros MM, Kampman E, Egevad L, Overvad K, et al. Consumption of vegetables and fruit and the risk of bladder cancer in the European Prospective Investigation into Cancer and Nutrition. Int J Cancer 2009;125:2643-51. PMID:19618458

Burns DM, Dybing E, Gray N, Hecht S, Anderson C, Sanner T, et al. Mandated lowering of toxicants in cigarette smoke: a description of the World Health Organization TobReg proposal. Tob Control 2008;17:132-41. PMID:18375736

Bykov VJ, Lambert JM, Hainaut P, Wiman KG. Mutant p53 rescue and modulation of p53 redox state. Cell Cycle 2009;8:2509-17. PMID:19633417

Byrnes GB, Southey MC, Hopper JL. Are the socalled low penetrance breast cancer genes, ATM, BRIP1, PALB2 and CHEK2, high risk for women with strong family histories? Breast Cancer Res 2008;10:208. PMID:18557994

Caini S, Gandini S, Sera F, Raimondi S, Fargnoli MC, Boniol M, et al. Meta-analysis of risk factors for cutaneous melanoma according to anatomical site and clinico-pathological variant. Eur J Cancer 2009;45:3054-63. PMID:

Campa D, McKay J, Sinilnikova O, Hüsing A, Vogel U, Hansen RD, et al. Genetic variation in genes of the fatty acid synthesis pathway and breast cancer risk. Breast Cancer Res Treat 2009;118:565-74. PMID:19252981

Canova C, Hashibe M, Simonato L, Nelis M, Metspalu A, Lagiou P, et al. Genetic associations of 115 polymorphisms with cancers of the upper aerodigestive tract across 10 European countries: the ARCAGE project. Cancer Res 2009;69:2956-65. PMID:19339270

Cantwell MM, Murray LJ, Catney D, Donnelly D, Autier P, Boniol M, et al. Second primary cancers in patients with skin cancer: a population-based study in Northern Ireland. Br J Cancer 2009;100:174-7. PMID:19127269

Canzian F, Franceschi S, Plummer M, van Doorn LJ, Lu Y, Gioia-Patricola L, et al. Genetic polymorphisms in mediators of inflammation and gastric precancerous lesions. Eur J Cancer Prev 2008;17:178-83. PMID:18287876

Capellá G, Pera G, Sala N, Agudo A, Rico F, Del Giudicce G, et al. DNA repair polymorphisms and the risk of stomach adenocarcinoma and severe chronic gastritis in the EPIC-EURGAST study. Int J Epidemiol 2008;37:1316-25. PMID:18641418

Cardis E, Deltour I, Mann S, Moissonnier M, Taki M, Varsier N, et al. Distribution of RF energy emitted by mobile phones in anatomical structures of the brain. Phys Med Biol 2008;53:2771-83. PMID:18451464

Cardone RA, Busco G, Greco MR, Bellizzi A, Accardi R, Cafarelli A, et al. HPV16 E7-dependent transformation activates NHE1 through a PKA-RhoA-induced inhibition of p38alpha. PLoS One 2008;3:e3529 10.1371/journal.pone.0003529. PMID:18953413

Cazzaniga M, Gheit T, Casadio C, Khan N, Macis D, Valenti F, et al. Analysis of the presence of cutaneous and mucosal papillomavirus types in ductal lavage fluid, milk and colostrum to evaluate its role in breast carcinogenesis. Breast Cancer Res Treat 2009;114:599-605. PMID:18465220

Chapot B, Secretan B, Robert A, Hainaut P. Exposure to hazardous substances in a standard molecular biology laboratory environment: evaluation of exposures in IARC laboratories. Ann Occup Hyg 2009;53:485-90. PMID:19474073

Chaudru V, Lo MT, Lesueur F, Marian C, Mohamdi H, Laud K, et al. Protective effect of copy number polymorphism of glutathione S-transferase T1 gene on melanoma risk in presence of CDKN2A mutations, MC1R variants and host-related phenotypes. Fam Cancer 2009;8:371-7. PMID:19484507

Choi Y, Kim Y, Park SK, Shin HR, Yoo KY. Retraction notice to "Age-period-cohort analysis of female breast cancer mortality in Korea". Breast Cancer 2008;15:252. PMID:19086151

Chuang SC, Hashibe M, Scelo G, Brewster DH, Pukkala E, Friis S, et al. Risk of second primary cancer among esophageal cancer patients: a pooled analysis of 13 cancer registries. Cancer Epidemiol Biomarkers Prev 2008;17:1543-9. PMID:18559572

Chuang SC, Scelo G, Tonita JM, Tamaro S, Jonasson JG, Kliewer EV, et al. Risk of second primary cancer among patients with head and neck cancers: A pooled analysis of 13 cancer registries. Int J Cancer 2008;123:2390-6. PMID:18729183

Chuang SC, La Vecchia C, Boffetta P. Liver cancer: descriptive epidemiology and risk factors other than HBV and HCV infection. Cancer Lett 2009;286:9-14. PMID:19091458

Chung SC, Hammarsten P, Josefsson A, Stattin P, Granfors T, Egevad L, et al. A high cannabinoid CB(1) receptor immunoreactivity is associated with disease severity and outcome in prostate cancer. Eur J Cancer 2009;45:174-82. PMID:19056257

Classen M, Lambert R; International Digestive Cancer Alliance. Colorectal cancer screening in europe—a survey of the International Digestive Cancer Alliance between November 2004 and March 2007. Z Gastroenterol 2008;46 Suppl 1;S23-4. PMID:18368635

Clifford G, Franceschi S. Members of the human papillomavirus type 18 family (alpha-7 species) share a common association with adenocarcinoma of the cervix. Int J Cancer 2008;122:1684-5. PMID:18059025

Clifford GM, Rickenbach M, Polesel J, Dal Maso L, Steffen I, Ledergerber B, et al.; Swiss HIV Cohort. Influence of HIV-related immunodeficiency on the risk of hepatocellular carcinoma. AIDS 2008;22:2135-41. PMID:18832877

Clifford GM, Franceschi S. Cancer risk in HIV-infected persons: influence of CD4(+) count. Future Oncol 2009;5:669-78. PMID:19519206

Clifford GM, Rickenbach M, Lise M, Dal Maso L, Battegay M, Bohlius J, et al.; Swiss HIV Cohort Study. Hodgkin lymphoma in the Swiss HIV Cohort Study. Blood 2009;113:5737-42. PMID:19336755

Cocco P, Brennan P, Ibba A, de Sanjosé Llongueras S, Maynadié M, Nieters A, et al. Plasma polychlorobiphenyl and organochlorine pesticide level and risk of major lymphoma subtypes. Occup Environ Med 2008;65:132-40. PMID:17699548

Cogliano V. Author's reply. Occup Environ Med 2008;65:500.

Cogliano V, Baan R, Straif K, Grosse Y, Secretan B, El Ghissassi F, et al. Future priorities for IARC monographs. Lancet Oncol 2008;9:708. PMID:19274804

Cogliano VJ, Baan RA, Straif K, Grosse Y, Secretan B, El Ghissassi F. Use of mechanistic data in IARC evaluations. Environ Mol Mutagen 2008;49:100-9. PMID:18240161

Cogliano VJ. Identifying tumour sites in the IARC Monographs. Occup Environ Med 2009;66:496. PMID:19541807

Beral V, Doll R, Hermon C, Peto R, Reeves G; Collaborative Group on Epidemiological Studies of Ovarian Cancer. Ovarian cancer and oral contraceptives: collaborative reanalysis of data from 45 epidemiological studies including 23,257 women with ovarian cancer and 87,303 controls. Lancet 2008;371:303-14. PMID:18294997

Conway DI, Petticrew M, Marlborough H, Berthiller J, Hashibe M, Macpherson LM. Socioeconomic inequalities and oral cancer risk: a systematic review and meta-analysis of case-control studies. Int J Cancer 2008;122:2811-9. PMID:18351646

Conway DI, Hashibe M, Boffetta P, Wunsch-Filho V, Muscat J, La Vecchia C, et al. Enhancing epidemiologic research on head and neck cancer: INHANCE - The international head and neck cancer epidemiology consortium. Oral Oncol 2009;45:743-6. PMID:19442571

Cook MB, Greenwood DC, Hardie LJ, Forman D, Wild CP. On the association between body mass index and Barrett's esophagus. Ann Thorac Surg 2009:88:1728. PMID:19853166

Cordano P, Gillan V, Bratlie S, Bouvard V, Banks L, Tommasino M, et al. The E6E7 oncoproteins of cutaneous human papillomavirus type 38 interfere with the interferon pathway. Virology 2008;377:408-18. PMID:18519144

Cotton RG, Auerbach AD, Axton M, Barash CI, Berkovic SF, Brookes AJ, et al. GENETICS. The Human Variome Project. Science 2008;322:861-2. PMID:18988827

Couch FJ, Rasmussen LJ, Hofstra R, Monteiro AN, Greenblatt MS, de Wind N; IARC Unclassified Genetic Variants Working Group. Assessment of functional effects of unclassified genetic variants. Hum Mutat 2008;29:1314-26. PMID:18951449

Couto E, Banks E, Reeves G, Pirie K, Beral V. Family history and breast cancer tumour characteristics in screened women. Int J Cancer 2008;123:2950-4. PMID:18816631

Crowe FL, Key TJ, Appleby PN, Travis RC, Overvad K, Jakobsen MU, et al. Dietary fat intake and risk of prostate cancer in the European Prospective Investigation into Cancer and Nutrition. Am J Clin Nutr 2008;87:1405-13. PMID:18469265

Crowe FL, Key TJ, Allen NE, Appleby PN, Roddam A, Overvad K, et al. The association between diet and serum concentrations of IGF-I, IGFBP-1, IGFBP-2, and IGFBP-3 in the European Prospective Investigation into Cancer and Nutrition. Cancer Epidemiol Biomarkers Prev 2009;18:1333-40. PMID:19423514

Crusius JB, Canzian F, Capellá G, Peña AS, Pera G, Sala N, et al. Cytokine gene polymorphisms and the risk of adenocarcinoma of the stomach in the European prospective investigation into cancer and nutrition (EPIC-EURGAST). Ann Oncol 2008;19:1894-902. PMID:18628242

Curado MP, Hashibe M. Recent changes in the epidemiology of head and neck cancer. Curr Opin Oncol 2009;21:194-200. PMID:19363341

Curado MP, Voti L, Sortino-Rachou AM. Cancer registration data and quality indicators in low and middle income countries: their interpretation and potential use for the improvement of cancer care. Cancer Causes Control 2009;20:751-6. PMID:19112603

Cust AE, Skilton MR, van Bakel MME, Halkjaer J, Olsen A, Agnoli C, et al. Total dietary carbohydrate, sugar, starch and fibre intakes in the European Prospective Investigation into Cancer and Nutrition. Eur J Clin Nutr 2009;63 Suppl 4;S37-60. PMID:19888280

Cuzick J, Arbyn M, Sankaranarayanan R, Tsu V, Ronco G, Mayrand MH, et al. Overview of human papillomavirus-based and other novel options for cervical cancer screening in developed and developing countries. Vaccine 2008;26 Suppl 10;K29-41. PMID:18847555

Dal Maso L, Zucchetto A, Talamini R, Serraino D, Stocco CF, Vercelli M, et al.; Prospective Analysis of Case-control studies on Environmental factors and health (PACE) study group. Effect of obesity and other lifestyle factors on mortality in women with breast cancer. Int J Cancer 2008;123:2188-94. PMID:18711698

Dal Maso L, Lise M, Zambon P, Crocetti E, Serraino D, Ricceri F, et al. Incidence of primary liver cancer in Italy between 1988 and 2002: an age-period-

cohort analysis. Eur J Cancer 2008;44:285-92. PMID:18155898

Dal Maso L, Polesel J, Serraino D, Lise M, Piselli P, Falcini F, et al.; Cancer and AIDS Registries Linkage (CARL) Study. Pattern of cancer risk in persons with AIDS in Italy in the HAART era. Br J Cancer 2009;100:840-7. PMID:19223894

Dal Maso L, Bosetti C, La Vecchia C, Franceschi S. Risk factors for thyroid cancer: an epidemiological review focused on nutritional factors. Cancer Causes Control 2009;20:75-86. PMID:18766448

Davis PA, Jenab M, Vanden Heuvel JP, Furlong T, Taylor S. Tree nut and peanut consumption in relation to chronic and metabolic diseases including allergy. J Nutr 2008;138:1757S-62S. PMID:18716182

Cancela MdeC, Ramadas K, Fayette JM, Thomas G, Muwonge R, Chapuis F, et al. Alcohol intake and oral cavity cancer risk among men in a prospective study in Kerala, India. Community Dent Oral Epidemiol 2009;37:342-9. PMID:19486349

de Martel C, Franceschi S. Infections and cancer: established associations and new hypotheses. Crit Rev Oncol Hematol 2009;70:183-94. PMID:18805702

de Martel C, Plummer M, Parsonnet J, van Doorn LJ, Franceschi S. Helicobacter species in cancers of the gallbladder and extrahepatic biliary tract. Br J Cancer 2009;100:194-9. PMID:19034278

de Sanjose S, Benavente Y, Vajdic CM, Engels EA, Morton LM, Bracci PM, et al. Hepatitis C and non-Hodgkin lymphoma among 4784 cases and 6269 controls from the International Lymphoma Epidemiology Consortium. Clin Gastroenterol Hepatol 2008;6:451-8. PMID:18387498

de Sanjose S, Mbisa G, Perez-Alvarez S, Benavente Y, Sukvirach S, Hieu NT, et al. Geographic variation in the prevalence of Kaposi sarcoma-associated herpesvirus and risk factors for transmission. J Infect Dis 2009;199:1449-56. PMID:19351262

De Stefani E, Boffetta P, Ronco AL, Deneo-Pellegrini H, Acosta G, Gutiérrez LP, et al. Nutrient patterns and risk of lung cancer: a factor analysis in Uruguayan men. Lung Cancer 2008;61:283-91. PMID:18295929

De Stefani E, Boffetta P, Fagundes RB, Deneo-Pellegrini H, Ronco AL, Acosta G, et al. Nutrient patterns and risk of squamous cell carcinoma of the esophagus: a factor analysis in uruguay. Anticancer Res 2008;28 4C;2499-506. PMID:18751441

De Stefani E, Boffetta P, Ronco AL, Deneo-Pellegrini H, Correa P, Acosta G, et al. Exploratory factor analysis of squamous cell carcinoma of the esophagus in Uruguay. Nutr Cancer 2008;60:188-95. PMID:18444150

De Stefani E, Boffetta P, Ronco AL, Deneo-Pellegrini H, Acosta G, Mendilaharsu M. Dietary patterns and risk of bladder cancer: a factor analysis in Uruguay. Cancer Causes Control 2008;19:1243-9. PMID:18592382

De Stefani E, Deneo-Pellegrini H, Boffetta P, Ronco AL, Aune D, Acosta G, et al. Dietary patterns and risk of cancer: a factor analysis in Uruguay. Int J Cancer 2009;124:1391-7. PMID:19058195

De Stefani E, Boffetta P, Deneo-Pellegrini H, Ronco AL, Aune D, Acosta G, et al. Meat intake, meat mutagens and risk of lung cancer in Uruguayan men. Cancer Causes Control 2009;20:1635-43. PMID:19685149

de Vocht F, Vermeulen R, Burstyn I, Sobala W, Dost A, Taeger D, et al.; EU-EXASRUB consortium. Exposure to inhalable dust and its cyclohexane soluble fraction since the 1970s in the rubber manufacturing industry in the European Union. Occup Environ Med 2008;65:384-91. PMID:17928385

de Vocht F, Kromhout H, Ferro G, Boffetta P, Burstyn I. Bayesian modelling of lung cancer risk and bitumen fume exposure adjusted for unmeasured confounding by smoking. Occup Environ Med 2009;66:502-8. PMID:19060029

de Vocht F, Burstyn I, Ferro G, Olsson A, Hashibe M, Kromhout H, et al. Sensitivity of the association between increased lung cancer risk and bitumen fume exposure to the assumptions in the assessment of exposure. Int Arch Occup Environ Health 2009;82:723-33. PMID:18956211

De Vuyst H, Lillo F, Broutet N, Smith JS. HIV, human papillomavirus, and cervical neoplasia and cancer in the era of highly active antiretroviral therapy. Eur J Cancer Prev 2008;17:545-54. PMID:18941376

De Vuyst H, Gichangi P, Estambale B, Njuguna E, Franceschi S, Temmerman M. Human papillomavirus types in women with invasive cervical carcinoma by HIV status in Kenya. Int J Cancer 2008;122:244-6. PMID:17764116

De Vuyst H, Clifford G, Li N, Franceschi S. HPV infection in Europe. Eur J Cancer 2009;45:2632-9. PMID:19709878

De Vuyst H, Clifford GM, Nascimento MC, Madeleine MM, Franceschi S. Prevalence and type distribution of human papillomavirus in carcinoma and intraepithelial neoplasia of the vulva, vagina and anus: a meta-analysis. Int J Cancer 2009;124:1626-36. PMID:19115209

Deandrea S, Talamini R, Foschi R, Montella M, Dal Maso L, Falcini F, et al. Alcohol and breast cancer risk defined by estrogen and progesterone receptor status: a case-control study. Cancer Epidemiol Biomarkers Prev 2008;17:2025-8. PMID:18708394

Degrave E, Meeusen B, Grivegnée AR, Boniol M, Autier P. Causes of death among Belgian professional military radar operators: a 37-year retrospective cohort study. Int J Cancer 2009;124:945-51. PMID:19035449

Dell'oste V, Azzimonti B, Mondini M, De Andrea M, Borgogna C, Mesturini R, et al. Altered expression of UVB-induced cytokines in human papillomavirus-immortalized epithelial cells. J Gen Virol 2008;89:2461-6. PMID:18796714

Dey S, Boffetta P, Mathews A, Brennan P, Soliman A, Mathew A. Risk factors according to estrogen receptor status of breast cancer patients in Trivandrum, South India. Int J Cancer 2009;125:1663-70. PMID:19452528

Diaz M, Kim JJ, Albero G, de Sanjosé S, Clifford G, Bosch FX, et al. Health and economic impact of HPV 16 and 18 vaccination and cervical cancer screening in India. Br J Cancer 2008;99:230-8. PMID:18612311

Dickinson JL, Perera DI, van der Mei AF, Ponsonby AL, Polanowski AM, Thomson RJ, et al. Past environmental sun exposure and risk of multiple sclerosis: a role for the Cdx-2 Vitamin D receptor variant in this interaction. Mult Scler 2009;15:563-70. PMID:19383647

Distelman-Menachem T, Shapira T, Laitman Y, Kaufman B, Barak F, Tavtigian S, et al. Analysis of BRCA1/BRCA2 genes' contribution to breast cancer susceptibility in high risk Jewish Ashkenazi women. Fam Cancer 2009;8:127-33. PMID:18798010

Dondog B, Clifford GM, Vaccarella S, Waterboer T, Unurjargal D, Avirmed D, et al. Human papillomavirus infection in Ulaanbaatar, Mongolia: a population-based study. Cancer Epidemiol Biomarkers Prev 2008:17:1731-8. PMID:18628425

Dong LM, Brennan P, Karami S, Hung RJ, Menashe I, Berndt SI, et al. An analysis of growth, differentiation and apoptosis genes with risk of renal cancer. PLoS One 2009;4:e4895. PMID:19603096

Dong W, Arpin C, Accardi R, Gissmann L, Sylla BS, Marvel J, et al. Loss of p53 or p73 in human papillomavirus type 38 E6 and E7 transgenic mice partially restores the UV-activated cell cycle checkpoints. Oncogene 2008;27:2923-8. PMID:18026133

Dossus L, McKay JD, Canzian F, Wilkening S, Rinaldi S, Biessy C, et al. Polymorphisms of genes coding for ghrelin and its receptor in relation to anthropometry, circulating levels of IGF-I and IGFBP-3, and breast cancer risk: a case-control study nested within the European Prospective Investigation into Cancer and Nutrition (EPIC). Carcinogenesis 2008;29:1360-6. PMID:18375957

Dossus L, Becker S, Achaintre D, Kaaks R, Rinaldi S. Validity of multiplex-based assays for cytokine measurements in serum and plasma from "non-diseased" subjects: comparison with ELISA. J Immunol Methods 2009;350:125-32. PMID:19748508

Drozdovitch V, Bouville A, Doyon F, Brindel P, Cardis E, de Vathaire F. Reconstruction of individual radiation doses for a case-control study of thyroid cancer in French Polynesia. Health Phys 2008;94:418-33. PMID:18403963

Dryson E, 't Mannetje A, Walls C, McLean D, McKenzie F, Maule M, et al. Case-control study of high risk occupations for bladder cancer in New Zealand. Int J Cancer 2008;122:1340-6. PMID:18027852

Du H, van der A DL, van Bakel MM, van der Kallen CJ, Blaak EE, van Greevenbroek MM, et al. Glycemic index and glycemic load in relation to food and nutrient intake and metabolic risk factors in a Dutch population. Am J Clin Nutr 2008;87:655-61. PMID:18326604

Du H, van der A DL, van Bakel MM, Verberne LD, Ocké M, Feskens EJ. Reproducibility and relative validity of dietary glycaemic index and glycaemic load assessed by the food-frequency questionnaire used in the Dutch cohorts of the European Prospective Investigation into Cancer and Nutrition. Br J Nutr 2009;102:601-4. PMID:19302718

Du H, van der A DL, van Bakel MM, Slimani N, Forouhi NG, Wareham NJ, et al. Dietary glycaemic index, glycaemic load and subsequent changes of weight and waist circumference in European men and women. Int J Obes (Lond) 2009;33:1280-8. PMID:19704411

Duarte ML, de Moraes E, Pontes E, Schluckebier L, de Moraes JL, Hainaut P, et al. Role of p53 in the induction of cyclooxygenase-2 by cisplatin or paclitaxel in non-small cell lung cancer cell lines. Cancer Lett 2009;279:57-64. PMID:19217709

Duell EJ, Bracci PM, Moore JH, Burk RD, Kelsey KT, Holly EA. Detecting pathway-based gene-gene and gene-environment interactions in pancreatic cancer. Cancer Epidemiol Biomarkers Prev 2008;17:1470-9. PMID:18559563

Duell EJ, Maisonneuve P, Baghurst PA, Bueno-de-Mesquita HB, Ghadirian P, Miller AB, et al. Menstrual and reproductive factors and pancreatic cancer in the SEARCH program of the IARC. Cancer Causes Control 2009;20:1757-62. PMID:19653108

Dwyer T, van der Mei I, Ponsonby AL, Taylor BV, Stankovich J, McKay JD, et al. Melanocortin 1 receptor genotype, past environmental sun exposure, and risk of multiple sclerosis. Neurology 2008;71:583-9. PMID:18711112

Edefonti V, Decarli A, La Vecchia C, Bosetti C, Randi G, Franceschi S, et al. Nutrient dietary patterns and the risk of breast and ovarian cancers. Int J Cancer 2008;122:609-13. PMID:17764109

Edefonti V, Randi G, Decarli A, La Vecchia C, Bosetti C, Franceschi S, et al. Clustering dietary habits and the risk of breast and ovarian cancers. Ann Oncol 2009:20:581-90. PMID:18842615

Egevad L, Carbin BE, Castellanos E, Hellstrom M, Valdman A. Atypical stromal hyperplasia of the prostate. Scand J Urol Nephrol 2008;42:484-7. PMID:18609271

Egevad L. Recent trends in Gleason grading of prostate cancer: I. Pattern interpretation. Anal Quant Cvtol Histol 2008:30:190-8. PMID:18773736

Egevad L, Algaba F, Berney DM, Boccon-Gibod L, Griffiths DF, Lopez-Beltran A, et al.; European Network of Uropathology. Handling and reporting of radical prostatectomy specimens in Europe: a web-based survey by the European Network of Uropathology (ENUP). Histopathology 2008;53:333-9. PMID:18643930

Egevad L. Recent trends in gleason grading of prostate cancer. II. Prognosis, reproducibility and reporting. Anal Quant Cytol Histol 2008;30:254-60. PMID:18980156

Egevad L. Editorial comment on: Prevalence of a tertiary Gleason grade and its impact on adverse histopathologic parameters in a contemporary radical prostatectomy series. Eur Urol 2009;55:403. PMID:18718704

Egevad L, Algaba F, Berney DM, Boccon-Gibod L, Griffiths DF, Lopez-Beltran A, et al.; European Network of Uropathology. The European Network of Uropathology: a novel mechanism for communication between pathologists. Anal Quant Cytol Histol 2009;31:90-5. PMID:19402385

Egevad L, Håkansson U, Grabe M, Ehrnstrom R. Urachal signet-cell adenocarcinoma. Scand J Urol Nephrol 2009;43:88-91. PMID:18759168

Ekström Smedby K, Vajdic CM, Falster M, Engels EA, Martínez-Maza O, Turner J, et al. Autoimmune disorders and risk of non-Hodgkin lymphoma subtypes: a pooled analysis within the InterLymph Consortium. Blood 2008;111:4029-38. PMID:18263783

El Ghissassi F, Baan R, Straif K, Grosse Y, Secretan B, Bouvard V, et al.; WHO International Agency for Research on Cancer Monograph Working Group. A review of human carcinogens—part D: radiation. Lancet Oncol 2009;10:751-2. PMID:19655431

Evans AJ, Henry PC, Van der Kwast TH, Tkachuk DC, Watson K, Lockwood GA, et al. Interobserver variability between expert urologic pathologists for extraprostatic extension and surgical margin status in radical prostatectomy specimens. Am J Surg Pathol 2008;32:1503-12. PMID:18708939

Farrugia DJ, Agarwal MK, Pankratz VS, Deffenbaugh AM, Pruss D, Frye C, et al. Functional assays for classification of BRCA2 variants of uncertain significance. Cancer Res 2008;68:3523-31. PMID:18451181

Feng BJ, Khyatti M, Ben-Ayoub W, Dahmoul S, Ayad M, Maachi F, et al. Cannabis, tobacco and domestic fumes intake are associated with

nasopharyngeal carcinoma in North Africa. Br J Cancer 2009;101:1207-12. PMID:19724280

Ferlay J, Randi G, Bosetti C, Levi F, Negri E, Boyle P, et al. Declining mortality from bladder cancer in Europe. BJU Int 2008;101:11-9. PMID:17971176

Ferrari P, Day NE, Boshuizen HC, Roddam A, Hoffmann K, Thiébaut A, et al. The evaluation of the diet/disease relation in the EPIC study: considerations for the calibration and the disease models. Int J Epidemiol 2008;37:368-78. PMID:18180242

Ferrari P, Carroll RJ, Gustafson P, Riboli E. A Bayesian multilevel model for estimating the diet/disease relationship in a multicenter study with exposures measured with error: the EPIC study. Stat Med 2008;27:6037-54. PMID:18951369

Ferrari P, Roddam A, Fahey MT, Jenab M, Bamia C, Ocké M, et al. A bivariate measurement error model for nitrogen and potassium intakes to evaluate the performance of regression calibration in the European Prospective Investigation into Cancer and Nutrition study. Eur J Clin Nutr 2009;63 Suppl 4:S179-87. PMID:19888273

Finkbeiner MG, Sawan C, Ouzounova M, Murr R, Herceg Z. HAT cofactor TRRAP mediates betacatenin ubiquitination on the chromatin and the regulation of the canonical Wnt pathway. Cell Cycle 2008;7:3908-14. PMID:19066453

FitzGerald LM, Thomson R, Polanowski A, Patterson B, McKay JD, Stankovich J, et al. Sequence variants of alpha-methylacyl-CoA racemase are associated with prostate cancer risk: a replication study in an ethnically homogeneous population. Prostate 2008;68:1373-9. PMID:18537123

FitzGerald LM, Patterson B, Thomson R, Polanowski A, Quinn S, Brohede J, et al. Identification of a prostate cancer susceptibility gene on chromosome 5p13q12 associated with risk of both familial and sporadic disease. Eur J Hum Genet 2009;17:368-77. PMID:18830231

Fortes C, Mastroeni S, Boffetta P, Salvatori V, Melo N, Bolli S, et al. Reliability of self-reported household pesticide use. Eur J Cancer Prev 2009;18:404-6. PMID:19433981

Franceschi S, Dal Maso L, Rickenbach M, Polesel J, Hirschel B, Cavassini M, et al. Kaposi sarcoma incidence in the Swiss HIV Cohort Study before and after highly active antiretroviral therapy. Br J Cancer 2008;99:800-4. PMID:18665172

Franceschi S, Clifford GM. Fraction of cervical neoplasias due to human papillomavirus 16 and 18 in vaccine trials. Int J Cancer 2008;122:719-20. PMID:17943728

Franceschi S, Plummer M, Clifford G, de Sanjose S, Bosch X, Herrero R, et al.; International Agency for Research on Cancer Multicentric Cervical Cancer Study Groups; International Agency for Research on Cancer Human Papillomavirus Prevalence Surveys Study Group. Differences in the risk of cervical cancer and human papillomavirus infection by education level. Br J Cancer 2009;101:865-70. PMID:19654578

Franceschi S, Dal Maso L, Zucchetto A, Talamini R; Prospective Analysis of Case-control studies on Environmental factors and health (PACE) study group. Alcohol consumption and survival after breast cancer. Cancer Epidemiol Biomarkers Prev 2009;18:1011-2, author reply 1012-3. PMID:19273488

Franceschi S, De Vuyst H. Human papillomavirus vaccines and anal carcinoma. Curr Opin HIV AIDS 2009:4:57-63. PMID:19339940

Franceschi S, Cuzick J, Herrero R, Dillner J, Wheeler CM. EUROGIN 2008 roadmap on cervical cancer prevention. Int J Cancer 2009;125:2246-55. PMID:19521965

Franceschi S, Raza SA. Epidemiology and prevention of hepatocellular carcinoma. Cancer Lett 2009:286:5-8. PMID:19070421

Freitas-Junior R, Freitas NM, Curado MP, Martins E, Moreira MA, e Silva CM. Variations in breast cancer incidence per decade of life (Goiânia, GO, Brazil): 16-year analysis. Cancer Causes Control 2008;19:681-7. PMID:18283544

Fucic A, Markovic D, Herceg Z, Gamulin M, Katic J, Stojkovic R, et al. Developmental and transplacental genotoxicology: Fluconazole. Mutat Res Genet Toxicol Environ Mutagen 2008;657:43-7. PMID:18789400

Fusco M, Girardi E, Piselli P, Palombino R, Polesel J, Maione C, et al.; Collaborating Study Group. Epidemiology of viral hepatitis infections in an area of southern Italy with high incidence rates of liver cancer. Eur J Cancer 2008;44:847-53. PMID:18313290

Gabet AS, Accardi R, Bellopede A, Popp S, Boukamp P, Sylla BS, et al. Impairment of the telomere/telomerase system and genomic instability are associated with keratinocyte immortalization induced by the skin human papillomavirus type 38. FASEB J 2008;22:622-32. PMID:17898088

Gajalakshmi V, Mathew A, Brennan P, Rajan B, Kanimozhi VC, Mathews A, et al. Breastfeeding and breast cancer risk in India: a multicenter case-control study. Int J Cancer 2009;125:662-5. PMID:19452516

Galeone C, Pelucchi C, Dal Maso L, Negri E, Talamini R, Montella M, et al. Glycemic index, glycemic load and renal cell carcinoma risk. Ann Oncol 2009;20:1881-5. PMID:19553292

Galluccio M, Pochini L, Amelio L, Accardi R, Tommasino M, Indiveri C. Over-expression in E. coli and purification of the human OCTN1 transport protein. Protein Expr Purif 2009;68:215-20. PMID:19567267

Gallus S, Tramacere I, Zuccaro P, Colombo P, Boffetta P, La Vecchia C. Attitudes and perceptions towards increasing cigarette price: a population-based survey in Italy. Prev Med 2008;47:454-5. PMID:18675297

Gallus S, Negri E, Boffetta P, McLaughlin JK, Bosetti C, La Vecchia C. European studies on long-term exposure to ambient particulate matter and lung cancer. Eur J Cancer Prev 2008;17:191-4. PMID:18414188

Gandini S, Botteri E, Iodice S, Boniol M, Lowenfels AB, Maisonneuve P, et al. Tobacco smoking and cancer: a meta-analysis. Int J Cancer 2008;122:155-64. PMID:17893872

Gandini S, Raimondi S, Gnagnarella P, Doré JF, Maisonneuve P, Testori A. Vitamin D and skin cancer: a meta-analysis. Eur J Cancer 2009;45:634-41. PMID:19008093

Garavello W, Giordano L, Bosetti C, Talamini R, Negri E, Tavani A, et al. Diet diversity and the risk of oral and pharyngeal cancer. Eur J Nutr 2008;47:280-4. PMID:18622637

Garavello W, Foschi R, Talamini R, La Vecchia C, Rossi M, Dal Maso L, et al. Family history and the risk of oral and pharyngeal cancer. Int J Cancer 2008;122:1827-31. PMID:18076043

Garavello W, Lucenteforte E, Bosetti C, Talamini R, Levi F, Tavani A, et al. Diet diversity and the risk of laryngeal cancer: a case-control study from Italy and Switzerland. Oral Oncol 2009;45:85-9. PMID:18487075

Garcia-Closas M, Hall P, Nevanlinna H, Pooley K, Morrison J, Richesson DA, et al.; Australian Ovarian Cancer Management Group; Kathleen Cuningham Foundation Consortium For Research Into Familial Breast Cancer. Heterogeneity of breast cancer associations with five susceptibility loci by clinical and pathological characteristics. PLoS Genet 2008;4:e1000054 10.1371/journal.pgen.1000054. PMID:18437204

Garland S, Park SN, Ngan HY, Frazer I, Tay EH, Chen CJ, et al. The need for public education on HPV and cervical cancer prevention in Asia. Opinions of experts at the AOGIN conference. Vaccine 2008;26:5435-40. PMID:18706952

Garland SM, Cuzick J, Domingo EJ, Goldie SJ, Kim YT, Konno R, et al. Recommendations for cervical cancer prevention in Asia Pacific. Vaccine 2008;26 Suppl 12;M89-98. PMID:18945418

Garritano S, Gemignani F, Voegele C, Nguyen-Dumont T, Le Calvez-Kelm F, de Silva D, et al. Determining the effectiveness of High Resolution Melting analysis for SNP genotyping and mutation scanning at the TP53 locus. BMC Genet 2009;10:5. PMID:19222838

Gheit T, Vaccarella S, Schmitt M, Pawlita M, Franceschi S, Sankaranarayanan R, et al. Prevalence of human papillomavirus types in cervical and oral cancers in central India. Vaccine 2009;27:636-9. PMID:19056450

Glaessgen A, Jonmarker S, Lindberg A, Nilsson B, Lewensohn R, Ekman P, et al. Heat shock proteins 27, 60 and 70 as prognostic markers of prostate cancer. APMIS 2008;116:888-95. PMID:19132982

Godtfredsen NS, Lam TH, Hansel TT, Leon ME, Gray N, Dresler C, et al. COPD-related morbidity and mortality after smoking cessation: status of the evidence. Eur Respir J 2008;32:844-53. PMID:18827152

Goldgar DE, Easton DF, Byrnes GB, Spurdle AB, Iversen ES, Greenblatt MS; IARC Unclassified Genetic Variants Working Group. Genetic evidence and integration of various data sources for classifying uncertain variants into a single model. Hum Mutat 2008;29:1265-72. PMID:18951437

Gonçalves MA, Randi G, Arslan A, Villa LL, Burattini MN, Franceschi S, et al. HPV type infection in different anogenital sites among HIV-positive Brazilian women. Infect Agent Cancer 2008;3:5. PMID:18341690

Gorouhi F, Islami F, Bahrami H, Kamangar F. Tumournecrosis factor-A polymorphisms and gastric cancer risk: a meta-analysis. Br J Cancer 2008;98:1443-51. PMID:18319718

Gouas D, Shi H, Hainaut P. The aflatoxin-induced TP53 mutation at codon 249 (R249S): biomarker of exposure, early detection and target for therapy. Cancer Lett 2009:286:29-37. PMID:19376640

Grce M, Davies P, Arbyn M, Anttila A, Grubisic G, Kardum-Skelin I, et al. (2008). Report on the 2007 International Workshop on Human Papillomaviruses and Consensus Recommendations for Cervical Cancer Prevention. Cent Eur J Public Health 16(1):38-40.

Greenblatt MS, Brody LC, Foulkes WD, Genuardi M, Hofstra RM, Olivier M, et al.; IARC Unclassified Genetic Variants Working Group. Locus-specific databases and recommendations to strengthen their contribution to the classification of variants in cancer susceptibility genes. Hum Mutat 2008;29:1273-81. PMID:18951438

Grosse Y, Baan R, Straif K, Secretan B, El Ghissassi F, Bouvard V, et al.; WHO International Agency for Research on Cancer Monograph Working Group. A review of human carcinogens-Part A: pharmaceuticals. Lancet Oncol 2009;10:13-4. PMID:19115512

Guha N, Kwan ML, Quesenberry CP Jr, Weltzien EK, Castillo AL, Caan BJ. Soy isoflavones and risk of cancer recurrence in a cohort of breast cancer survivors: the Life After Cancer Epidemiology study. Breast Cancer Res Treat 2009;118:395-405. PMID:19221874

Guimarães DP, Oliveira IM, de Moraes E, Paiva GR, Souza DM, Barnas C, et al. Interferon-inducible guanylate binding protein (GBP)-2: a novel p53-regulated tumor marker in esophageal squamous cell carcinomas. Int J Cancer 2009;124:272-9. PMID:19003964

Guyton KZ, Kyle AD, Aubrecht J, Cogliano VJ, Eastmond DA, Jackson M, et al. Improving prediction of chemical carcinogenicity by considering multiple mechanisms and applying toxicogenomic approaches. Mutat Res Rev Mutat Res 2009;681:230-40. PMID:19010444

Hainaut P, Boyle P. Curbing the liver cancer epidemic in Africa. Lancet 2008;371:367-8. PMID:18242399

Hainaut P, Wiman KG. 30 years and a long way into p53 research. Lancet Oncol 2009;10:913-9. PMID:19717093

Hakami R, Mohtadinia J, Etemadi A, Kamangar F, Nemati M, Pourshams A, et al. Dietary intake of benzo(a)pyrene and risk of esophageal cancer in north of Iran. Nutr Cancer 2008;60:216-21. PMID:18444153

Halkjaer J, Olsen A, Bjerregaard LJ, Deharveng G, Tjønneland A, Welch AA, et al. Intake of total, animal and plant proteins, and their food sources in 10 countries in the European Prospective Investigation into Cancer and Nutrition. Eur J Clin Nutr 2009;63 Suppl 4;S16-36. PMID:19888272

Hall J, Marcel V, Bolin C, Fernet M, Tartier L, Vaslin L, et al. The associations of sequence variants in DNA-repair and cell-cycle genes with cancer risk: genotype-phenotype correlations. Biochem Soc Trans 2009;37:527-33. PMID:19442246

Hammet F, George J, Tesoriero AA, Jenkins MA, Schroen C, Smith L, et al. Is BRCA2 c.9079 G>A a predisposing variant for early onset breast cancer? Breast Cancer Res Treat 2008;109:177-9. PMID:17549625

Hashibe M, McKay JD, Curado MP, Oliveira JC, Koifman S, Koifman R, et al. Multiple ADH genes are associated with upper aerodigestive cancers. Nat Genet 2008:40:707-9. PMID:18500343

Hashibe M, Brennan P, Chuang SC, Boccia S, Castellsague X, Chen C, et al. Interaction between tobacco and alcohol use and the risk of head and neck cancer: pooled analysis in the International Head and Neck Cancer Epidemiology Consortium. Cancer Epidemiol Biomarkers Prev 2009;18:541-50. PMID:19190158

Hatagima A, Costa EC, Marques CF, Koifman RJ, Boffetta P, Koifman S. Glutathione S-transferase polymorphisms and oral cancer: a case-control study in Rio de Janeiro, Brazil. Oral Oncol 2008;44:200-7. PMID:17418613

Heath SC, Gut IG, Brennan P, McKay JD, Bencko V, Fabianova E, et al. Investigation of the fine structure of European populations with applications to disease association studies. Eur J Hum Genet 2008;16:1413-29. PMID:19020537

Heck JE, Chen Y, Grann VR, Slavkovich V, Parvez F, Ahsan H. Arsenic exposure and anemia in Bangladesh: a population-based study. J Occup Environ Med 2008;50:80-7. PMID:18188085

Heck JE, Sapkota A, Vendhan G, Roychowdhury S, Dikshit RP, Jetly DH, et al. Dietary risk factors for hypopharyngeal cancer in India. Cancer Causes Control 2008;19:1329-37. PMID:18704720

Heck JE, Ritz B, Hung RJ, Hashibe M, Boffetta P. The epidemiology of neuroblastoma: a review. Paediatr Perinat Epidemiol 2009;23:125-43. PMID:19159399

Heck JE, Andrew AS, Onega T, Rigas JR, Jackson BP, Karagas MR, et al. Lung Cancer in a US Population with Low to Moderate Arsenic Exposure. Environ Health Perspect 2009;117:1718-23.

Helpap B, Egevad L. Correlation of modified Gleason grading with pT stage of prostatic carcinoma after radical prostatectomy. Anal Quant Cytol Histol 2008:30:1-7. PMID:18459581

Helpap B, Egevad L. Correlation of modified Gleason grading of prostate carcinoma with age, serum prostate specific antigen and tumor extent in needle biopsy specimens. Anal Quant Cytol Histol 2008;30:133-8. PMID:18630837

Helpap B, Egevad L. [Clinical insignificance of prostate cancer: are there morphological findings?]. Urologe A 2009;48:170-4. PMID:18946653

Helpap B, Egevad L. Modified Gleason grading. An updated review. Histol Histopathol 2009;24:661-6. PMID:19283673

Herceg Z, Paliwal A. HBV protein as a doublebarrel shot-gun targets epigenetic landscape in liver cancer. J Hepatol 2009;50:252-5. PMID:19070919

Héry C, Ferlay J, Boniol M, Autier P. Changes in breast cancer incidence and mortality in middle-aged and elderly women in 28 countries with Caucasian majority populations. Ann Oncol 2008;19:1009-18. PMID:18296422

Héry C, Ferlay J, Boniol M, Autier P. Quantification of changes in breast cancer incidence and mortality since 1990 in 35 countries with Caucasian-majority populations. Ann Oncol 2008;19:1187-94. PMID:18325921

Hofstra RM, Spurdle AB, Eccles D, Foulkes WD, de Wind N, Hoogerbrugge N, et al.; IARC Unclassified Genetic Variants Working Group. Tumor characteristics as an analytic tool for classifying genetic variants of uncertain clinical significance. Hum Mutat 2008;29:1292-303. PMID:18951447

Hosny G, Farahat N, Tayel H, Hainaut P. Ser-249 TP53 and CTNNB1 mutations in circulating free DNA of Egyptian patients with hepatocellular carcinoma versus chronic liver diseases. Cancer Lett 2008;264:201-8. PMID:18313840

Hosny G, Farahat N, Hainaut P. TP53 mutations in circulating free DNA from Egyptian patients with non-Hodgkin's lymphoma. Cancer Lett 2009;275:234-9. PMID:19046801

Hours M, Bernard M, Arslan M, Montestrucq L, Richardson L, Deltour I, et al. Can loud noise cause acoustic neuroma? Analysis of the INTERPHONE study in France. Occup Environ Med 2009;66:480-6 PMID:19289391

Huang J, Grotzer MA, Watanabe T, Hewer E, Pietsch T, Rutkowski S, et al. Mutations in the Nijmegen breakage syndrome gene in medulloblastomas. Clin Cancer Res 2008:14:4053-8. PMID:18593981

Huang J, Pang J, Watanabe T, Ng HK, Ohgaki H. Whole genome amplification for array comparative genomic hybridization using DNA extracted from formalin-fixed, paraffin-embedded histological sections. J Mol Diagn 2009;11:109-16. PMID:19197000

Hung RJ, Christiani DC, Risch A, Popanda O, Haugen A, Zienolddiny S, et al. International Lung Cancer Consortium: pooled analysis of sequence variants in DNA repair and cell cycle pathways. Cancer Epidemiol Biomarkers Prev 2008;17:3081-9. PMID:18990748

Hung RJ, McKay JD, Gaborieau V, Boffetta P, Hashibe M, Zaridze D, et al. A susceptibility locus for lung cancer maps to nicotinic acetylcholine receptor subunit genes on 15q25. Nature 2008;452:633-7. PMID:18385738

Huybrechts I, De Bacquer D, Cox B, Temme EH, Van Oyen H, De Backer G, et al. Variation in energy and nutrient intakes among pre-school children: implications for study design. Eur J Public Health 2008;18:509-16. PMID:18524803

Hyland A, Travers MJ, Dresler C, Higbee C, Cummings KM. A 32-country comparison of tobacco smoke derived particle levels in indoor public places. Tob Control 2008;17:159-65. PMID:18303089

Iarmarcovai G, Bonassi S, Botta A, Baan RA, Orsiere T. Genetic polymorphisms and micronucleus formation: A review of the literature. Mutat Res Rev Mutat Res 2008;658:215-33. PMID:18037339

Igetei R, Otegbayo JA, Ndububa DA, Lesi OA, Anumudu CI, Hainaut P, et al. Detection of p53 codon 249 mutation in Nigerian patients with hepatocellular carcinoma using a novel evaluation of cell-free DNA. Ann Hepatol 2008;7:339-44. PMID:19034233

International Collaboration of Epidemiological Studies of Cervical Cancer. Cervical carcinoma and sexual behavior: collaborative reanalysis of individual data on 15,461 women with cervical carcinoma and 29,164 women without cervical carcinoma from 21 epidemiological studies. Cancer Epidemiol Biomarkers Prev 2009;18:1060-9. PMID:19336546

Ioannidis JP, Boffetta P, Little J, O'Brien TR, Uitterlinden AG, Vineis P, et al. Assessment of cumulative evidence on genetic associations: interim guidelines. Int J Epidemiol 2008;37:120-32. PMID:17898028

Islami F, Kamangar F. Helicobacter pylori and esophageal cancer risk: a meta-analysis. Cancer Prev Res (Phila Pa) 2008;1:329-38. PMID:19138977

Islami F, Kamangar F, Boffetta P. Use of proton pump inhibitors and risk of progression of Barrett's esophagus to neoplastic lesions. Am J Gastroenterol 2009;104:2646-8. PMID:19806109

Islami F, Malekshah AF, Kimiagar M, Pourshams A, Wakefield J, Goglani G, et al. Patterns of food and nutrient consumption in northern Iran, a highrisk area for esophageal cancer. Nutr Cancer 2009:61:475-83. PMID:19838919

Islami F, Pourshams A, Nasrollahzadeh D, Kamangar F, Fahimi S, Shakeri R, et al. Tea drinking habits and oesophageal cancer in a high risk area in northern Iran: population based case-control study. BMJ 2009;338:b929. PMID:19325180

Islami F, Kamangar F, Nasrollahzadeh D, Aghcheli K, Sotoudeh M, Abedi-Ardekani B, et al. Socio-economic status and oesophageal cancer: results from a population-based case-control study in a high-risk area. Int J Epidemiol 2009;38:978-88. PMID:19416955

Islami F, Boffetta P, Ren JS, Pedoeim L, Khatib D, Kamangar F. High-temperature beverages and foods and esophageal cancer risk—a systematic review. Int J Cancer 2009;125:491-524. PMID:19415743

Islami F, Ren JS, Taylor PR, Kamangar F. Pickled vegetables and the risk of oesophageal cancer: a meta-analysis. Br J Cancer 2009;101:1641-7. PMID:19862003

Italiano A, Cortot AB, Ilie M, Martel-Planche G, Fabas T, Pop D, et al. EGFR and KRAS status of primary sarcomatoid carcinomas of the lung: implications for anti-EGFR treatment of a rare lung malignancy. Int J Cancer 2009;125:2479-82. PMID:19681124

Jablonska E, Gromadzinska J, Reszka E, Wasowicz W, Sobala W, Szeszenia-Dabrowska N, et al. Association between GPx1 Pro198Leu polymorphism, GPx1 activity and plasma selenium concentration in humans. Eur J Nutr 2009;48:383-6. PMID:19415410

Jaraj SJ, Camparo P, Boyle H, Germain F, Nilsson B, Petersson F, et al. Intra- and interobserver reproducibility of interpretation of immunohistochemical stains of prostate cancer. Virchows Arch 2009:455:375-81.

Jenab M, McKay JD, Ferrari P, Biessy C, Laing S, Munar GM, et al. CDH1 gene polymorphisms, smoking, Helicobacter pylori infection and the risk of gastric cancer in the European Prospective Investigation into Cancer and Nutrition (EPIC-EURGAST). Eur J Cancer 2008;44:774-80.

Jenab M, Salvini S, van Gils CH, Brustad M, Shakya-Shrestha S, Buijsse B, et al. Dietary intakes of retinol, beta-carotene, vitamin D and vitamin E in the European Prospective Investigation into Cancer and Nutrition cohort. Eur J Clin Nutr 2009;63 Suppl 4;S150-78. PMID:19888271

Jenab M, McKay J, Bueno-de-Mesquita HB, van Duijnhoven FJ, Ferrari P, Slimani N, et al. Vitamin D receptor and calcium sensing receptor polymorphisms and the risk of colorectal cancer in European populations. Cancer Epidemiol Biomarkers Prev 2009;18:2485-91. PMID:19706842

Jenab M, Slimani N, Bictash M, Ferrari P, Bingham SA. Biomarkers in nutritional epidemiology: applications, needs and new horizons. Hum Genet 2009;125:507-25. PMID:19357868

Jin G, Miao R, Hu Z, Xu L, Huang X, Chen Y, et al. Putative functional polymorphisms of MMP9 predict survival of NSCLC in a Chinese population. Int J Cancer 2009;124:2172-8. PMID:19132754

Johansson M, Appleby PN, Allen NE, Travis RC, Roddam AW, Egevad L, et al. Circulating concentrations of folate and vitamin B12 in relation to prostate cancer risk: results from the European Prospective Investigation into Cancer and Nutrition study. Cancer Epidemiol Biomarkers Prev 2008;17:279-85. PMID:18268110

Johansson M, McKay JD, Rinaldi S, Wiklund F, Adami HO, Grönberg H, et al. Genetic and plasma variation of insulin-like growth factor binding proteins in relation to prostate cancer incidence and survival. Prostate 2009;69:1281-91. PMID:19455605

Johansson M, McKay JD, Wiklund F, Rinaldi S, Hallmans G, Bälter K, et al. Genetic variation in the SST gene and its receptors in relation to circulating levels of insulin-like growth factor-I, IGFBP3, and prostate cancer risk. Cancer Epidemiol Biomarkers Prev 2009;18:1644-50. PMID:19423539

Johnsen NF, Tjønneland A, Thomsen BL, Christensen J, Loft S, Friedenreich C, et al. Physical activity and risk of prostate cancer in the European Prospective Investigation into Cancer and Nutrition (EPIC) cohort. Int J Cancer 2009;125:902-8. PMID:19415749

Jonmarker S, Glaessgen A, Culp WD, Pisa P, Lewensohn R, Ekman P, et al. Expression of PDX-1 in prostate cancer, prostatic intraepithelial neoplasia and benign prostatic tissue. APMIS 2008;116:491-8. PMID:18754323

Jordheim LP, Nguyen-Dumont T, Thomas X, Dumontet C, Tavtigian SV. Differential allelic expression in leukoblast from patients with acute myeloid leukemia suggests genetic regulation of CDA, DCK, NT5C2, NT5C3, and TP53. Drug Metab Dispos 2008;36:2419-23. PMID:18775979

Kaaks R, Stattin P, Villar S, Poetsch AR, Dossus L, Nieters A, et al. Insulin-like growth factor-II methylation status in lymphocyte DNA and colon cancer risk in the Northern Sweden Health and Disease cohort. Cancer Res 2009;69:5400-5. PMID:19549920

Kaput J, Cotton RG, Hardman L, Watson M, Al Aqeel Al, Al-Aama JY, et al.; Contributors to the Human Variome Project Planning Meeting. Planning the human variome project: the Spain report. Hum Mutat 2009;30:496-510. PMID:19306394

Karami S, Brennan P, Hung RJ, Boffetta P, Toro J, Wilson RT, et al. Vitamin D receptor polymorphisms and renal cancer risk in Central and Eastern Europe. J Toxicol Environ Health A 2008;71:367-72. PMID:18246496

Karami S, Boffetta P, Rothman N, Hung RJ, Stewart T, Zaridze D, et al. Renal cell carcinoma, occupational pesticide exposure and modification by glutathione S-transferase polymorphisms. Carcinogenesis 2008;29:1567-71. PMID:18566013

Karami S, Brennan P, Rosenberg PS, Navratilova M, Mates D, Zaridze D, et al. Analysis of SNPs and haplotypes in vitamin D pathway genes and renal cancer risk. PLoS One 2009;4:e7013. PMID:19753122

Kavanagh AM, Byrnes GB, Nickson C, Cawson JN, Giles GG, Hopper JL, et al. Using mammographic density to improve breast cancer screening outcomes. Cancer Epidemiol Biomarkers Prev 2008;17:2818-24. PMID:18843028

Keita N, Clifford GM, Koulibaly M, Douno K, Kabba I, Haba M, et al. HPV infection in women with and without cervical cancer in Conakry, Guinea. Br J Cancer 2009;101:202-8. PMID:19536089

Kesminiene A, Evrard AS, Ivanov VK, Malakhova IV, Kurtinaitis J, Stengrevics A, et al. Risk of hematological malignancies among Chernobyl liquidators. Radiat Res 2008;170:721-35. PMID:19138033

Khan AE, Gallo V, Linseisen J, Kaaks R, Rohrmann S, Raaschou-Nielsen O, et al.; EPIC Group. Diabetes and the risk of non-Hodgkin's lymphoma and multiple myeloma in the European Prospective Investigation into Cancer and Nutrition. Haematologica 2008;93:842-50. PMID:18443270

Khoury MJ, Bertram L, Boffetta P, Butterworth AS, Chanock SJ, Dolan SM, et al. Genomewide association studies, field synopses, and the development of the knowledge base on genetic variation and human diseases. Am J Epidemiol 2009:170:269-79. PMID:19498075

King JC, Blumberg J, Ingwersen L, Jenab M, Tucker KL. Tree nuts and peanuts as components of a healthy diet. J Nutr 2008;138:1736S-40S. PMID:18716178

Kita D, Ciernik IF, Vaccarella S, Franceschi S, Kleihues P, Lütolf UM, et al. Age as a predictive factor in glioblastomas: population-based study. Neuroepidemiology 2009;33:17-22. PMID:19325245

Konno R, Shin HR, Kim YT, Song YS, Sasagawa T, Inoue M, et al. Human papillomavirus infection and cervical cancer prevention in Japan and Korea. Vaccine 2008;26 Suppl 12;M30-42. PMID:18945412

Koutros S, Zhang Y, Zhu Y, Mayne ST, Zahm SH, Holford TR, et al. Nutrients contributing to one-carbon metabolism and risk of non-Hodgkin lymphoma subtypes. Am J Epidemiol 2008;167:287-94. PMID:17989056

Kröger J, Ferrari P, Jenab M, Bamia C, Touvier M, Bueno-de-Mesquita HB, et al. Specific food group combinations explaining the variation in intakes of nutrients and other important food components in the European Prospective Investigation into Cancer and Nutrition: an application of the reduced rank regression method. Eur J Clin Nutr 2009;63 Suppl 4:S263-74. PMID:19888278

Kryuchkov V, Chumak V, Maceika E, Anspaugh LR, Cardis E, Bakhanova E, et al. Radrue method for reconstruction of external photon doses for Chernobyl liquidators in epidemiological studies. Health Phys 2009;97:275-98. PMID:19741357

Kudo S, Lambert R, Allen JI, Fujii H, Fujii T, Kashida H, et al. Nonpolypoid neoplastic lesions of the colorectal mucosa. Gastrointest Endosc 2008;68 Suppl;S3-47. PMID:18805238

Kudo S, Lambert R. Gastrointestinal endoscopy. Preface. Gastrointest Endosc 2008;68 Suppl;S1. PMID:18805236 Kuniholm MH, Lesi OA, Mendy M, Akano AO, Sam O, Hall AJ, et al. Aflatoxin exposure and viral hepatitis in the etiology of liver cirrhosis in the Gambia, West Africa. Environ Health Perspect 2008;116:1553-7. PMID:19057710

La Vecchia C, Zhang ZF, Altieri A. Alcohol and laryngeal cancer: an update. Eur J Cancer Prev 2008;17:116-24. PMID:18287868

Lagiou P, Georgila C, Minaki P, Ahrens W, Pohlabeln H, Benhamou S, et al. Alcohol-related cancers and genetic susceptibility in Europe: the ARCAGE project: study samples and data collection. Eur J Cancer Prev 2009;18:76-84. PMID:18830131

Lahmann PH, Friedenreich C, Schulz M, Cust AE, Lukanova A, Kaaks R, et al. Physical activity and ovarian cancer risk: the European Prospective Investigation into Cancer and Nutrition. Cancer Epidemiol Biomarkers Prev 2009;18:351-4. PMID:19124520

Lambert JM, Gorzov P, Veprintsev DB, Söderqvist M, Segerbäck D, Bergman J, et al. PRIMA-1 reactivates mutant p53 by covalent binding to the core domain. Cancer Cell 2009;15:376-88. PMID:19411067

Lambert R. Upper gastrointestinal tumors. Endoscopy 2008;40:131-5. PMID:18058617

Lambert R. Balancing the benefits and risks of esophageal stenting in the palliation of malignant dysphagia. J Support Oncol 2008;6:275-6. PMID:18724537

Lambert R. [Colonoscopy: maximizing detection and characterization]. Gastroenterol Clin Biol 2009;33:737-46. PMID:19683885

Lambert R. Upper gastrointestinal tumors. Endoscopy 2009;41:46-50. PMID:19058126

Lambert R, Sauvaget C, Sankaranarayanan R. Mass screening for colorectal cancer is not justified in most developing countries. Int J Cancer 2009;125:253-6. PMID:19384945

Landi MT, Chatterjee N, Yu K, Goldin LR, Goldstein AM, Rotunno M, et al. A genome-wide association study of lung cancer identifies a region of chromosome 5p15 associated with risk for adenocarcinoma. Am J Hum Genet 2009;85:679-91. PMID:19836008

Latour M, Amin MB, Billis A, Egevad L, Grignon DJ, Humphrey PA, et al. Grading of invasive cribriform carcinoma on prostate needle biopsy: an interobserver study among experts in genitourinary pathology. Am J Surg Pathol 2008;32:1532-9. PMID:18724248

Lee DJ, Voti L, MacKinnon J, Koniaris LG, Fleming LE, Huang Y, et al. Gender- and race-specific comparison of tobacco-associated cancer incidence trends in Florida with SEER regional cancer incidence data. Cancer Causes Control 2008;19:711-23. PMID:18322816

Lee K, Magalhaes I, Clavel C, Briolat J, Birembaut P, Tommasino M, et al. Human papillomavirus 16 E6, L1, L2 and E2 gene variants in cervical lesion progression. Virus Res 2008;131:106-10. PMID:17869365

Lee YC, Morgenstern H, Greenland S, Tashkin DP, Papp J, Sinsheimer J, et al. A case-control study of the association of the polymorphisms and haplotypes of DNA ligase I with lung and upper-aerodigestive-tract cancers. Int J Cancer 2008;122:1630-8. PMID:18059021

Lee YC, Boffetta P, Sturgis EM, Wei Q, Zhang ZF, Muscat J, et al. Involuntary smoking and head and neck cancer risk: pooled analysis in the International Head and Neck Cancer Epidemiology Consortium. Cancer Epidemiol Biomarkers Prev 2008;17:1974-81. PMID:18708387

Leon ME and Dresler CM (2008). Bénéfices de l'arrêt du tabac. Bull Epidem Hebdo (21-22):194-197.

Levi F, Boffetta P, La Vecchia C. High constant incidence rates of second primary neoplasms. Eur J Cancer Prev 2008;17:385-8. PMID:18714177

Levi F, Ferlay J, Galeone C, Lucchini F, Negri E, Boyle P, et al. The changing pattern of kidney cancer incidence and mortality in Europe. BJU Int 2008;101:949-58. PMID:18241251

Li N, Shi JF, Franceschi S, Zhang WH, Dai M, Liu B, et al. Different cervical cancer screening approaches in a Chinese multicentre study. Br J Cancer 2009;100:532-7. PMID:19127262

Lim MK, Franceschi S, Vaccarella S, Ju YH, Oh JK, Kong HJ, et al. Sexual activity and hepatitis B and C virus infection among young adults after introduction of a vaccination program in an area of high endemicity. J Epidemiol 2009;19:213-8. PMID:19652445

Lingwood RJ, Boyle P, Milburn A, Ngoma T, Arbuthnott J, McCaffrey R, et al. The challenge of cancer control in Africa. Nat Rev Cancer 2008;8:398-403. PMID:18385682

Linseisen J, Welch AA, Ocké M, Amiano P, Agnoli C, Ferrari P, et al. Dietary fat intake in the European Prospective Investigation into Cancer and Nutrition: results from the 24-h dietary recalls. Eur J Clin Nutr 2009;63 Suppl 4;S61-80. PMID:19888281

Lipworth L, Bender TJ, Rossi M, Bosetti C, Negri E, Talamini R, et al. Dietary vitamin D intake and cancers of the colon and rectum: a case-control study in Italy. Nutr Cancer 2009;61:70-5. PMID:19116876

Lipworth L, Rossi M, McLaughlin JK, Negri E, Talamini R, Levi F, et al. Dietary vitamin D and cancers of the oral cavity and esophagus. Ann Oncol 2009;20:1576-81. PMID:19487490

Liu J, Lu H, Ohgaki H, Merlo A, Shen Z. Alterations of BCCIP, a BRCA2 interacting protein, in astrocytomas. BMC Cancer 2009;9:268. PMID:19653894

Lopez-Beltran A, Kirkali Z, Cheng L, Egevad L, Regueiro JC, Blanca A, et al. Targeted therapies and biological modifiers in urologic tumors: pathobiology and clinical implications. Semin Diagn Pathol 2008;25:232-44. PMID:19013890

Louie KS, de Sanjose S, Diaz M, Castellsagué X, Herrero R, Meijer CJ, et al.; International Agency for Research on Cancer Multicenter Cervical Cancer Study Group. Early age at first sexual intercourse and early pregnancy are risk factors for cervical cancer in developing countries. Br J Cancer 2009:100:1191-7. PMID:19277042

Lubin JH, Purdue M, Kelsey K, Zhang ZF, Winn D, Wei Q, et al. Total exposure and exposure rate effects for alcohol and smoking and risk of head and neck cancer: a pooled analysis of case-control studies. Am J Epidemiol 2009;170:937-47. PMID:19745021

Lucenteforte E, Garavello W, Bosetti C, Talamini R, Zambon P, Franceschi S, et al. Diet diversity and the risk of squamous cell esophageal cancer. Int J Cancer 2008;123:2397-400. PMID:18729191

Lucenteforte E, Talamini R, Montella M, Dal Maso L, Tavani A, Deandrea S, et al. Macronutrients, fatty acids and cholesterol intake and endometrial cancer. Ann Oncol 2008;19:168-72. PMID:17895258

Lucenteforte E, Talamini R, Montella M, Dal Maso L, Pelucchi C, Franceschi S, et al. Family history of cancer and the risk of endometrial cancer. Eur J Cancer Prev 2009;18:95-9. PMID:19337055

Lumbreras B, Garte S, Overvad K, Tjonneland A, Clavel-Chapelon F, Linseisen JP, et al. Meat intake and bladder cancer in a prospective study: a role for heterocyclic aromatic amines? Cancer Causes Control 2008;19:649-56. PMID:18264785

Lynch SM, Vrieling A, Lubin JH, Kraft P, Mendelsohn JB, Hartge P, et al. Cigarette smoking and pancreatic cancer: a pooled analysis from the pancreatic cancer cohort consortium. Am J Epidemiol 2009;170:403-13. PMID:19561064

Marcel V, Hainaut P. p53 isoforms - a conspiracy to kidnap p53 tumor suppressor activity? Cell Mol Life Sci 2009;66:391-406. PMID:18854945

Marcel V, Palmero EI, Falagan-Lotsch P, Martel-Planche G, Ashton-Prolla P, Olivier M, et al. TP53 PIN3 and MDM2 SNP309 polymorphisms as genetic modifiers in the Li-Fraumeni syndrome: impact on age at first diagnosis. J Med Genet 2009;46:766-72. PMID:19542078

Marczynski B, Pesch B, Wilhelm M, Rossbach B, Preuss R, Hahn JU, et al. Occupational exposure to polycyclic aromatic hydrocarbons and DNA damage by industry: a nationwide study in Germany. Arch Toxicol 2009;83:947-57. PMID:19543712

Martins E, Freitas-Junior R, Curado MP, Freitas NM, De Oliveira JC, Silva CM. [Temporal evolution of breast cancer stages in a population-based cancer registry in the Brazilian central region]. Rev Bras Ginecol Obstet 2009;31:219-23. PMID:19669028

Martins E, Curado MP, Freitas NM, de Oliveira JC, Freitas R Jr. Increase in cervical adenocarcinoma rate in Goiânia, GO, Brazil. Int J Gynecol Cancer 2009;19:694-8. PMID:19509573

Massimi P, Thomas M, Bouvard V, Ruberto I, Campo MS, Tommasino M, et al. Comparative transforming potential of different human papillomaviruses associated with non-melanoma skin cancer. Virology 2008;371:374-9. PMID:17997466

Mathew A, Gajalakshmi V, Rajan B, Kanimozhi V, Brennan P, Mathew BS, et al. Anthropometric factors and breast cancer risk among urban and rural women in South India: a multicentric case-control study. Br J Cancer 2008;99:207-13. PMID:18542077

Mathew A, Gajalakshmi V, Rajan B, Kanimozhi VC, Brennan P, Binukumar BP, et al. Physical activity levels among urban and rural women in south India and the risk of breast cancer: a case-control study. Eur J Cancer Prev 2009;18:368-76. PMID:19584735

Maucort-Boulch D, Franceschi S, Plummer M; IARC HPV Prevalence Surveys Study Group. International correlation between human papillomavirus prevalence and cervical cancer incidence. Cancer Epidemiol Biomarkers Prev 2008;17:717-20. PMID:18349293

Maule M, Scélo G, Pastore G, Brennan P, Hemminki K, Pukkala E, et al. Risk of second malignant neoplasms after childhood central nervous system malignant tumours: an international study. Eur J Cancer 2008;44:830-9. PMID:18329873

McCormack VA, Dowsett M, Folkerd E, Johnson N, Palles C, Coupland B, et al. Sex steroids, growth factors and mammographic density: a cross-sectional study of UK postmenopausal Caucasian and Afro-Caribbean women. Breast Cancer Res 2009;11:R38. PMID:19545414

McKay JD, Hung RJ, Gaborieau V, Boffetta P, Chabrier A, Byrnes G, et al.; EPIC Study. Lung cancer susceptibility locus at 5p15.33. Nat Genet 2008;40:1404-6. PMID:18978790

McKay JD, Hashibe M, Hung RJ, Wakefield J, Gaborieau V, Szeszenia-Dabrowska N, et al. Sequence variants of NAT1 and NAT2 and other xenometabolic genes and risk of lung and aerodigestive tract cancers in Central Europe. Cancer Epidemiol Biomarkers Prev 2008;17:141-7. PMID:18199719

McKay JD, McCullough ML, Ziegler RG, Kraft P, Saltzman BS, Riboli E, et al. Vitamin D receptor polymorphisms and breast cancer risk: results from the National Cancer Institute Breast and Prostate Cancer Cohort Consortium. Cancer Epidemiol Biomarkers Prev 2009;18:297-305. PMID:19124512

McLean D, Mannetje A, Dryson E, Walls C, McKenzie F, Maule M, et al. Leukaemia and occupation: a New Zealand Cancer Registry-based case-control Study. Int J Epidemiol 2009;38:594-606. PMID:18953052

McSorley MA, Alberg AJ, Allen DS, Allen NE, Brinton LA, Dorgan JF, et al. Prediagnostic circulating follicle stimulating hormone concentrations and ovarian cancer risk. Int J Cancer 2009;125:674-9. PMID:19444906

Mendy ME, Kaye S, Le Roux E, Kirk GD, Jeng-Barry A, McConkey S, et al. Application of a novel, rapid, and sensitive oligonucleotide ligation assay for detection of cancer-predicting mutations in the precore and basal core promoter of hepatitis B virus. J Clin Microbiol 2008;46:2723-30. PMID:18508941

Menvielle G, Boshuizen H, Kunst AE, Dalton SO, Vineis P, Bergmann MM, et al. The role of smoking and diet in explaining educational inequalities in lung cancer incidence. J Natl Cancer Inst 2009;101:321-30. PMID:19244178

Mikaeli J, Islami F, Malekzadeh R. Achalasia: a review of Western and Iranian experiences. World J Gastroenterol 2009;15:5000-9. PMID:19859991

Montella A, Gavin A, Middleton R, Autier P, Boniol M. Cutaneous melanoma mortality starting to change: a study of trends in Northern Ireland. Eur J Cancer 2009;45:2360-6. PMID:19375307

Montella M, Tramacere I, Tavani A, Gallus S, Crispo A, Talamini R, et al. Coffee, decaffeinated coffee, tea intake, and risk of renal cell cancer. Nutr Cancer 2009;61:76-80. PMID:19116877

Moore LE, Hung R, Karami S, Boffetta P, Berndt S, Hsu CC, et al. Folate metabolism genes, vegetable intake and renal cancer risk in central Europe. Int J Cancer 2008;122:1710-5. PMID:18098291

Moore LE, Brennan P, Karami S, Menashe I, Berndt SI, Dong LM, et al. Apolipoprotein E/C1 locus variants modify renal cell carcinoma risk. Cancer Res 2009;69:8001-8. PMID:19808960

Morandell D, Rostek U, Bouvard V, Campo-Fernández B, Fiedler M, Jansen-Dürr P, et al. Human papillomavirus type 45 E7 is a transforming protein inducing retinoblastoma protein degradation and anchorage-independent cell cycle progression. Virology 2008;379:20-9. PMID:18649911

Muñoz N. From causality to prevention - the example of cervical cancer: my personal contribution to this fascinating history. Public Health Genomics 2009;12:368-71. PMID:19684449

Muwonge R, Ramadas K, Sankila R, Thara S, Thomas G, Vinoda J, et al. Role of tobacco smoking, chewing and alcohol drinking in the risk of oral cancer in Trivandrum, India: a nested case-control design using incident cancer cases. Oral Oncol 2008;44:446-54. PMID:17933578

Muwonge R, Mbalawa CG, Keita N, Dolo A, Nouhou H, Nacoulma M, et al.; IARC Multicentre Study Group on Cervical Cancer Early Detection. Performance of colposcopy in five sub-Saharan African countries. BJOG 2009;116:829-37. PMID:19432573

Nascimento MC, de Souza VA, Sumita LM, Freire W, Weiss HA, Sabino EC, et al. Prevalence of, and risk factors for Kaposi's sarcoma-associated herpesvirus infection among blood donors in Brazil: a multi-center serosurvey. J Med Virol 2008;80:1202-10. PMID:18461622

Nascimento MC, Mayaud P, Sabino EC, Torres KL, Franceschi S. Prevalence of hepatitis B and C serological markers among first-time blood donors in Brazil: a multi-center serosurvey. J Med Virol 2008;80:53-7. PMID:18041005

Nasrollahzadeh D, Kamangar F, Aghcheli K, Sotoudeh M, Islami F, Abnet CC, et al. Opium, tobacco, and alcohol use in relation to oesophageal squamous cell carcinoma in a high-risk area of Iran. Br J Cancer 2008;98:1857-63

Neasham D, Gallo V, Guarrera S, Dunning A, Overvad K, Tjonneland A, et al. Double-strand break DNA repair genotype predictive of later mortality and cancer incidence in a cohort of non-smokers. DNA Repair (Amst) 2009;8:60-71. PMID:18824251

Negri E, Boffetta P, Berthiller J, Castellsague X, Curado MP, Dal Maso L, et al. Family history of cancer: pooled analysis in the International Head and Neck Cancer Epidemiology Consortium. Int J Cancer 2009;124:394-401. PMID:18814262

Nene BM, Hiremath PS, Kane S, Fayette JM, Shastri SS, Sankaranarayanan R. Effectiveness, safety, and acceptability of cryotherapy by midwives for cervical intraepithelial neoplasia in Maharashtra, India. Int J Gynaecol Obstet 2008;103:232-6. PMID:18817909

Nguyen-Dumont T, Calvez-Kelm FL, Forey N, McKay-Chopin S, Garritano S, Gioia-Patricola L, et al.; Breast Cancer Family Registries (BCFR); Kathleen Cuningham Foundation Consortium for Research into Familial Breast Cancer (kConFab). Description and validation of high-throughput simultaneous genotyping and mutation scanning by high-resolution melting curve analysis. Hum Mutat 2009;30:884-90. PMID:19347964

Nickerson ML, Jaeger E, Shi Y, Durocher JA, Mahurkar S, Zaridze D, et al. Improved identification of von Hippel-Lindau gene alterations in clear cell renal tumors. Clin Cancer Res 2008;14:4726-34. PMID:18676741

Nieters A, Rohrmann S, Becker N, Linseisen J, Ruediger T, Overvad K, et al. Smoking and lymphoma risk in the European prospective investigation into cancer and nutrition. Am J Epidemiol 2008;167:1081-9. PMID:18321867

Nobusawa S, Watanabe T, Kleihues P, Ohgaki H. IDH1 mutations as molecular signature and predictive factor of secondary glioblastomas. Clin Cancer Res 2009;15:6002-7. PMID:19755387

Nöthlings U, Schulze MB, Weikert C, Boeing H, van der Schouw YT, Bamia C, et al. Intake of vegetables, legumes, and fruit, and risk for all-cause, cardiovascular, and cancer mortality in a European diabetic population. J Nutr 2008;138:775-81. PMID:18356334

Nöthlings U, Murphy SP, Wilkens LR, Boeing H, Schulze MB, Bueno-de-Mesquita HB, et al. A food pattern that is predictive of flavonol intake and risk of pancreatic cancer. Am J Clin Nutr 2008;88:1653-62. PMID:19064528

Ocké MC, Larrañaga N, Grioni S, van den Berg SW, Ferrari P, Salvini S, et al. Energy intake and sources of energy intake in the European Prospective Investigation into Cancer and Nutrition. Eur J Clin Nutr 2009;63 Suppl 4;S3-15. PMID:19888279

Oh JK, Ju YH, Franceschi S, Quint WG, Shin HR. Acquisition of new infection and clearance of type-specific human papillomavirus infections in female students in Busan, South Korea: a follow-up study. BMC Infect Dis 2008;8:13. PMID:18234114

Oh JK, Franceschi S, Kim BK, Kim JY, Ju YH, Hong EK, et al. Prevalence of human papillomavirus and Chlamydia trachomatis infection among women attending cervical cancer screening in the Republic of Korea. Eur J Cancer Prev 2009;18:56-61. PMID:19077566

Ohgaki H. Epidemiology of brain tumors. Methods Mol Biol 2009;472: 323-42. PMID:19107440

Olivier M, Petitjean A, Marcel V, Pétré A, Mounawar M, Plymoth A, et al. Recent advances in p53 research: an interdisciplinary perspective. Cancer Gene Ther 2009;16:1-12. PMID:18802452

Olivier M, Petitjean A, Teague J, Forbes S, Dunnick JK, den Dunnen JT, et al.; IARC; EC FP6. Somatic mutation databases as tools for molecular epidemiology and molecular pathology of cancer: proposed guidelines for improving data collection, distribution, and integration. Hum Mutat 2009;30:275-82. PMID:19006239

Olsen A, Halkjaer J, van Gils CH, Buijsse B, Verhagen H, Jenab M, et al. Dietary intake of the water-soluble vitamins B1, B2, B6, B12 and C in 10 countries in the European Prospective Investigation into Cancer and Nutrition. Eur J Clin Nutr 2009;63 Suppl 4;S122-49. PMID:19888270

Onega T, Duell EJ, Shi X, Demidenko E, Goodman D. Determinants of NCI Cancer Center attendance in Medicare patients with lung, breast, colorectal, or prostate cancer. J Gen Intern Med 2009;24:205-10. PMID:19067086

Onega T, Duell EJ, Shi X, Demidenko E, Gottlieb D, Goodman DC. Influence of NCI cancer center attendance on mortality in lung, breast, colorectal, and prostate cancer patients. Med Care Res Rev 2009:66:542-60. PMID:19454624

Orfanos P, Naska A, Trichopoulou A, Grioni S, Boer JMA, van Bakel MME, et al. Eating out of home: energy, macro- and micronutrient intakes in 10 European countries. The European Prospective Investigation into Cancer and Nutrition. Eur J Clin Nutr 2009;63 Suppl 4;S239-62. PMID:19888277

Oudot T, Lesueur F, Guedj M, de Cid R, McGinn S, Heath S, et al. An association study of 22 candidate genes in psoriasis families reveals shared genetic factors with other autoimmune and skin disorders. J Invest Dermatol 2009;129:2637-45. PMID:19554025

Pala V, Krogh V, Berrino F, Sieri S, Grioni S, Tjønneland A, et al. Meat, eggs, dairy products, and risk of breast cancer in the European Prospective Investigation into Cancer and Nutrition (EPIC) cohort. Am J Clin Nutr 2009;90:602-12. PMID:19491385

Palmero EI, Schüler-Faccini L, Caleffi M, Achatz MI, Olivier M, Martel-Planche G, et al. Detection of R337H, a germline TP53 mutation predisposing to multiple cancers, in asymptomatic women participating in a breast cancer screening program in Southern Brazil. Cancer Lett 2008;261:21-5. PMID:18248785

Park JG, Park JW, Kim DW, Seo HG, Nam BH, Lee JS, et al. Factors influencing attitudes to legislation banning the manufacture and sale of tobacco products. Tob Control 2008;17:142-3. PMID:18375737

Parkin DM, Louie KS, Clifford G. Burden and trends of type-specific human papillomavirus infections and related diseases in the Asia Pacific region. Vaccine 2008;26 Suppl 12;M1-16. PMID:18945410

Parkin DM, Almonte M, Bruni L, Clifford G, Curado MP, Piñeros M. Burden and trends of type-specific human papillomavirus infections and related diseases in the latin america and Caribbean region. Vaccine 2008;26 Suppl 11;L1-15. PMID:18945399

Pelucchi C, Galeone C, Montella M, Polesel J, Crispo A, Talamini R, et al. Alcohol consumption and renal cell cancer risk in two Italian case-control studies. Ann Oncol 2008;19:1003-8. PMID:18187482

Pelucchi C, Dal Maso L, Montella M, Parpinel M, Negri E, Talamini R, et al. Dietary intake of carotenoids and retinol and endometrial cancer risk in an Italian case-control study. Cancer Causes Control 2008;19:1209-15. PMID:18592384

Peluso M, Airoldi L, Munnia A, Colombi A, Veglia F, Autrup H, et al. Bulky DNA adducts, 4-aminobiphenyl-haemoglobin adducts and diet in the European Prospective Investigation into Cancer and Nutrition (EPIC) prospective study. Br J Nutr 2008;100:489-95. PMID:18275627

Peluso M, Srivatanakul P, Munnia A, Jedpiyawongse A, Meunier A, Sangrajrang S, et al. DNA adduct formation among workers in a Thai industrial estate and nearby residents. Sci Total Environ 2008;389:283-8. PMID:17935758

Perry N, Broeders M, de Wolf C, Törnberg S, Holland R, von Karsa L. European guidelines for quality assurance in breast cancer screening and diagnosis. Fourth edition—summary document. Ann Oncol 2008;19:614-22. PMID:18024988

Petitjean A, Ruptier C, Tribollet V, Hautefeuille A, Chardon F, Cavard C, et al. Properties of the six isoforms of p63: p53-like regulation in response to genotoxic stress and cross talk with DeltaNp73. Carcinogenesis 2008;29:273-81. PMID:18048390

Petridou ET, Pourtsidis A, Dessypris N, Katsiardanis K, Baka M, Moschovi M, et al. Childhood leukaemias and lymphomas in Greece (1996–2006): a nationwide registration study. Arch Dis Child 2008;93:1027-32. PMID:18676433

Pierce JP, León ME. Effectiveness of smokefree policies. Lancet Oncol 2008;9:614-5. PMID:19274803

Pinto B, Bertoli A, Noccioli C, Garritano S, Reali D, Pistelli L. Estradiol-antagonistic activity of phenolic compounds from leguminous plants. Phytother Res 2008;22:362-6. PMID:18167044

Pira E, Manzari M, Gallus S, Negri E, Bosetti C, Romano C, et al. Cancer mortality in a cohort of continuous glass filament workers. J Occup Environ Med 2009;51:239-42. PMID:19209046

Pischon T, Boeing H, Hoffmann K, Bergmann M, Schulze MB, Overvad K, et al. General and abdominal adiposity and risk of death in Europe. N Engl J Med 2008;359:2105-20. PMID:19005195

Pischon T, Boeing H, Weikert S, Allen N, Key T, Johnsen NF, et al. Body size and risk of prostate cancer in the European prospective investigation into cancer and nutrition. Cancer Epidemiol Biomarkers Prev 2008;17:3252-61. PMID:18990768

Plon SE, Eccles DM, Easton D, Foulkes WD, Genuardi M, Greenblatt MS, et al.; IARC Unclassified Genetic Variants Working Group. Sequence variant classification and reporting: recommendations for improving the interpretation of cancer susceptibility genetic test results. Hum Mutat 2008;29:1282-91. PMID:18951446

Plummer M. Penalized loss functions for Bayesian model comparison. Biostatistics 2008;9:523-39. PMID:18209015

Plummer M. Comments on 'The BUGS project: Evolution, critique and future directions'. Stat Med 2009;28:3073-4. PMID:19827065

Plymoth A, Viviani S, Hainaut P. Control of hepatocellular carcinoma through hepatitis B vaccination in areas of high endemicity: perspectives for global liver cancer prevention. Cancer Lett 2009;286:15-21. PMID:19836128

Plymoth A, Chemin I, Boffetta P, Hainaut P. Editorial foreword special issue "hepatocellular carcinoma—a worldwide translational approach". Cancer Lett 2009:286:3-4. PMID:19356844

Polesel J, Talamini R, La Vecchia C, Levi F, Barzan L, Serraino D, et al. Tobacco smoking and the risk of upper aero-digestive tract cancers: A reanalysis of case-control studies using spline models. Int J Cancer 2008:122:2398-402. PMID:18224689

Polesel J, Clifford GM, Rickenbach M, Dal Maso L, Battegay M, Bouchardy C, et al.; Swiss HIV Cohort Study. Non-Hodgkin lymphoma incidence in the Swiss HIV Cohort Study before and after highly active antiretroviral therapy. AIDS 2008;22:301-6. PMID:18097233

Polesel J, Serraino D, Zucchetto A, Lucenteforte E, Dal Maso L, Levi F, et al. Cigarette smoking and endometrial cancer risk: the modifying effect of obesity. Eur J Cancer Prev 2009;18:476-81. PMID:19609212

Polesel J, Zucchetto A, Montella M, Dal Maso L, Crispo A, La Vecchia C, et al. The impact of obesity and diabetes mellitus on the risk of hepatocellular carcinoma. Ann Oncol 2009;20:353-7. PMID:18723550

Pouliquen D, Olivier C, Hervouet E, Pedelaborde F, Debien E, Le Cabellec MT, et al. Dietary prevention of malignant glioma aggressiveness, implications in oxidant stress and apoptosis. Int J Cancer 2008;123:288-95. PMID:18412241

Pujol FH, Navas MC, Hainaut P, Chemin I. Worldwide genetic diversity of HBV genotypes and risk of hepatocellular carcinoma. Cancer Lett 2009:286:80-8. PMID:19683385

Purdue MP, Hashibe M, Berthiller J, La Vecchia C, Dal Maso L, Herrero R, et al. Type of alcoholic beverage and risk of head and neck cancer—a pooled analysis within the INHANCE Consortium. Am J Epidemiol 2009;169:132-42. PMID:19064644

Ramadas K, Arrossi S, Thara S, Thomas G, Jissa V, Fayette JM, et al. Which socio-demographic factors are associated with participation in oral cancer screening in the developing world? Results from a population-based screening project in India. Cancer Detect Prev 2008;32:109-15. PMID:18632218

Randi G, Ferraroni M, Talamini R, Garavello W, Deandrea S, Decarli A, et al. Glycemic index, glycemic load and thyroid cancer risk. Ann Oncol 2008;19:380-3. PMID:17951595

Randi G, Malvezzi M, Levi F, Ferlay J, Negri E, Franceschi S, et al. Epidemiology of biliary tract cancers: an update. Ann Oncol 2009;20:146-59. PMID:18667395

Rema P, Suchetha S, Thara S, Fayette JM, Wesley R, Sankaranarayanan R. Effectiveness and safety of loop electrosurgical excision procedure in a low-resource setting. Int J Gynaecol Obstet 2008;103:105-10. PMID:18760779

Reschner A, Harlin H, Laven B, Eriksson F, Pisa P, Egevad L. Expression of immunomodulating genes in prostate cancer and benign prostatic tissue. Anal Quant Cytol Histol 2009;31:74-82. PMID:19402383

Rey JF, Tanaka S, Lambert R, Tajiri H. Evaluation of the clinical outcomes associated with EXERA II and LUCERA endoscopes. Dig Endosc 2009;21 Suppl 1:S113-20. PMID:19691724

Rey JF, Lambert R. Second look colonoscopy: indication and requirements. Dig Endosc 2009;21 Suppl 1;S47-9. PMID:19691734

Ribeiro RC, Steliarova-Foucher E, Magrath I, Lemerle J, Eden T, Forget C, et al. Baseline status of paediatric oncology care in ten low-income or mid-income countries receiving My Child Matters support: a descriptive study. Lancet Oncol 2008;9:721-9. PMID:18672210

Rinaldi S, Rohrmann S, Jenab M, Biessy C, Sieri S, Palli D, et al. Glycosylated hemoglobin and risk of colorectal cancer in men and women, the European prospective investigation into cancer and nutrition. Cancer Epidemiol Biomarkers Prev 2008;17:3108-15. PMID:18990751

Roddam AW, Allen NE, Appleby P, Key TJ, Ferrucci L, Carter HB, et al. Insulin-like growth factors, their binding proteins, and prostate cancer risk: analysis of individual patient data from 12 prospective studies. Ann Intern Med 2008;149:461-71, W83-8. PMID:18838726

Roe OD, Creaney J, Lundgren S, Larsson E, Sandeck H, Boffetta P, et al. Mesothelin-related predictive and prognostic factors in malignant mesothelioma: a nested case-control study. Lung Cancer 2008;61:235-43. PMID:18281122

Rohrmann S, Linseisen J, Key TJ, Jensen MK, Overvad K, Johnsen NF, et al. Alcohol consumption and the risk for prostate cancer in the European Prospective Investigation into Cancer and Nutrition. Cancer Epidemiol Biomarkers Prev 2008;17:1282-7. PMID:18483352

Rohrmann S, Linseisen J, Vrieling A, Boffetta P, Stolzenberg-Solomon RZ, Lowenfels AB, et al. Ethanol intake and the risk of pancreatic cancer in the European Prospective Investigation into Cancer and Nutrition (EPIC). Cancer Causes Control 2009;20:785-94. PMID:19145468

Rollison DE, Pawlita M, Giuliano AR, Iannacone MR, Sondak VK, Messina JL, et al. Measures of cutaneous human papillomavirus infection in normal tissues as biomarkers of HPV in corresponding nonmelanoma skin cancers. Int J Cancer 2008;123:2337-42. PMID:18729188

Romaguera D, Norat T, Mouw T, May AM, Bamia C, Slimani N, et al. Adherence to the Mediterranean diet is associated with lower abdominal adiposity in European men and women. J Nutr 2009;139:1728-37. PMID:19571036

Rosenblatt R, Jonmarker S, Lewensohn R, Egevad L, Sherif A, Kälkner KM, et al. Current status of prognostic immunohistochemical markers for urothelial bladder cancer. Tumour Biol 2008;29:311-22. PMID:18984977

Rossi M, Negri E, Bosetti C, Dal Maso L, Talamini R, Giacosa A, et al. Mediterranean diet in relation to body mass index and waist-to-hip ratio. Public Health Nutr 2008;11:214-7. PMID:17686205

Rossi M, Negri E, Lagiou P, Talamini R, Dal Maso L, Montella M, et al. Flavonoids and ovarian cancer risk: A case-control study in Italy. Int J Cancer 2008:123:895-8. PMID:18491402

Rossi M, McLaughlin JK, Lagiou P, Bosetti C, Talamini R, Lipworth L, et al. Vitamin D intake and breast cancer risk: a case-control study in Italy. Ann Oncol 2009;20:374-8. PMID:18711029

Rossi M, Lipworth L, Dal Maso L, Talamini R, Montella M, Polesel J, et al. Dietary glycemic load and hepatocellular carcinoma with or without chronic hepatitis infection. Ann Oncol 2009;20:1736-40. PMID:19549710

Rowlands MA, Gunnell D, Harris R, Vatten LJ, Holly JM, Martin RM. Circulating insulin-like growth factor peptides and prostate cancer risk: a systematic review and meta-analysis. Int J Cancer 2009;124:2416-29. PMID:19142965

Rubio I, Bolchi A, Moretto N, Canali E, Gissmann L, Tommasino M, et al. Potent anti-HPV immune responses induced by tandem repeats of the HPV16 L2 (20-38) peptide displayed on bacterial thioredoxin. Vaccine 2009;27:1949-56. PMID:19368776

Ruer JB, Pépin L, Gheit T, Vidal C, Kantelip B, Tommasino M, et al. Detection of alpha- and beta-human papillomavirus (HPV) in cutaneous melanoma: a matched and controlled study using specific multiplex PCR combined with DNA microarray primer extension. Exp Dermatol 2009;18:857-62. PMID:19469900

Russell FM, Balloch A, Tang ML, Carapetis JR, Licciardi P, Nelson J, et al. Immunogenicity following one, two, or three doses of the 7-valent pneumococcal conjugate vaccine. Vaccine 2009;27:5685-91. PMID:19616498

Saadatian-Elahi M, Slimani N, Chajès V, Jenab M, Goudable J, Biessy C, et al. Plasma phospholipid fatty acid profiles and their association with food intakes: results from a cross-sectional study within the European Prospective Investigation into Cancer and Nutrition. Am J Clin Nutr 2009;89:331-46. PMID:19056549

Sadetzki S, Chetrit A, Jarus-Hakak A, Cardis E, Deutch Y, Duvdevani S, et al. Cellular phone use and risk of benign and malignant parotid gland tumors—a nationwide case-control study. Am J Epidemiol 2008:167:457-67. PMID:18063591

Sadetzki S, Oberman B, Mandelzweig L, Chetrit A, Ben-Tal T, Jarus-Hakak A, et al. Smoking and risk of parotid gland tumors: a nationwide case-control study. Cancer 2008;112:1974-82. PMID:18361448

Samet JM, Avila-Tang E, Boffetta P, Hannan LM, Olivo-Marston S, Thun MJ, et al. Lung cancer in never smokers: clinical epidemiology and environmental risk factors. Clin Cancer Res 2009;15:5626-45. PMID:19755391

Sangrajrang S, Schmezer P, Burkholder I, Waas P, Boffetta P, Brennan P, et al. Polymorphisms in three base excision repair genes and breast cancer risk in Thai women. Breast Cancer Res Treat 2008;111:279-88. PMID:17922186

Sangrajrang S, Sato Y, Sakamoto H, Ohnami S, Laird NM, Khuhaprema T, et al. Genetic polymorphisms of estrogen metabolizing enzyme and breast cancer risk in Thai women. Int J Cancer 2009;125:837-43. PMID:19415745

Sankaranarayanan R, Thara S, Esmy PO, Basu P. Cervical cancer: screening and therapeutic perspectives. Med Princ Pract 2008;17:351-64. PMID:18685274

Sankaranarayanan R. Commentary: Cancer incidence among Asian Indians in India and abroad. Int J Epidemiol 2008;37:160-1. PMID:18180241

Sankaranarayanan R. HPV vaccination: the promise & problems. Indian J Med Res 2009;130:322-6. PMID:19901441

Sankaranarayanan R, Nene BM, Shastri SS, Jayant K, Muwonge R, Budukh AM, et al. HPV screening for cervical cancer in rural India. N Engl J Med 2009;360:1385-94. PMID:19339719

Sankaranarayanan R, Keshkar V, Kothari A, Kane S, Fayette JM, Shastri S. Effectiveness and safety of loop electrosurgical excision procedure for cervical neoplasia in rural India. Int J Gynaecol Obstet 2009;104:95-9. PMID:18962583

Sankaranarayanan R, Bhatla N, Gravitt PE, Basu P, Esmy PO, Ashrafunnessa KS, et al. Human papillomavirus infection and cervical cancer prevention in India, Bangladesh, Sri Lanka and Nepal. Vaccine 2008;26 Suppl 12;M43-52. PMID:18945413

Sapkota A, Hsu CC, Zaridze D, Shangina O, Szeszenia-Dabrowska N, Mates D, et al. Dietary risk factors for squamous cell carcinoma of the upper aerodigestive tract in central and eastern Europe. Cancer Causes Control 2008;19:1161-70. PMID:18512121

Sapkota A, Gajalakshmi V, Jetly DH, Roychowdhury S, Dikshit RP, Brennan P, et al. Indoor air pollution from solid fuels and risk of hypopharyngeal/laryngeal and lung cancers: a multicentric case-control study from India. Int J Epidemiol 2008;37:321-8. PMID:18234740

Sauvaget C, Ramadas K, Thara S, Thomas G, Sankaranarayanan R. Tobacco chewing in India. Int J Epidemiol 2008;37:1242-5. PMID:18535028

Sauvaget C, Ramadas K, Thomas G, Vinoda J, Thara S, Sankaranarayanan R. Body mass index, weight change and mortality risk in a prospective study in India. Int J Epidemiol 2008;37:990-1004. PMID:18388152

Sawa T, Mounawar M, Tatemichi M, Gilibert I, Katoh T, Ohshima H. Increased risk of gastric cancer in Japanese subjects is associated with microsatellite polymorphisms in the heme oxygenase-1 and the inducible nitric oxide synthase gene promoters. Cancer Lett 2008;269:78-84. PMID:18502573

Sawan C, Vaissiere T, Murr R, Herceg Z. Epigenetic drivers and genetic passengers on the road to cancer. Mutat Res Fund Mol Mechan Mutagen 2008;642:1-13. PMID:18471836

Schenk JM, Riboli E, Chatterjee N, Leitzmann MF, Ahn J, Albanes D, et al. Serum retinol and prostate cancer risk: a nested case-control study in the prostate, lung, colorectal, and ovarian cancer screening trial. Cancer Epidemiol Biomarkers Prev 2009:18:1227-31. PMID:19336558

Schiffman M, Clifford G, Buonaguro FM. Classification of weakly carcinogenic human papillomavirus types: addressing the limits of epidemiology at the borderline. Infect Agent Cancer 2009;4:8 10.1186/1750-9378-4-8. PMID:19486508

Sebastian S, Azzariti A, Accardi R, Conti D, Pilato B, LaCalamita R, et al. Validation of gefitinib effectiveness in a broad panel of head and neck squamous carcinoma cells. Int J Mol Med 2008;21:809-17. PMID:18506376

Secretan B, Straif K, Baan R, Grosse Y, El Ghissassi F, Bouvard V, et al.; WHO International Agency for Research on Cancer Monograph Working Group. A review of human carcinogens—Part E: tobacco, areca nut, alcohol, coal smoke, and salted fish. Lancet Oncol 2009;10:1033-4. PMID:19891056

Seidel A, Spickenheuer A, Straif K, Rihs HP, Marczynski B, Scherenberg M, et al. New biomarkers of occupational exposure to polycyclic aromatic hydrocarbons. J Toxicol Environ Health A 2008;71:734-45. PMID:18569571

Serraino D, Zucchetto A, Suligoi B, Bruzzone S, Camoni L, Boros S, et al. Survival after AIDS diagnosis in Italy, 1999–2006: a population-based study. J Acquir Immune Defic Syndr 2009;52:99-105. PMID:19448558

Severi G, Byrnes GB, Hopper JL. Five genetic variants associated with prostate cancer. N Engl J Med 2008;358:2739-40, author reply 2741. PMID:18572450

Severi G, Hayes VM, Tesoriero AA, Southey MC, Hoang HN, Padilla EJ, et al. The rs743572 common variant in the promoter of CYP17A1 is not associated with prostate cancer risk or circulating hormonal levels. BJU Int 2008;101:492-6. PMID:17986287

Sherris J, Wittet S, Kleine A, Sellors J, Luciani S, Sankaranarayanan R, et al. Evidence-based, alternative cervical cancer screening approaches in low-resource settings. Int Perspect Sex Reprod Health 2009;35:147-54. PMID:19805020

Shi H, Lambert JM, Hautefeuille A, Bykov VJ, Wiman KG, Hainaut P, et al. In vitro and in vivo cytotoxic effects of PRIMA-1 on hepatocellular carcinoma cells expressing mutant p53ser249. Carcinogenesis 2008:29:1428-34. PMID:18048389

Shi JF, Qiao YL, Smith JS, Dondog B, Bao YP, Dai M, et al. Epidemiology and prevention of human papillomavirus and cervical cancer in China and Mongolia. Vaccine 2008;26 Suppl 12;M53-9. PMID:18945414

Shin A, Cho ER, Kim J, Sung J, Park KW, Lim MK, et al. Factors associated with awareness of infection status among chronic hepatitis B and C carriers in Korea. Cancer Epidemiol Biomarkers Prev 2009;18:1894-8. PMID:19454614

Shin HR. Global activity of cancer registries and cancer control and cancer incidence statistics in Korea. [In Korean]. J Prev Med Pub Health 2008;41:84-91. PMID:18385548

Shukla V, Vaissiere T, Herceg Z. Histone acetylation and chromatin signature in stem cell identity and cancer. Mutat Res Fund Mol Mechan Mutagen 2008:637:1-15. PMID: 17850830

Sieri S, Krogh V, Ferrari P, Berrino F, Pala V, Thiébaut AC, et al. Dietary fat and breast cancer risk in the European Prospective Investigation into Cancer and Nutrition. Am J Clin Nutr 2008;88:1304-12. PMID:18996867

Sieri S, Krogh V, Saieva C, Grobbee DE, Bergmann M, Rohrmann S, et al. Alcohol consumption patterns, diet and body weight in 10 European countries. Eur J Clin Nutr 2009;63 Suppl 4;S81-100. PMID:19888282

Sim MR, Boffetta P. Occupational cancer: an emerging problem in newly industrializing countries. Asia Pac J Public Health 2009;21:241-3. PMID:19546126

Skeie G, Braaten T, Hjartåker A, Lentjes M, Amiano P, Jakszyn P, et al. Use of dietary supplements in the European Prospective Investigation into Cancer and Nutrition calibration study. Eur J Clin Nutr 2009;63 Suppl 4;S226-38. PMID:19888276

Slimani N, Deharveng G, Southgate DAT, Biessy C, Chajès V, van Bakel MME, et al. Contribution of highly industrially processed foods to the nutrient intakes and patterns of middle-aged populations in the European Prospective Investigation into Cancer and Nutrition study. Eur J Clin Nutr 2009;63 Suppl 4:S206-25. PMID:19888275

Sloan CD, Duell EJ, Shi X, Irwin R, Andrew AS, Williams SM, et al. Ecogeographic genetic epidemiology. Genet Epidemiol 2009;33:281-9. PMID:19025788

Sloan CD, Andrew AD, Duell EJ, Williams SM, Karagas MR, Moore JH. Genetic population structure analysis in New Hampshire reveals Eastern European ancestry. PLoS One 2009;4: e6928. PMID:19738909

Smith JS, Kumlin U, Nyberg F, Fortes C, Zaridze D, Ahrens W, et al. Lack of association between serum antibodies of Chlamydia pneumoniae infection and the risk of lung cancer. Int J Cancer 2008;123:2469-71. PMID:18720403

Sortino-Rachou AM, Cancela MdeC, Voti L, Curado MP. Primary oral melanoma: population-based incidence. Oral Oncol 2009;45:254-8. PMID:18675580

Sovio U, Bennett AJ, Millwood IY, Molitor J, O'Reilly PF, Timpson NJ, et al. Genetic determinants of height growth assessed longitudinally from infancy to adulthood in the northern Finland birth cohort 1966. PLoS Genet 2009:5:e1000409. PMID:19266077

Spencer EA, Key TJ, Appleby PN, van Gils CH, Olsen A, Tjønneland A, et al. Prospective study of the association between grapefruit intake and risk of breast cancer in the European Prospective Investigation into Cancer and Nutrition (EPIC). Cancer Causes Control 2009;20:803-9. PMID:19224379

Spurdle AB, Lakhani SR, Healey S, Parry S, Da Silva LM, Brinkworth R, et al.; kConFab Investigators. Clinical classification of BRCA1 and BRCA2 DNA sequence variants: the value of cytokeratin profiles and evolutionary analysis—a report from the kConFab Investigators. J Clin Oncol 2008;26:1657-63. PMID:18375895

Spurdle AB, Couch FJ, Hogervorst FB, Radice P, Sinilnikova OM; IARC Unclassified Genetic Variants Working Group. Prediction and assessment of splicing alterations: implications for clinical testing. Hum Mutat 2008;29:1304-13. PMID:18951448

Steffen A, Schulze MB, Pischon T, Dietrich T, Molina E, Chirlaque MD, et al. Anthropometry and esophageal cancer risk in the European prospective investigation into cancer and nutrition. Cancer

Epidemiol Biomarkers Prev 2009;18:2079-89. PMID:19567501

Stocks T, Lukanova A, Johansson M, Rinaldi S, Palmqvist R, Hallmans G, et al. Components of the metabolic syndrome and colorectal cancer risk; a prospective study. Int J Obes (Lond) 2008;32:304-14. PMID:17878894

Straif K. The burden of occupational cancer. Occup Environ Med 2008;65:787-8. PMID:19017708

Straif K, Benbrahim-Tallaa L, Baan R, Grosse Y, Secretan B, El Ghissassi F, et al.; WHO International Agency for Research on Cancer Monograph Working Group. A review of human carcinogens—part C: metals, arsenic, dusts, and fibres. Lancet Oncol 2009;10:453-4. PMID:19418618

Subramanian S, Sankaranarayanan R, Bapat B, Somanathan T, Thomas G, Mathew B, et al. Costeffectiveness of oral cancer screening: results from a cluster randomized controlled trial in India. Bull World Health Organ 2009;87:198-206. PMID: 19377716

Sun X, Huang J, Homma T, Kita D, Klocker H, Schafer G, et al. Genetic alterations in the PI3K pathway in prostate cancer. Anticancer Res 2009;29:1739-43. PMID:19443396

Suzuki R, Allen NE, Key TJ, Appleby PN, Tjønneland A, Johnsen NF, et al. A prospective analysis of the association between dietary fiber intake and prostate cancer risk in EPIC. Int J Cancer 2009;124:245-9. PMID:18814263

Suzuki R, Allen NE, Appleby PN, Key TJ, Dossus L, Tjønneland A, et al. Lifestyle factors and serum androgens among 636 middle aged men from seven countries in the European Prospective Investigation into Cancer and Nutrition (EPIC). Cancer Causes Control 2009;20:811-21. PMID:19306067

Swaminathan R, Selvakumaran R, Vinodha J, Ferlay J, Sauvaget C, Esmy PO, et al. Education and cancer incidence in a rural population in south India. Cancer Epidemiol 2009;33:89-93. PMID:19679053

Szymańska K, Chen JG, Cui Y, Gong YY, Turner PC, Villar S, et al. TP53 R249S mutations, exposure to aflatoxin, and occurrence of hepatocellular carcinoma in a cohort of chronic hepatitis B virus carriers from Qidong, China. Cancer Epidemiol Biomarkers Prev 2009;18:1638-43. PMID:19366907

't Mannetje A, Dryson E, Walls C, McLean D, McKenzie F, Maule M, et al. High risk occupations for non-Hodgkin's lymphoma in New Zealand: case-control study. Occup Environ Med 2008;65:354-63. PMID:18032530

Talamini R, Polesel J, Spina M, Chimienti E, Serraino D, Zucchetto A, et al. The impact of tobacco smoking and alcohol drinking on survival of patients with non-Hodgkin lymphoma. Int J Cancer 2008;122:1624-9. PMID:18059029

Tanaka T, Duflot-Dancer A, Tiraby M, Piccoli C, Tiraby G, Yamasaki H, et al. Bystander effect from cytosine deaminase and uracil phosphoribosyl transferase genes in vitro: a partial contribution of gap junctions. Cancer Lett 2009;282:43-7. PMID:19342154

Tavani A, Bravi F, Dal Maso L, Zucchetto A, Bosetti C, Pelucchi C, et al. Physical activity and risk of endometrial cancer: an Italian case-control study. Eur J Cancer Prev 2009;18:303-6. PMID:19542982

Tavtigian SV, Greenblatt MS, Lesueur F, Byrnes GB; IARC Unclassified Genetic Variants Working Group. In silico analysis of missense substitutions using sequence-alignment based methods. Hum Mutat 2008;29:1327-36. PMID:18951440

Tavtigian SV, Byrnes GB, Goldgar DE, Thomas A, IARC Unclassified Genetic Variants Working Group. Classification of rare missense substitutions, using risk surfaces, with genetic- and molecular-epidemiology applications. Hum Mutat 2008;29:1342-54. PMID:18951461

Tavtigian SV, Greenblatt MS, Goldgar DE, Boffetta P; IARC Unclassified Genetic Variants Working Group. Assessing pathogenicity: overview of results from the IARC Unclassified Genetic Variants Working Group. Hum Mutat 2008;29:1261-4. PMID:18951436

Tavtigian SV, Oefner PJ, Babikyan D, Hartmann A, Healey S, Le Calvez-Kelm F, et al.; Australian Cancer Study; Breast Cancer Family Registries (BCFR); Kathleen Cuningham Foundation Consortium for Research into Familial Aspects of Breast Cancer (kConFab). Rare, evolutionarily unlikely missense substitutions in ATM confer increased risk of breast cancer. Am J Hum Genet 2009;85:427-46. PMID:19781682

Textor S, Dürst M, Jansen L, Accardi R, Tommasino M, Trunk MJ, et al. Activating NK cell receptor ligands are differentially expressed during progression to cervical cancer. Int J Cancer 2008;123:2343-53. PMID:18712710

Thierry-Chef I, Simon SL, Land CE, Miller DL.
Radiation dose to the brain and subsequent risk
of developing brain tumors in pediatric patients
undergoing interventional neuroradiology
procedures. Radiat Res 2008;170:553-65.
PMID:18959462

Thun MJ, Hannan LM, Adams-Campbell LL, Boffetta P, Buring JE, Feskanich D, et al. Lung cancer occurrence in never-smokers: an analysis of 13 cohorts and 22 cancer registry studies. PLoS Med 2008;5:e185 10.1371/journal.pmed.0050185. PMID:18788891

Tischkowitz M, Hamel N, Carvalho MA, Birrane G, Soni A, van Beers EH, et al.; kConFab. Pathogenicity of the BRCA1 missense variant M1775K is determined by the disruption of the BRCT phosphopeptide-binding pocket: a multi-modal approach. Eur J Hum Genet 2008;16:820-32. PMID:18285836

Tischkowitz MD, Yilmaz A, Chen LQ, Karyadi DM, Novak D, Kirchhoff T, et al. Identification and characterization of novel SNPs in CHEK2 in Ashkenazi Jewish men with prostate cancer. Cancer Lett 2008;270:173-80. PMID:18571837

Tramacere I, Gallus S, Zuccaro P, Colombo P, Rossi S, Boffetta P, et al. Socio-demographic variation in smoking habits: Italy, 2008. Prev Med 2009;48:213-7. PMID:19159645

Travier N, Agudo A, May AM, Gonzalez C, Luan J, Besson H, et al. Smoking and body fatness measurements: a cross-sectional analysis in the EPIC-PANACEA study. Prev Med 2009;49:365-73. PMID:19716380

Travis RC, Crowe FL, Allen NE, Appleby PN, Roddam AW, Tjønneland A, et al. Serum vitamin D and risk of prostate cancer in a case-control analysis nested within the European Prospective Investigation into Cancer and Nutrition (EPIC). Am J Epidemiol 2009;169:1223-32. PMID:19359375

Trinchet JC, Alperovitch A, Bedossa P, Degos F, Hainaut P, Beers BV. [Epidemiology, prevention, screeninganddiagnosisofhepatocellularcarcinoma]. Bull Cancer 2009;96:35-43. PMID:19211358

Udler MS, Meyer KB, Pooley KA, Karlins E, Struewing JP, Zhang J, et al.; SEARCH Collaborators. FGFR2 variants and breast cancer risk: fine-scale mapping using African American studies and analysis of chromatin conformation. Hum Mol Genet 2009;18:1692-703. PMID:19223389

Vaccarella S, Herrero R, Snijders PJ, Dai M, Thomas JO, Hieu NT, et al.; IARC HPV Prevalence Surveys (IHPS) Study Group. Smoking and human papillomavirus infection: pooled analysis of the International Agency for Research on Cancer HPV Prevalence Surveys. Int J Epidemiol 2008;37:536-46. PMID:18316350

Vaissiere T, Sawan C, Herceg Z. Epigenetic interplay between histone modifications and DNA methylation in gene silencing. Mutat Res Rev Mutat Res 2008;659:40-8. PMID: 18407786

Vaissière T, Hung RJ, Zaridze D, Moukeria A, Cuenin C, Fasolo V, et al. Quantitative analysis of DNA methylation profiles in lung cancer identifies aberrant DNA methylation of specific genes and its association with gender and cancer risk factors. Cancer Res 2009;69:243-52. PMID:19118009

Vaissière T, Cuenin C, Paliwal A, Vineis P, Hoek G, Krzyzanowski M, et al. Quantitative analysis of DNA methylation after whole bisulfitome amplification of a minute amount of DNA from body fluids. Epigenetics 2009;4:221-30. PMID:19458486

Vajdic CM, Falster MO, de Sanjose S, Martínez-Maza O, Becker N, Bracci PM, et al. Atopic disease and risk of non-Hodgkin lymphoma: an InterLymph pooled analysis. Cancer Res 2009;69:6482-9. PMID:19654312

Valsecchi MG, Steliarova-Foucher E. Cancer registration in developing countries: luxury or necessity? Lancet Oncol 2008;9:159-67. PMID:18237850

van Bakel MM, Slimani N, Feskens EJ, Du H, Beulens JW, van der Schouw YT, et al. Methodological challenges in the application of the glycemic index in epidemiological studies using data from the European Prospective Investigation into Cancer and Nutrition. [+ supplementary material.]. J Nutr 2009;139:568-75. PMID:19158224

van Bakel MM, Kaaks R, Feskens EJM, Rohrmann S, Welch AA, Pala V, et al. Dietary glycaemic index and glycaemic load in the European Prospective Investigation into Cancer and Nutrition. Eur J Clin Nutr 2009;63 Suppl 4;S188-205. PMID:19888274

van Duijnhoven FJ, Bueno-De-Mesquita HB, Ferrari P, Jenab M, Boshuizen HC, Ros MM, et al. Fruit, vegetables, and colorectal cancer risk: the European Prospective Investigation into Cancer and Nutrition. Am J Clin Nutr 2009;89:1441-52. PMID:19339391

Van Le H, Schoenbach VJ, Herrero R, Anh THP, Hieu TN, Thuy TN, et al. Herpes Simplex Virus Type-2 Seropositivity Among Ever Married Women in South and North Vietnam: A Population-Based Study. Sex Transm Infect 2009;36:616-20.

Vaninetti NM, Geldenhuys L, Porter GA, Risch H, Hainaut P, Guernsey DL, et al. Inducible nitric oxide synthase, nitrotyrosine and p53 mutations in the molecular pathogenesis of Barrett's esophagus and esophageal adenocarcinoma. Mol Carcinog 2008;47:275-85. PMID:17849424

Vereecken C, Huybrechts I, Maes L, De Henauw S. Food consumption among preschoolers. Does the school make a difference? Appetite 2008;51:723-6. PMID:18514366

Vereecken C, Huybrechts I, van Houte H, Martens V, Wittebroodt I, Maes L. Results from a dietary intervention study in preschools "Beastly Healthy at School". Int J Public Health 2009;54:142-9. PMID:19296055

Verheus M, McKay JD, Kaaks R, Canzian F, Biessy C, Johansson M, et al. Common genetic variation in the IGF-1 gene, serum IGF-I levels and breast density. Breast Cancer Res Treat 2008;112:109-22. PMID:18064566

Vesper HW, Slimani N, Hallmans G, Tjønneland A, Agudo A, Benetou V, et al. Cross-sectional study on acrylamide hemoglobin adducts in subpopulations from the European Prospective Investigation into Cancer and Nutrition (EPIC) Study. J Agric Food Chem 2008;56:6046-53. PMID:18624432

Viel JF, Cardis E, Moissonnier M, de Seze R, Hours M. Radiofrequency exposure in the French general population: band, time, location and activity variability. Environ Int 2009;35:1150-4. PMID:19656570

Viel JF, Clerc S, Barrera C, Rymzhanova R, Moissonnier M, Hours M, et al. Residential exposure to radiofrequency fields from mobile phone base stations, and broadcast transmitters: a population-based survey with personal meter. Occup Environ Med 2009:66:550-6. PMID:19336431

Vineis P, Brennan P, Canzian F, Ioannidis JP, Matullo G, Ritchie M, et al. Expectations and challenges stemming from genome-wide association studies. Mutagenesis 2008;23:439-44. PMID:18765424

Viviani S, Carrieri P, Bah E, Hall AJ, Kirk GD, Mendy M, et al.; Gambia Hepatitis Intervention Study. 20 years into the Gambia Hepatitis Intervention Study: assessment of initial hypotheses and prospects for evaluation of protective effectiveness against liver cancer. Cancer Epidemiol Biomarkers Prev 2008;17:3216-23. PMID:18990765

Volpato CB, Martínez-Alfaro M, Corvi R, Gabus C, Sauvaigo S, Ferrari P, et al. Enhanced sensitivity of the RET proto-oncogene to ionizing radiation in vitro. Cancer Res 2008;68:8986-92. PMID:18974143

Vrieling A, Verhage BA, van Duijnhoven FJ, Jenab M, Overvad K, Tjønneland A, et al. Fruit and vegetable consumption and pancreatic cancer risk in the European Prospective Investigation into Cancer and Nutrition. Int J Cancer 2009;124:1926-34. PMID:19107929

Vrijheid M, Cardis E, Ashmore P, Auvinen A, Gilbert E, Habib RR, et al.; 15-Country Study Group. Ionizing radiation and risk of chronic lymphocytic leukemia in the 15-country study of nuclear industry workers. Radiat Res 2008;170:661-5. PMID:18959468

Vrijheid M, Armstrong BK, Bédard D, Brown J, Deltour I, Iavarone I, et al. Recall bias in the assessment of exposure to mobile phones. J Expo Sci Environ Epidemiol 2009;19:369-81. PMID:18493271

Vrijheid M, Mann S, Vecchia P, Wiart J, Taki M, Ardoino L, et al. Determinants of mobile phone output power in a multinational study: implications for exposure assessment. Occup Environ Med 2009;66:664-71. PMID:19465409

Vrijheid M, Richardson L, Armstrong BK, Auvinen A, Berg G, Carroll M, et al. Quantifying the impact of selection bias caused by nonparticipation in a case-control study of mobile phone use. Ann Epidemiol 2009;19:33-41. PMID:19064187

Wang R, Zhang Y, Lan Q, Holford TR, Leaderer B, Zahm SH, et al. Occupational exposure to solvents and risk of non-Hodgkin lymphoma in Connecticut women. Am J Epidemiol 2009;169:176-85. PMID:19056833

Watanabe T, Vital A, Nobusawa S, Kleihues P, Ohgaki H. Selective acquisition of IDH1 R132C mutations in astrocytomas associated with Li-Fraumeni syndrome. Acta Neuropathol 2009;117:653-6. PMID:19340432

Watanabe T, Nobusawa S, Kleihues P, Ohgaki H. IDH1 mutations are early events in the development of astrocytomas and oligodendrogliomas. Am J Pathol 2009;174:1149-53. PMID:19246647

Watanabe T, Nobusawa S, Lu S, Huang J, Mittelbronn M, Ohgaki H. Mutational inactivation of the nijmegen breakage syndrome gene (NBS1) in glioblastomas is associated with multiple TP53 mutations. J Neuropathol Exp Neurol 2009;68:210-5. PMID:19151620

Weikert C, Dietrich T, Boeing H, Bergmann MM, Boutron-Ruault MC, Clavel-Chapelon F, et al. Lifetime and baseline alcohol intake and risk of cancer of the upper aero-digestive tract in the European Prospective Investigation into Cancer and Nutrition (EPIC) study. Int J Cancer 2009;125:406-12. PMID:19378340

Weikert S, Boeing H, Pischon T, Weikert C, Olsen A, Tjonneland A, et al. Blood pressure and risk of renal cell carcinoma in the European prospective investigation into cancer and nutrition. Am J Epidemiol 2008;167:438-46. PMID:18048375

Weiss JM, Huang WY, Rinaldi S, Fears TR, Chatterjee N, Hsing AW, et al. Endogenous sex hormones and the risk of prostate cancer: a prospective study. Int J Cancer 2008;122:2345-50. PMID:18172860

Welch AA, Fransen H, Jenab M, Boutron-Ruault MC, Tumino R, Agnoli C, et al. Variation in intakes of calcium, phosphorus, magnesium, iron and potassium in 10 countries in the European Prospective Investigation into Cancer and Nutrition study. Eur J Clin Nutr 2009;63 Suppl 4;S101-21. PMID:19888269

Wheeler CM, Franceschi S. EUROGIN 2007 roadmap-conclusion. Vaccine 2008;26 Suppl 1:A28-31. PMID:18642469

Wild CP, Montesano R. A model of interaction: aflatoxins and hepatitis viruses in liver cancer aetiology and prevention. Cancer Lett 2009;286:22-8. PMID:19345001

Willett EV, Morton LM, Hartge P, Becker N, Bernstein L, Boffetta P, et al.; Interlymph Consortium. Non-Hodgkin lymphoma and obesity: a pooled analysis from the InterLymph Consortium. Int J Cancer 2008;122:2062-70. PMID:18167059

Won YJ, Sung J, Jung KW, Kong HJ, Park S, Shin HR, et al. Nationwide cancer incidence in Korea, 2003–2005. Cancer Res Treat 2009;41:122-31. PMID:19809561

Wong EM, Tesoriero AA, Pupo GM, McCredie MR, Giles GG, Hopper JL, et al.; kConFab; ABCFS. Is MSH2 a breast cancer susceptibility gene? Fam Cancer 2008;7:151-5. PMID:17922223

Woodruff TJ, Zeise L, Axelrad DA, Guyton KZ, Janssen S, Miller M, et al. Meeting report: moving upstream-evaluating adverse upstream end points for improved risk assessment and decision-making.

Environ Health Perspect 2008;116:1568-75. PMID:19057713

Yang JJ, Ko KP, Cho LY, Shin A, Gwack J, Chang SH, et al. The role of TNF genetic variants and the interaction with cigarette smoking for gastric cancer risk: a nested case-control study. BMC Cancer 2009;9:238. PMID:19615068

Yokoo H, Tanaka Y, Nobusawa S, Nakazato Y, Ohgaki H. Immunohistochemical and ultrastructural characterization of brain tumors in S100beta-v-erbB transgenic rats. Neuropathology 2008;28:591-8. PMID:18498286

Yokoo H, Tanaka Y, Nobusawa S, Nakazato Y, Ohgaki H. Analysis of S100beta-v-erbB transgenic rats prone to brain tumors. [In Japanese] Brain Nerve 2009;61:765-72. PMID:19618853

Yuille M, van Ommen GJ, Bréchot C, Cambon-Thomsen A, Dagher G, Landegren U, et al. Biobanking for Europe. Brief Bioinform 2008;9:14-24. PMID:17959611

Zache N, Lambert JM, Wiman KG, Bykov VJ. PRIMA-1MET inhibits growth of mouse tumors carrying mutant p53. Cell Oncol 2008;30:411-8. PMID:18791272

Zalcman G, Bergot E, Hainaut P. Breast-cancer stromal cells with TP53 mutations. N Engl J Med 2008;358:1635-6, author reply 1636. PMID:18411429

Zaridze D, Brennan P, Boreham J, Boroda A, Karpov R, Lazarev A, et al. Alcohol and cause-specific mortality in Russia: a retrospective case-control study of 48,557 adult deaths. Lancet 2009;373:2201-14. PMID:19560602

Zaridze D, Maximovitch D, Lazarev A, Igitov V, Boroda A, Boreham J, et al. Alcohol poisoning is a main determinant of recent mortality trends in Russia: evidence from a detailed analysis of mortality statistics and autopsies. Int J Epidemiol 2009;38:143-53. PMID:18775875

Zawlik I, Vaccarella S, Kita D, Mittelbronn M, Franceschi S, Ohgaki H. Promoter methylation and polymorphisms of the MGMT gene in glioblastomas: a population-based study. Neuroepidemiology 2009;32:21-9. PMID:18997474

Zehbe I, Richard C, DeCarlo CA, Shai A, Lambert PF, Lichtig H, et al. Human papillomavirus 16 E6 variants differ in their dysregulation of human keratinocyte differentiation and apoptosis. Virology 2009;383:69-77. PMID:18986660

Zendehdel K, Nyrén O, Luo J, Dickman PW, Boffetta P, Englund A, et al. Risk of gastroesophageal cancer among smokers and users of Scandinavian moist snuff. Int J Cancer 2008;122:1095-9. PMID:17973262

Zhang Y, de Sanjose S, Bracci PM, Morton LM, Wang R, Brennan P, et al. Personal use of hair dye and the risk of certain subtypes of non-Hodgkin lymphoma. Am J Epidemiol 2008;167:1321-31. PMID:18408225

Zhang Y, Guo GL, Han X, Zhu C, Kilfoy BA, Zhu Y, et al. Do Polybrominated Diphenyl Ethers (PBDEs) Increase the Risk of Thyroid Cancer? Biosci Hypotheses 2008;1:195-9. PMID:19122824

Zucchetto A, Talamini R, Dal Maso L, Negri E, Polesel J, Ramazzotti V, et al. Reproductive, menstrual, and other hormone-related factors and risk of renal cell cancer. Int J Cancer 2008;123:2213-6. PMID:18711701

Zucchetto A, Serraino D, Polesel J, Negri E, De Paoli A, Dal Maso L, et al. Hormone-related factors and gynecological conditions in relation to endometrial cancer risk. Eur J Cancer Prev 2009;18:316-21. PMID:19554665